
# ZeEUS eBus Report #2

An updated overview of electric buses in Europe



# ZeEUS eBus Report #2

An updated overview of electric buses in Europe



### FOREWORD TO ZEEUS REPORT 2017

Profound changes in how we enjoy mobility are under way. Traditional approaches are being transformed through shared mobility services and easier shifts between transport modes. Technology and societal needs continue to drive change. Digitalisation, automation and alternative energy sources are challenging traditional features and creating new opportunities linked with resource efficiency and the collaborative and circular economy. However, such changes can also be disruptive. While they create new jobs, they can also make others obsolete. They call for new skills, good working conditions and need anticipation, adaptation and investment.

Transport needs to develop along a more sustainable path. With the COP21 Paris Climate agreement, efforts to reduce greenhouse gas emissions are becoming even more urgent. An energy-efficient, decarbonised transport sector is needed. An ambitious climate policy is integral part of Energy Union with a target of at least 27 percent share of renewable energy consumed in the EU in 2030.

Decarbonisation requires the development of technologies. The Commission is pushing forward the electrification of all modes of transport – road, rail, air and sea – using clean, renewable energy sources. Electrification of transport is one of the key technologies that will support progress towards improved energy efficiency, greater use of renewable energy and lower CO<sub>2</sub> emissions targets.

Recent events regarding diesel technology clearly show the limits of current technologies to achieve our goals and show the need for a clear technological shift.

Research should accompany this technological shift, making the technologies available for all, at a reasonable price (mass-market deployment), and helping the transition towards transport electrification. In this respect, ZeEUS is an excellent project which leads the way for the electrification of urban buses and which serves as a lighthouse to guide the transition towards low and zero emission urban mobility.

Innovation is crucial to support growth and jobs in the EU and to ensure the competitiveness of our industry. This revolution is not only about new technologies, but also about new business models and services offered to citizens.

Keeping the status quo is not an option. We need to move steadily towards an intelligent, energy-efficient, decarbonised, multi-modal, inclusive, affordable and safe transport system.

On 13 July 2017, the Commission launched the European Clean Bus Deployment Initiative. Further actions are underway to accompany the political commitments from public authorities, operators and manufacturers. Concrete support measures will be put in place to enable procurement of vehicles. Additional commitment from public authorities will be ensured through a number of events in the coming months. Together with the European Investment Bank, a Cleaner Transport Finance Facility has been established to enable more innovative financing.

At the beginning of an era of connected and automated vehicles, shared mobility, zero emissions, and easy shifts between transport modes, it is high time to prepare the future of mobility in Europe. Europe must move from the fragmented transport networks that exist today towards an integrated, modern and sustainable mobility system, which is connected to the energy and digital networks. Citizens and businesses must be offered safe, smart and seamless mobility solutions across Europe, and European infrastructure must be among the most advanced of the major global economies.

The Commission has put forward an agenda for the future of mobility in the EU, for jobs, growth and a socially fair transition. The comprehensive package of regulatory and support measures can make clean, competitive and connected mobility for all a reality and allow Europe to be a global leader in shaping the future of mobility.

To be effective in delivering on electromobility, all parties need to engage. We need long-term commitment by Member States and companies: partnerships, exchanges of best practice, research and innovation efforts. Industry must continue to innovate and make forward-looking business choices.

ZeEUS is a shining example of stakeholder commitment to deliver on electromobility and the efforts deployed by the project partners over the last years lay the foundations of future developments in the use of e-buses in the urban context.

Claire Depré

Head of Unit, "Sustainable and Intelligent Transport"
Directorate-General for Mobility and Transport
European Commission



#### SHAPING THE NEW MOBILITY THROUGH INTEGRATED CLEANER BUS SYSTEMS

With COP23 upcoming, discussions on how we shape our cities and towns remain as vivid as ever. Buses represent a significant part of any public transport system and are often the only public transport mode in many cities. Although the transport sector contributes almost a quarter of Europe's greenhouse gas emissions, bus fleets contribute to city pollution only in very small part, responsible for 8% of transport emissions. However, the fact remains that almost 50% of buses across the EU are still of Euro III standard or older; this leaves much room for improvement.

In this context, UITP has signed the Clean Bus Declaration in order to promote the large-scale deployment of clean, alternatively fuelled buses in Europe. This places fleet renewal at the top of the political agenda.

A cleaner bus system offers a sustainable solution that public transport operators are committed to deliver. Therefore cities should put in place clear policies that promote the shift towards a more sustainable and integrated mobility, easing and encouraging the deployment of Public Transport dedicated infrastructure. This should favour the combination of mass transport with soft modes like cycling and walking as well as with shared modes such as bike sharing or car sharing. The objective should be to create a multiplier effect on quality of life and the liveability of cities.

Specific reduction targets for air pollution and noise levels combined with financial supporting schemes at regional, national and/or EU level have proven highly effective in supporting modal shift as well as clean bus deployment and fleet renewal.

As the ZeEUS project coordinator, UITP leads the way in supporting zero-emission transportation as a sustainable and efficient form of public mobility in our regions and cities.

The ZeEUS project and UITP provide the knowledge and materials to assist public transport stakeholders in choosing the right solution for their operational scenario and implementing a suitable strategy to reduce urban transport emissions.

The ZeEUS eBus Report #2 aims to provide an updated overview of the European market for electric buses. With 90 cities already included in the publication and over 20 million km driven in electric mode, there is a clear, growing trend towards electrification of buses. With more than 100 new cities committed to deploying electric buses in their fleets in the coming months\*, we are seeing a genuine breakthrough towards cleaner and quieter cities.

We would like to express our deepest gratitude to all public transport operators, authorities, manufacturers and suppliers for their invaluable contribution to this unique report. Above all, we thank them for taking up the e-bus challenge and being true pioneers in the transition to zero-carbon transport systems for our cities and regions.

Umberto Guida

Director of Research & Innovation

UITP

<sup>\*</sup> see map at the end of the report

#### CHAPTER 2: CITIES

19

Austric		
	Graz	20
	Klagenfurt	21
Belgiu		
	Bruges	22
	Namur	23
Bulgar	ia	
	Sofia	24
Czech	Republic	
	Hranice	25
	Krnov	26
	Plzen	27
	Prague	28
	Trinec	29
Denmo		2 9
Denni		30
Finland	Copenhagen	30
Finiano		31
	Espoo	
	Helsinki	32
	Tampere	33
_	Turku	34
France		
	Gaillac	35
	Grenoble	36
	Marseille	38
	Nice Airport	39
	Paris	40
	Strasbourg	41
	Versailles	42
Germo	3	
	Aalen	43
	Bad Langensalza	44
	Berlin	45
	Bonn	46
	Braunschweig	47
	Bremen	48
	Cologne	49
	Dresden	50
	Eberswalde	51
	Hamburg	52
	Hanover	53
	Leipzig	54
	Lübeck	55
	Mannheim	56
	Münster	57
	Oberhausen	58
	Stuttgart Airport	59
Llunga		39
<u>Hunga</u>		60
	Budapest	
	Szeged	61
Israel	T   A :	
	Tel Aviv	62
Italy		
	Cagliari	63
	Milan	64
	Turin	65

Netherl	ands	
	Assen	66
	Rotterdam	67
	Schiemonnikoog	68
	Schiphol	69
	's-Hertogenbosch	70
	Utrecht	71
	Zuid-Oost-Brabant	72
Norway		, _
	Stavanger	73
Poland		
	Gdynia	74
	Inowroclaw	75
	Jaworzno	76
	Krakow	77
	Lodz	78
	Lublin	79
	Rzeszow	81
	Warsaw	82
Portugo	ıl.	
	Lisbon	83
Romani		8.4
Serbia	Bucharest	84
<u>Serbia</u>	Belgrade	85
Slovakio	-	00
	Košice	86
Spain		
	Azuqueca de Henares	87
	Barcelona	88
	Bilbao	91
	Donostia-San Sebastián	92
	Madrid	93
	Valladolid	94
Sweder	1	
	Ale Municipality	95
	Ängelholm	96
	Eskilstuna	97
	Gothenburg	98
	Orust	99
	Södertälje	100
	Stockholm	101
	Umeå	102
	Värnamo	103
	Västerås	104
Switzer	land	
	Geneva	105
	Interlaken	106
	Lucerne	107
United	Kingdom	
	Inverness	108
	Liverpool	109
	London	110
	Manchester	112
	Nottingham	113
	York	115

CHAPTER 3: MANUFACTURERS	117
ALEXANDER DENNIS LIMITED ALSTOM BLUEBUS BOZANKAYA A.S. BYD AUTO INDUSTRY COMPANY LIMITED CAETANOBUS - FABRICO DE AUTOCARROS E CARROÇARIAS, S. A. CHARIOT MOTORS DANCERBUS EBUSCO B.V. ELECTRON CORPORATION EVOPRO BUS KFT. CARROSSERIE HESS AG HEULIEZ BUS HUNAN CRRC TIMES ELECTRIC VEHICLE CO., LTD HYBRICON BUS SYSTEM AB IRIZAR S. COOP LINKKER OY OPTARE OTOKAR OTOMOTIV VE SAVUNMA SANAYI A. S. RAMPINI CARLO SPA SAFRA ŠKODA ELECTRIC A.S. SOLARIS SOR LIBCHAVY, SPOL. S R.O. TEMSA GLOBAL SANAYI VE TICARET A.S. URSUS BUS S.A. VAN HOOL VDL BUS & COACH VECTIA MOBILITY S.L. VOLVO BUS CORPORATION YUTONG	118 119 120 121 122 124 125 126 127 128 129 130 131 132 133 135 137 138 140 141 142 143 144 146 147 149 151 153 155 156 158
CHAPTER 4: ELECTRIC SYSTEM SUPPLIERS	161
ABB BOMBARDIER PRIMOVE GMBH EKOENERGETYKA HELIOX JEMA ENERGY POWERDALE SCHUNK CARBON TECHNOLOGY SIEMENS	162 163 164 166 168 169 170
ZeEUS AT A GLANCE	173

ACKNOWLEDGMENTS

# CHAPTER 1: INTRODUCTION

# What is an electric bus?

While electric buses (or 'e-buses') come in different types, the name always refers to a motor road vehicle that is mostly emission free at the point of operation. Because they are battery-driven and have a lower environmental impact than an internal combustion engine bus, they are usually viewed as 'clean' and 'green', particularly when charged with electricity derived from renewable energy sources.<sup>1</sup>

In line with the ZeEUS project scope, the current report focuses on the following categories of e-buses. However, we acknowledge that other categories are in operation with different propulsion schemes (hybrids, or fuel cells) and/or capacity (mini and midi buses).

#### (1) The ZeEUS project focuses on:

- a. Plug-in hybrid buses (PHEVs) are hybrid electric vehicles that use rechargeable batteries or other energy storage devices that can be recharged by connecting them to an external electric power source. PHEVs share the characteristics of both a conventional hybrid electric vehicle, with an electric motor and an internal combustion engine (ICE) and an all-electric vehicle equipped with a plug or other device to connect to the electrical grid. Diesel hybrids (as they exist in the current bus market) are excluded from the scope of the project and from this publication.
- **b. Full battery electric buses** (BEVs) are all-electric or purely electric vehicles with an electric propulsion system that uses chemical energy stored in rechargeable battery packs. BEVs use electric motors and motor controllers for propulsion in place of internal combustion engines (ICEs). They have no internal combustion engine, fuel cell or fuel tank and derive all their power from their battery packs. Battery buses are charged statically using mechanical and electrical equipment.
- c. Battery trolleybuses: also referred to as dual-mode trolleybuses (China) or hybrid trolleybuses (Germa-
- ny). These are bus-type vehicles propelled by an electric motor, drawing power from overhead wires via connecting poles called trolleys. Power is supplied either from a central power source that is not onboard the vehicle or via on-board rechargeable batteries. This enables the vehicles to run electrically while independent of the overhead wires for part of their route while maintaining full operational capability. Battery trolleybuses are charged dynamically using the existing trolleybus catenary, or in when static with a device for connecting to the electrical grid. Trolleybuses with auxiliary-only batteries are considered proven technology and are therefore excluded from the scope of the project and from this publication.
- (2) The ZeEUS project focuses its activities on high-capacity buses, for which there is no current legal definition. The UITP Secretariat's definition of 'high capacity' is a bus that can carry at least 55 passengers, including both standing and sitting. Proven commercial solutions for smaller electric buses (minibuses and midibuses) have existed in the market for some time and hence are excluded from this publication.
- (3) The vehicles included are currently **in full revenue operation** or will be ready for exploitation by December 2017 at the latest.

#### Towards a more efficient and equitable use of scarce resources

As a minimum requirement, deploying alternatively fuelled or electric buses should not reduce overall service quality, reliability, passenger comfort, etc.

To reduce  $\mathrm{CO}_2$  emissions in cities, the key strategy of 'avoid/shift/improve'², involves encouraging people to shift from individual transport to public transport and 'soft transport modes'. In part, this is done by making urban buses, the backbone of public transport, more appealing.³ In this regard, supporting fleet renewal with clean vehicles, as well as policies in favour of a shift towards public transport, should help achieve cleaner cities and improve urban mobility. In other words, moving away from polluting and congestion-causing cars to clean and space-saving buses is extremely desirable.

<sup>1 &</sup>quot;We define 'Green Vehicles' as vehicles with 'new' technologies, seen as 'green'. Technologies as fuel cell electric vehicles (FCEV) or hydrogen driven vehicles, hybrid electric vehicles (HEV) or fully electric vehicles (EV) with or without plug-in devices, vehicles powered by gas, bio-fuels or dedicated new Internal Combustion Engines (ICE) with a strong reduction on environmentally impact." European Road Transport Research Advisory Council, European Roadmap: Infrastructure for Green Vehicles (October 2012), p. 5: http://www.ertrac.org/uploads/documents\_publications/Roadmap/infrastructure-for-green-vehicles\_final-october-2012\_65.pdf

<sup>2</sup> http://www.uitp.org/sites/default/files/Decarbonisation%20-%20the%20public%20transport%20contribution.pdf 3 http://www.uitp.org/sites/default/files/cck-focus-papers-files/UITP\_PositionPaper\_Bus%20Systems%202015.pdf

# Moving forward to define the future—

Growing concerns among the general public and governments over urban congestion, air pollution and its associated health threats have led to calls for policies to curb the emissions from transport. Influenced by national energy policies and more driven by environmental and societal requirements than by commercial considerations, low- and zero-emissions transport systems are increasingly favoured, triggering significant developments in the deployment of electric buses in recent years.

The growing interest from urban mobility stakeholders in deploying clean buses was already highlighted in the first version of the ZeEUS eBus Report: over 40% of the operators and authorities surveyed were keen to switch to electric traction options and, within that category, mainly to hybrid and fully electric with batteries<sup>4</sup>. Exploring this further, ZeEUS and the UITP VEI Committee investigated scenarios for how the urban bus market will evolve in Europe by propulsion technology (Fig. 1). The results showed an increasing trend for pure electric powertrains such as battery-electric and fuel cells, while clean diesel showed a marked decrease. Technologies such as diesel-hybrid and CNG and/or biogas retained a stable percentage of the market.

For the demand side in Europe, it appears to indicate a preference for battery-electric buses among operators and authorities, with 70% of the current e-bus stock powered by batteries alone<sup>5</sup>.

At ZeEUS, we believe that part of the current mobility challenges faced by our cities can be addressed through the contribution of public transport, particularly by advanced bus systems. These will contribute to reducing emissions and help achieve a modal shift from private cars to public transport.

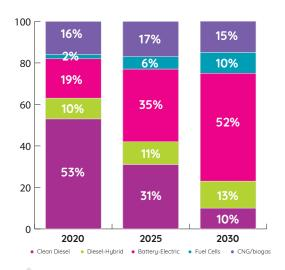


Fig. 1: European Urban Bus Market Evolution Source: ZeEUS and UITPVEI Committee

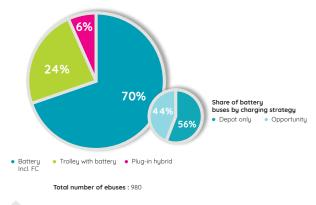


Fig. 2: Electric bus technologies in Europe in 2017 Source: Alexander Dennis Limited

What urban transport are we aiming for?

"An endless number of green vehicles does not make a sustainable transport sustem"

Public transport and urban buses are a vital component of city life; the quality of life and the attractiveness of a city is regularly reflected in the standard of its public transport. While urban mobility needs continue to grow, designing a public transport system capable of attracting citizens and visitors is a major goal for ensuring the sustainability of our cities.

To be efficient, urban buses must be approached as a coherent system that embraces the vehicle, the infrastructure, the operation and the users. This system should act as part of the backbone of the entire mobility chain integrating with the various transport modes available, thus ensuring that combined mobility is inclusive, efficient user-friendly and safe.

The ZeEUS project is making a crucial contribution to boosting the market uptake of e-buses by providing the tools that support decision-making and creating networks for knowledge exchange. Transport authorities, operators, the energy industry and academia have joined forces to establish the base for the effective electrification of public transport. This will lead to healthier, more attractive and more liveable city environments.

<sup>4 3</sup>iBS project co-funded by the European Commission under the 7th Research and Technological Development Framework Programme (FP7), Research and Innovation Directorate-General, www.3ibs.eu, 2013

Varior Directorate General, www.siss.eu, 2013

Februs technologies considered are battery buses (depot only and opportunity charged), plug-in hybrid buses, trolleybuses with batteries for off-wire operation).

Countries included are: Austria, Belgrus, Belgium, Czech Republic, Denmark, Finland, France, Germany, Hungary, Iceland, Italy, Latvia, Luxembourg, Moldova, Netherlands, Norway, Poland, Portugal, Romania, Russia, Serbia, Slovakia, Spain, Sweden, Switzerland, Turkey, Ukraine, United Kingdom

6 Paraphrasing Jan Gehl, Gehl Architects, on green cities.

A successful transition to a low- and zero-carbon transport system is now more pressing than ever. The rapid growth of urbanisation affects the city resources and infrastructure. Effective and prompt action is needed to put mobility solutions in place able to address the needs of users and society sustainably.

Choosing the right technology and using it in its ideal operational conditions is fundamental to achieving this goal. Currently, the propulsion technologies used in the bus sector are diverse. Although there has been some progress in greening bus fleets, almost 50% of the buses in use across Europe are Euro III or older. In total, 80% of bus fleets are still running with diesel engines. These are becoming cleaner, meanwhile the European bus sector has heavily invested in developing cleaner propulsion technologies; biofuels, biowaste, natural gas, fuel cells and electric buses.

In Europe, 40-50% of public transport is already powered by electricity<sup>8</sup>. As well as trolleybuses, hybrid electric buses are on the verge of becoming a reliable technology (although fully electric buses are still viewed as an experimental technology<sup>9</sup>); a solution is still being researched, developed and tested. However, in many cities public transport operators and authorities are demonstrating their commitment to electrifying part of, or even their entire, fleets. In those densely-populated and megacities facing severe pollution threats, local authorities have begun using both their procurement plans and tenders to force and/or support the introduction of cleaner vehicles for public transport services <sup>10</sup>.

UITP considers that new propulsion technologies should be developed continuously and tested under local, real-life conditions in order to increase their availability and reliability. Furthermore, UITP also encourages exchanging test results and examining their transferability. Most importantly, to make the transition effective following local testing, UITP supports accelerated deployment and fleet replacement measures.

# Worldwide market update: observed dynamics and trends

The last decade has seen progressive and positive developments in e-bus technology, led mainly by China, closely followed by Europe and the USA.

The successful deployment of the first full battery e-buses during the Olympic Games in Beijing in 2008, followed by the launch of a 12m full-battery electric bus with a range of 250-300 km in 2010, opened up the e-bus market for Chinese manufacturers. American and European bus manufactures rapidly developed their own e-bus models, which were initially tested in small-scale pilots of one or two vehicles. Subsequently, the operations matured into larger schemes and shifted entire bus lines from ICEs to electrical power.

In recent years, cities including London, Nottingham, Eindhoven, Amsterdam, Paris and Warsaw have placed larger orders for e-buses. Other cities are expected to follow, heralding a ramp-up in production to address the increasing demand.

At the same time, the high number of products launches by e-bus manufacturers, and the appearance of new manufacturers, are indicative of the increasing level of competition within the sector. Public transport operators are beginning to focus more on the long-term than the upfront costs, thanks to funding backup from governments and venture capitalists.<sup>11</sup>

With China, the USA and Europe as frontrunners, many other pioneering countries are joining the transition to the electrification of the bus systems.

The global sales for e-buses are expected to grow at a rate of 33.5% annually for the period 2017- 2025, reaching an estimated volume of 33,854 units by 2020.12

<sup>7 3</sup>iBS Priority actions for the fast development of innovative Bus Systems in European cities, year of publication? http://www.3ibs.eu/uploads/fichiers/publications/priority-actions-for-the-fast-development-of-innovative-bus-systems-in-european-cities.pdf.
8 Decarbonisation: the public transport contribution, UITP Paper.

<sup>9 3</sup>iBS Priority actions for the fast development of innovative Bus Systems in European cities, http://www.3ibs.eu/uploads/fichiers/publications/priority-actions-for-the-fast-development-of-innovative-bus-systems-in-european-cities.pdf.

10 For more details about these cities, please see Chapter 2: Cities.

<sup>10</sup> For more details about these cities, please see Chapter 2: Cities.

11 Persistence Market Research PVT. LTD. (2017): "Global Electric Bus Market Size, Share, Development, Growth and Demand Forecast to 2025 - Industry Insights by Technology (Pure Electric, Parallel Hybrid, Series Parallel Hybrid, and Series Hybrid), by Size (Above 10 Meters, and Below 10 Meters)".

<sup>12</sup> Persistence Market Research Report (2016): "Global Market Study on Electric Bus: Asia Pacific to Witness Highest Growth by 2020".

According to the IEA Report – Global EV Outlook 2017<sup>13</sup>, the global battery-powered electric bus stock grew to approximately 345,000 units in 2016 (an increase of 100% over 2015), with China emerging as global leader. The stock of electric vehicles in China reached 343,500 units in 2016, including around 300,000 battery-electric vehicles.

The production volume of New Energy Buses (the Chinese policy term referring to battery electric, hybrid plug-in electric and fuel cell electric buses) reached 135,305 units in 2016. The main New Energy Bus manufactures include BYD, FOTON, Nanjing Golden Dragon Bus, Yinlong, Zhengzhou Yutong and Zhongtong Bus.

In **Europe**, total estimated electric bus stock reached 1,273 units in 2016 (an increase of 100% over 2015), while the United States accounted for 200 units. The increase in European stock suggests that the European market is moving beyond the demonstration phase into commercial development. According to a market forecast exercise carried out in the frame of ZeEUS on the evolution of the urban bus market, by 2030 the share of battery-electric buses is expected to reach 50%.14

The United Kingdom, the Netherlands, France and Poland are the major European markets for e-buses. In May 2015, for example, Transport for London (TfL) announced the electrification of its route 312, operated by Arriva. Initial trials were undertaken using two Optare MetroCity single-deck electric buses to establish whether the technology could endure the rigours of operating in an intense urban environment such as London. Immediately following the trial, in 2016, TfL announced they would introduce five fully-electric



Fully-electric double-decker bus crosses Westminster Bridge Source: BYD

double-decker buses on Route 98, which passes though a well-known pollution hotspot. Additionally, a large fleet of battery e-buses has been developed through a successful cooperation between BYD, which provided electric technology, and Alexander Dennis, which provided the bus body. This collaboration has seen more than 50 e-buses already in operation, with more are coming soon, including double-deckers.

Another example is the Paris transport operator, and partner of the ZeEUS project, RATP. It launched its first electric bus line in 2016. RATP is now preparing to broaden the electrification of the bus lines, with plans to replace 80% of its existing fleet (about 4,000 buses) with e-buses by 2025.

In the USA, the e-bus manufacturer Proterra doubled its sales in 2016; however overall sales remain modest, with 380 e-buses sold since the company's foundation in 2004. The electrification of the mass transit fleets is steadily progressing, particularly on the west coast, with increasing numbers of transit agencies announcing new purchases of electric buses with the goal of achieving full-electric fleets in the near future. In addition, Chinese competitor BYD has entered the US market with some success. BYD delivered its first 18-m fully-electric bus earlier in 2017, the first of 13 e-buses it will deliver to Antelope Valley Transit Authority (AVTA) in Los Angeles County, as part of AVTA's award-winning campaign to fully electrify its fleet by 2018. <sup>15</sup>



Shenzhen e-bus fleet is fully electric Source: Shenzhen Commercial Daily /Shenzhen Bus Group Co., Ltd.

China is one of the few developing economies worldwide that has taken initiatives to curb air pollution by introducing electric buses. Growth in the electric bus market remains strong and the charging infrastructure is developing dynamically, supported by favourable subsidies from central government. In 2016, for example, the Chinese Ministry of Transport provided manufacturers of new energy buses with subsidies and tax benefits as well as grants of \$81,600 per electric bus purchase.

This has stimulated growth in new energy vehicles <sup>16</sup>, particularly in bus fleets. According to the Chinese Ministry of Transport the number of sold in 2016 of e-buses exceeded 160,000 units. In the same period, the number of e-vehicles dedicated to urban logistics reached 94,000 units and taxis more than 18,000 units. Following this growth phase, the central government has now reduced subsidies for purchasing electric buses by 20% and the subsidy will be reduced further year-on-year until 2020. The national annual sales of new energy buses by 2020 is expected to reach 200,000 units, while the fleet of urban logistics vehicles and taxis should reach 100,000 units.<sup>17</sup>

<sup>13</sup> https://www.iea.org/publications/freepublications/publication/GlobalEVOutlook2017.pdf.

<sup>14</sup> Market share scenarios for clean diesel, hybrid, battery-electric, fuel-cells and CNG buses by 2020, 2025 and 2030, carried out by ZeEUS in cooperation with the UITP Vehicles and Equipment Industry Committe.

The Orth Vehicles and Experient midding committe.

15 https://electrek.co/2017/05/04/byd-all-electric-bus/

16 The term "new energy vehicles" refers to vehicles that are fully or partially powered by electricity (2011, World Bank & PRTM Management Consultants, Inc.:

«The China New Energy Vehicles Program. Challenges and Opportunities»)

<sup>17</sup> http://finance.people.com.cn/n1/2017/0227/c1004-29111030.html.

Shenzhen City remains at the front of the electrification of the bus sector. The city is about to complete the electrification of its fleet and is expected to have reached over 16,000 e-buses by the end of September 2017. In addition, the subsidies provided for charging infrastructure have doubled in 2017. Shenzhen City has 32 charging operators, 166 charging stations and 1,832 fast charging points for e-buses. The charging infrastructure for electric cars consists of 2,365 fast-charging points and 19,232 slow-charging points.

By 2020, Shenzhen City is expected to have 8,246 fast-charging points for e-buses, capable of charging between 16,500 and 24,738 pure electric buses.

Shenzhen Bus Group Co. Ltd. is one of the three major bus operators in Shenzhen. In June 2017, it achieved the full electrification of its fleet and currently operates 5,698 pure electric buses on 364 lines.<sup>18</sup>

Regarding the automobile sector, the China Association of Automobile Manufacturers (CAAM) forecasts that China's low-emissions vehicle sales will hit 800,000 in 2017. Of these, passenger vehicles account for approximately 70%, up from 65% last year. Based on these figures, new-energy commercial vehicle sales volume are likely to reach 240,000 in 2017, including up to 190,000 new-energy buses. In view of bus market growth from urbanisation as well as increased penetration in the highway bus market following technology maturation and cost reductions, China's new-energy bus sales volume is predicted to exceed 250,000 units by 2020.19

Led by China, the Asia-Pacific region accounted for the greatest number of shipments in the global e-bus market in 2016. The Chinese e-bus market is expected to continue to grow significantly in the coming years as a consequence of increasing urbanisation and development of several newly-built advanced public transport systems in its smart cities.

The demand for wirelessly-charged buses, globally speaking, is relatively slow. Nevertheless some experience in the field has been undertaken in South Korea, where a wirelessly charged electric bus, called an 'online electric vehicle' (OLEV bus system), was launched to test induction charging for e-buses. The technology was developed by the Korea Advanced Institute of Science and Technology in 2014. Two buses began commercial operations, first in Gumi City on a 24km route with 500m of power supply lane then later in Sejong City. However, the current state of these projects is unknown.<sup>20</sup>

The Land Transport Authority of Singapore initiated a trial on three bus routes using a BEV (model BYD K9) operated by Go-Ahead Singapore to assess the suitability of e-buses for public transport. The pilot, which ran from November 2016 to May 2017, could lead to the introduction of further e-buses into the region's public transport system.

Trolleybuses with an autonomous off-wire stand-alone course, equipped with batteries – also known as dual-mode trolleybuses – have been tested in a number of cities in Russia, Belarus, Moldova and Kyrgyzstan. A dual-mode trolleybus, able to run up to 15 km independently of its connecting poles, was operationally tested in Saint Petersburg in 2014. New trolleybuses with extended autonomous runs are expected to appear on routes to the residential areas of Saint Petersburg in 2017, while e-bus tests in the city's specific climate conditions are planned to continue.<sup>21</sup> In Belarus, the Minsktrans public transport operator has confirmed an order for charging stations and e-buses, in accordance with their 2017 plan.

During 2016, Moscow transport operator Mosgortrans tested a range of electric bus technologies from Russian, Belarusian, Finnish and Chinese manufacturers, in order to define the final requirements for Moscow's e-buses. In September 2017, the Technical Council on the Prospects of Electric Transport Development in the Moscow region met in Vidnoye to discuss the draft document elaborated by Mosgortrans, which described the technical specifications for introducing e-buses in Moscow. More than 150 manufacturers, researchers and transport experts discussed the features of e-buses, batteries and concepts for implementation. In addition they considered the specific needs for efficient operation on the Moscow routes, where the challenging climatic conditions have an impact on battery performance. The plan is to open a tender for the provision of 300 e-buses by the end of 2017.

Mostransavto, the transport operator of the Moscow region, announced the development of trials of the KAMAZ trolleybus in Odintsovo. Further tests are planned with the new Trolza-5265 trolleybus model with dynamic charging. In the Moscow region, trolleybuses operate in the cities of Khimki, Vidnoye and Podolsk.

In addition, the city of Dnipro in Ukraine launched a new trolleybus route in August 2017, connecting the city centre to residential areas. The trolleybuses are

equipped with lithium-ion batteries, allowing them to run autonomously for at least 15 km. The remainder of the route is performed with power from the overhead network.

In Turkey, Istanbul's operator IETT has experience with hybrid Bus Rapid Transit (BRT) and has previously tested e-buses. In early 2017, IETT announced the purchase of 200 e-buses. In 2016, Konya became the first city in Turkey to introduce e-buses for mass transit. Since then, the country has increasingly turned to electric vehicle production, with several companies developing electric cars as well as making deals for production overseas. Despite the limited number of



E-Karat in operations Source: www.btgunlugu.com

<sup>18</sup> http://www.sznews.com/news/content/2017-08/09/content\_16960311.htm (accessed August 2017). 19 http://www.chinadaily.com.cn/business/motoring/2017-01/03/content\_27842725.htm.

<sup>20</sup> http://cleanairasia.org/wp-content/uploads/2016/09/05-KOTI\_Electric-Bus-System-in-Korea\_JinYoungPark.pdf.

<sup>21</sup> http://www.eurasia.uitp.org/sankt-peterburg-trolleybus-tests.

electric vehicles deployed in public transport, Turkish cities are progressively adopting the new technology.

The Turkish manufacturing sector is also developing. The first 100% Turkish e-bus, the E-Karat, manufactured by Bozankaya, was launched at the IAA Hannover Fair in 2014 and began carrying passengers in Konya and Eskisehir in 2016. An agreement between two Turkish companies to produce a further 900 new E-Karat e-buses in the province of Bursa has been announced.<sup>22</sup> Meanwhile, as well as Bozankaya, the manufacturer Otokar has also developed its electric bus offerings.

The e-bus market in **India** is still at a nascent stage, although the strong push from the national government to promote electric mobility is beginning to deliver results. A few hybrid and biogas buses are in operation and most of the cities are currently conducting pilots for electric buses. However, to date there are no examples of commercial operation.

Pilots took place in Bangalore (2014) and Delhi (2016) to demonstrate electric bus technology. Having test-launched India's first electric bus in February 2014 with a vehicle imported from a Chinese company, the Bangalore Metropolitan Transport Corporation (BMTC) has announced that it intends to purchase 150 electric buses by the end of September 2017. With this, Bangalore is likely to be the first city in India to launch bus transport operations with such a sizeable fleet of electric buses. The Indian government initiated the 'Faster Adoption and Manufacturing of Hybrid and Electric Vehicles' (FAME) scheme to promote the adoption of electric buses. The focus areas for the FAME scheme are fiscal and tax subsidies, purchase of electric (and hybrid) vehicles, e-bus city trials and development of infrastructure.

Other operators have also initiated procurement actions to set up their e-bus fleets. For example, supported by the FAME scheme, Navi Mumbai Municipal Transport has acquired five Volvo 8400 hybrid buses. In addition, the Mumbai Metropolitan Region Development Authority has procured 25 Tata Starbus Diesel Series hybrid electric buses.

BEST Mumbai received funding to retro-fit six buses with AV Motors and procure an additional six 30-seater electric buses with a range of 210 km from Impact Automotive Solutions Limited (a subsidiary of KPIT), supported by a grant from the Brihanmumbai Municipal Corporation. In addition, the corporation has placed an order with BYD-Goldstone to set up the buses as feeder services to the train and metro stations.

Finally, Thane Municipal Transport has approved a plan to introduce 100 e-buses using a Public-Private Partnership model. The private operator will purchase and operate these buses for 10 years on selected routes.

In June 2017, India's leading bus and truck manufacturer, Ashok Leyland, tested 'Circuit', the first 'made in India' fully-electric bus for the Metropolitan Transport Corporation (MTC) in Chennai. As of July 2017, Ashok Leyland also announced a strategic partnership with SUN Mobility to develop a battery-swapping system for e-buses in an initial step for intra-city buses. Tata Motors, another Indian company, completed its first commercial pilot of an electric bus in April 2017.

JBM Solaris, the joint venture between JBM Auto and the Solaris Bus & Coach SA, is planning to manufacture India's first 100% electric buses, called Ecolife. This e-bus was unveiled at the 13th Auto Expo Show in February 2016. Production will commence in 2017 at Kosi, Uttar Pradesh.<sup>23</sup>



Electric bus in the Ola e-fleet in Nagpur Source: auto.ndtv.com



Electric bus in Bangalore Source: Ramesh NG, Bangalore

In Nagpur (Maharashtra), the leading utility vehicle manufacturer Mahindra and app-based taxi service provider Ola Cabs entered into a partnership with the Indian government to introduce 200 electric vehicles (buses, cars, taxis and rickshaws) using the Ola platform. A number of manufacturers, including Tata Motors, BYD and TVS, are also contributing to the initiative. The pilot project also includes installation of over 50 charging stations across the city to support the pilot.<sup>24</sup>

In September 2017, Shri Nitin Gadkari, Union Minister for Road Transport and Highways, announced the launch of a fleet of electric buses, taxis, cars and rickshaws in Gurgaon by the end of the year. This demonstrates

strated the Government's commitment to reducing pollution and dependence on fossil fuels. The fleet will be operated by Treasure Vase Ventures Private Ltd, in partnership with Delhi Metro, under the SmartE brand.<sup>25</sup>

The e-bus sector is gaining pace in the **US** market, particularly on the West Coast. In recent months, increasing numbers of operators have announced the launch of new electric lines and approved plans for new purchases of e-buses. This has been further supported by the announcement of ambitious goals to fully electrify their fleets by 2030. For example, the Regional Transit District of San Joaquin in California opened

<sup>22</sup> https://www.dailysabah.com/automotive/2017/03/28/karsan-bozankaya-to-produce-electric-buses

<sup>22</sup> http://m.telematicswire.net/jbm-solaris-to-introduce-electric-buses-in-india-invests-rs-300-crore/#URgF9pD5rFpcReKq.99 (accessed Sep 2017).

 $<sup>24\</sup> https://auto.ndtv.com/news/mahindra-and-ola-to-power-indias-first-electric-mass-mobility-ecosystem-170.4437 (accessed Sep 2017).$ 

<sup>25</sup> http://in.telematicswire.net/electric-fleet-on-roads-by-end-of-this-year-promises-nitin-gadkari/#AfhQwW6YyyP3HVoX.99 (accessed Sep 2017).

the first all-electric BRT line in the USA in August 2017. The Proterra e-buses can travel up to 40 miles (65 km) or two hours on a single charge, which takes about 10 minutes to deliver.

The Los Angeles County Metropolitan Transportation Authority (Metro Los Angeles) is one of the largest transit agencies in the USA and operates one of the largest fleets, with 2,200 buses (entirely CNG (Compressed Natural Gas) buses). In August 2017, the Metro Board approved an order to purchase 95 new e-buses: 60 x 12m BYD, and 35 x 18 m articulated New Flyer. Metro also announced its goal of achieving a fully-electric fleet by 2030. With this new purchase, the share of e-buses in the fleet will reach 5%, double of the current number of e-buses in operation in California.



King County new battery-electric bus Source: King County

Ambitious plans are also ongoing at King County Metro Transit in Seattle. In March 2017, the agency released a report stating that the transition to a full-electric fleet would be possible by 2034, and at minimum cost increases. The current fleet has 1,400 buses, mainly trolleybuses and diesel hybrid e-buses. These efforts to green the fleet are enhanced by the announcement of the purchase of 120 vehicles by 2020 (of which 72 will be Proterra e-buses). After 2020, all new purchases will be electric. Further plans include the purchase of up to nine long-range e-buses (\$7 million) from a variety of manufacturers to test the battery technology with a range of about 140 miles (225 km). Metro is calling upon the industry to develop 60-foot (18m) buses, better suited for replacing the articulated buses that make up 55% of its fleet.<sup>26</sup>

The Electric Program of Foothill Transit is likewise paving the way to a zero-emissions bus system in Los Angeles. The agency is promoting its plan to be fully electric by 2030 and is in the process of purchasing 17 Catalyst E2 Proterra e-buses, which entered service in June 2017. By October 2017, 10% of the Foothill Transit fleet will be electric.<sup>27</sup>

Approximately 200 full battery electric buses were delivered in the **USA** during 2016, with the greatest number currently operated by Foothill Transit in the Los Angeles region (California).<sup>28</sup>The North American market is also characterised by the presence of American, Canadian and Chinese OEMs.

Last year, the US Department of Transportation announced \$55m in competitive grants to encourage deployment of more zero-emission buses across the country<sup>29</sup>. In California, the Fleet Rule for Transit Agencies requires reductions in both pollutant emissions and exposure to air contaminants from urban buses and transit fleet vehicles. The transit fleet rule also establishes a demonstration and purchase requirement for zero-emission technologies for large transit agencies. As operators gain experience with zero-emission bus technology and as the technology evolves, purchase requirements are expected to increase with the goal of transforming the state-wide transit bus fleet by 2040<sup>30</sup>.

In **Canada**, the Société de Transport de Laval (STL) purchased an electric bus in 2012 and tested it during 2013-14 before entering it into service in 2015. The main goal of this project was to test the bus in closed-circuit, rather than real-life, conditions, so that STL could make informed choices when the time came to electrify its fleet. This project is part of a wider strategy to promote 'green' energy in the province of Quebec, which has abundant hydroelectricity. Similarly, and as part of the 'Cité Mobilité' project, the operator Société de Transport de Montréal (STM) purchased three full-electric buses and installed two fast-charging stations and four slow-charging stations, in order to test the technology in a real life operating context between 2016-2019, as demonstrated at the UITP Global Summit in May 2017.

STM has been operating 51 biodiesel-electric hybrid buses since the end of 2016. By 2018, these should represent about 12% of the overall fleet.<sup>31</sup> Since June 2017, STM has also been testing three e-buses as a first step towards the full electrification of its fleet by 2025. Fast-charging stations will allow opportunity charging between routes; the buses will also be fully charged overnight. STM has assessed how the e-bus technology performs on the current network and during Montreal's harsh winters and is now ready to use it to carry passengers.<sup>32</sup>

Metro Vancouver also began tests with e-buses in April 2017. The Metro Committee approved C\$7 million to buy four e-buses and two charging systems to join TransLink's fleet as part of a pilot program. TransLink already has electric buses in its fleet, but the battery-powered buses



STM Pantograph charging station in Montreal Source: CBC

 $<sup>26\</sup> http://www.kingcounty.gov/elected/executive/constantine/news/release/2017/January/10-battery-buses.aspx (accessed Sep 2017).$ 

<sup>27</sup> http://www.sgvtribune.com/general-news/20170325/the-tesla-of-bus-makers-arrives-in-southern-california-as-metro-considers-buying-electric-buses (accessed Sept 2017).

<sup>28</sup> List of cities/regions operating full battery electric buses in the USA: Worcester, MA (7); Philadelphia, PA (25); Delaware (6); City of Seneca, SC (7); Tallahassee, FL (5); Nashville, TN (9); Louisville, KY (16); Lexington, KY (6); Moline, IL (2); Shreveport, LA (5); Port Arthur, TX, (6); San Antonio, TX (3); Dellas, TX (7); Duluth, MN (7); Missoula, MT (2); Park City, UT (6); Pomona, CA (31); San Jose, CA (5); Stockton, CA (11); Reno, NV (8); Lakewood, WA (3); Seattle, WA (76); Everett, WA (4); Bremerton, WA (1); Fresno, CA (7); Visalia, CA (4); Chicago, IL (10); Moline, IL (2); Springfield, MA (3); Morrisville, NC (4); Tallahassee, FL (4).

Source: https://www.proterra.com/our-story/our-customers/

<sup>29</sup> A list of all funded projects is available at https://www.transit.dot.gov/funding/grants/low-or-no-emission-vehicle-deployment-program-project-selections

<sup>30</sup> https://www.arb.ca.gov/msprog/bus/bus.htm

<sup>31</sup> http://www.stm.info/en/about/major\_projects/bus-network-electrification/electric-bus.

<sup>32</sup> http://www.cbc.ca/news/canada/montreal/stm-montreal-electric-bus-fleet-1.4128347.

do not use overhead wires. The pilot project will be carried out alongside similar ones in York Region and Brampton in Ontario. The three projects are being coordinated by the Canadian Urban Transit Research and Innovation Consortium, to test the feasibility and ability of battery-powered buses to operate during winter conditions in Canada.33

In **Australia**, a free solar-electric bus service was set up in Adelaide, where buses have 18 hours to charge and 6 hours of operation per day.<sup>34</sup> Transport Canberra are also trialling three e-buses across the ACTION bus network of school, suburban and rapid services. The vehicles began a 12-month trial in August 2017, which will compare the economic, environmental and operational performance of electric buses in the network against diesel buses.

Also in Adelaide, Precision Buses, the joint venture between Bustech and Precision Components Australia, successfully attracted a A\$2 million South Australian Government grant to locally develop and build two e-buses as well as Australia's first two Euro 6 low-emission diesel buses. The buses will be tested in Adelaide, with particular focus on performance in Australia's harsh operating climate.

Carbridge, the Australian bus manufacturer and logistic company, announced plans to build a fleet of 40 new e-buses in partnership with Gemilang Coachworks and BYD. The Electric Blu Toro bus, which has 70 seats and a range of 500km (or up to 100 transfer journeys on a single charge), is the product of this joint venture. These new buses joined a smaller fleet of six that have been in operation at Sydney Airport for nearly four months, having replaced the airport's existing diesel bus fleet servicing the 7km shuttle route.

In New Zealand, the transport authorities are investigating ways of achieving an efficient transition from diesel to electric propulsion. This is particularly attractive in the country as 85% of electricity generation is renewable.35



Electric BLU bus in Sydney Airport Source: www.electric-vehiclenews.com

In February, 2017 NZ Bus began a trial with its new BYD e-bus, first in Auckland and then in Wellington, as part of its strategy to transition to electric-powered public transport in New Zealand. The e-bus is expected to meet the specific requirements of the bus network and the topographical landscapes in both cities.<sup>36</sup>

In July 2017, the Greater Wellington Regional Council signed contracts with Tranzit and Uzabus to provide e-buses for mass transportation on nine bus routes in Wellington from July 2018. A total of 32 double-decker e-buses will be progressively introduced up to 2021, supporting the council's ultimate goal of a full-electric fleet. By mid-2018, 80% of the fleet will be new and the majority of the buses will comply with the latest Euro 6 emissions standards.<sup>37</sup>

The high price of e-buses (on average 30% higher than CNG buses) is a major barrier to their large-scale adoption in public transport systems. This is particularly the case within developing countries, where regional governments are focusing more on low-emission natural gas powered buses. Ivory Coast, Uruguay and Brazil are expected to be the early adopters in of electric buses in the Africa and Latin-America regions.

In contrast with other continents, the electric bus sector in Africa is not highly developed. However, some operational experience is ongoing, including a French-based company that has used electric buses for student transport in Cameroon and Ivory Coast since 2014.<sup>38</sup> There are three buses in use at the University of Yaoundé (Cameroon) and three at Felix Houphouet Boigny University of Abidjan (Ivory Coast). In Uganda, engineers have built a 35-seater solar-powered electric bus, the 'Kayoola', which can run for up to 80km on two power banks. These power banks can also be recharged by solar panels installed on the roof of the bus.<sup>39</sup>

In South Africa, the City of Cape Town the tender for the procurement of 11 battery-powered electric buses and ancillary equipment for the MyCiti service has been awarded to BYD SA Company. With service entry planned for 2018, Cape Town will be the first municipality in the country to introduce e-buses in a BRT fleet. As the buses are being assembled locally, the city will also benefit from new jobs, as the contractor will employ local staff and source some of the bus components from local suppliers. In addition to the buses, the plan will also provide charging stations and data management systems, technical support and training for drivers and mechanical staff, fleet maintenance services as well as replacement of the energy storage system.40,41



MyCiti electric bus in operation Source: www.theareentimes.co.za

<sup>33</sup> http://www.cbc.ca/news/canada/british-columbia/battery-bus-vancouver-1.4076487. 34 http://ecolocalizer.com/2013/09/04/adelaide-has-worlds-first-solar-powered-public-transport-system/.

<sup>35</sup> Source: Tim Brown, H.R.L. Morrison & Co

<sup>36</sup> Auckland and Wellington - New Zealand - BYD tests: http://evtalk.co.nz/electric-bus-trial-begins-in-auckland-and-wellington/. 37 http://www.emove360.com/new-zealand-electric-buses-confirmed-for-wellington-transport-fleet/.

<sup>38</sup> http://www.bollore-africa-logistics.com/en/media/press-releases/bluebus-in-cameroon.html.

<sup>39</sup> http://www.bbc.com/news/world-africa-35458465.

<sup>40</sup> http://www.capetownmagazine.com/myciti-buses-go-green

<sup>41</sup> http://www.engineeringnews.co.za/article/cape-towns-e-buses-to-arrive-at-end-2017-e-bus-plant-on-track-2017-02-28.

The 10 e-buses will be introduced in the N2 MyCiti Express line in Cape Town and will measure their competitiveness against diesel buses. The e-buses can travel at least 250km on a single charge. The remaining e-bus will be probably be loaned to the City of Windhoek in Namibia, as part of an exchange programme to test e-buses viability in the Namibian city. Mauritius is also considering acquiring an e-bus fleet, and the Cape Town Transport and Urban Development Authority is discussing the demand for e-buses with other Southern African countries. The objective is to stimulate sufficient demand to create Africa's first electric bus factory. The plant would be most likely established at the Atlantis Green Technology Industrial Park in Cape Town.<sup>42</sup>



Trolleybus in Marrakesh Source: News.cn

In the North African region, the Morocco's Energy Investment Company (SIE) will launch production of its locally-made electric buses in 2017 for both local and international markets. Marrakech has also announced the introduction of electric buses as part of its transportation system. This follows initial plans on the occasion of the COP22, held in Marrakech in 2016. Tests are ongoing and the trolleybuses were officially inaugurated in October 2017.43

In Latin America, developments have also been rather modest. In Brazil, Itajaí Transportes Coletivos, a private bus operator in Campinas, began operation of 11 battery electric buses after a test period in November 2015. In future, according to the Mayor of Campinas, at least 10% of the municipal bus fleet shall be electric. The number of full electric buses will grow from

the current 11 e-buses to 150 by 2020. The acquisition of these new e-buses will be part of the procurement process recently launched by the municipality. Hortolândia, a municipality that is part of the Metropolitan Region of Campinas, began a test with a battery-electric bus in March 2017. If the results are positive, the municipality is considering electrification of the entire fleet. The implementation of electric buses is one of the goals of the new management strategy. Besides Campinas, Curitiba and the Federal District of Brazil also operate electric buses.44

In parallel, a municipal law introduced in Sao Paulo in 2009 aims to combat air pollution. This provides for replacing all fossil fuel vehicles with alternatively-fuelled, less polluting vehicles by 2020. The electric drive has been presented as one of the most advantageous solutions among the available technologies. Sao Paulo, which already has a large fleet of BRT (bus rapid transit)<sup>45</sup> trolleybuses in operation, is currently considering investment in battery trolleybuses.

At the same time, the 22 signatory cities of the C-40 Clean Bus Declaration<sup>46</sup> of 2015 are sending clear signals to the market about their commitment to transitioning to low- or zero-emission bus fleets. Many cities in the region, including Bogotá and Santiago, are preparing to renew parts of their bus fleets in the coming years. This presents an opportunity to adopt zero- and low-emission buses. However, adoption is still at an early stage across the region. Urban bus fleets remain for the most part diesel-fuelled. Compared to global leaders like China, Europe and USA, adoption is very slow. Santiago only tested its first electric bus in 2013, while in 2015 Campinas acquired 10 electric buses, making it the largest fleet in Brazil.<sup>47</sup>



Electric bus in Campinas Source: BYD

In terms of volume, Europe is second to Asia with about

2,000 electric buses delivered or on order.<sup>48</sup> This figure includes battery buses (overnight and opportunity charged), plug-in hybrid buses, trolleybuses with batteries for off-wire operation and fuel cell buses.

The greatest number of electric buses of the above types (Fig. 3) can be seen in the United Kingdom, with 17% of the total European fleet, followed by the Netherlands with 14%, Poland, France, Germany and Italy with around 8% each. Belgium, the Czech Republic, Sweden, Ukraine and Spain have shares of 3-6%.

<sup>42</sup> http://www.itssa.org/blog/2017/02/28/cape-towns-e-buses-to-arrive-at-end-2017-e-bus-plant-on-track/.

<sup>43</sup> http://northafricapost.com/19277-marrakech-first-moroccan-city-introduce-electrical-buses.html. 44 http://correio.rac.com.br/\_conteudo/2017/03/campinas\_e\_rmc/472938-prefeitura-planeja-frota-de-150-onibus-eletricos.html.

<sup>45</sup> BRT: bus rapid transit, a type of limited-stop service developed in the 1970s in South America and enjoying popularity elsewhere since the 1990s. It is operated on exclusive lanes that are physically separated from other road traffic, except at junctions. A BRT line combines intelligent transportation systems technology, priority at junctions, and rapid and convenient fare collection, and is integrated with land-use policy in order to substantially upgrade bus system performance.  $46\ http://c40-production-images.s3.amazonaws.com/other\_uploads/images/233\_C40\_CITIES\_CLEAN\_BUS\_DECLARATION\_OF\_INTENT\_FINAL\_AUG27.original.$ pdf?1440690557

<sup>,</sup> 47 https://www.greenbiz.com/article/what-are-roadblocks-latin-americas-clean-bus-transition.

<sup>48</sup> Vehicles > 8t GVW and > 9m in length, Small numbers of trial vehicles have been withdrawn.

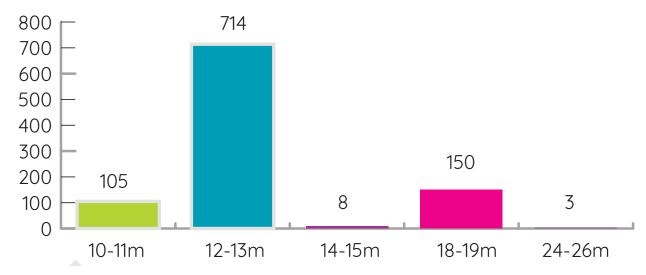


Fig. 3: Distribution of European urban electric bus models, by vehicle length Source: Alexander Dennis Limited

In order to accelerate deployment, the European Commission launched the European Clean Bus Deployment Initiative<sup>49</sup> in 2017, with a Declaration of Intent on promoting large-scale uptake of clean, alternatively fuelled buses.50

The Declaration is the first part of a three-step process of the Clean Bus Deployment Initiative. First, declaration of the endorsement of the signing cities, industry players, and sector associations, among them UITP, to accelerate the roll-out of clean buses. Second, creation of a Deployment Platform that brings together public authorities, transport operators, manufacturers and financing organisations to exchange knowledge and issue recommendations on guiding the process now under development. Last, creation of an Expert Group, of which UITP is member, bringing together stakeholders from the demand and supply sides to consolidate expertise on the technological, financial and organisational issues needed to accelerate the deployment of clean buses across Europe.

Member States including France<sup>51</sup>, The Netherlands<sup>52</sup>, Germany<sup>53</sup>, Italy<sup>54</sup>, the UK<sup>55</sup> and Poland have set up, or are setting up, national legal frameworks to promote vehicles with reduced environmental impact and energy consumption. Local initiatives, including the establishment of low- and ultra-low-emission zones, can also encourage deployment of electric buses. A number of funding and financing schemes have been identified as supporting this trend. In southern Europe, Spain has developed a new scheme, the Integral Strategy for Alternative Energies Vehicle Support (MOVEA), which replaces the previous schemes MOVELE and PIMA Aire.<sup>56</sup>

<sup>49</sup> https://ec.europa.eu/transport/themes/urban/cleanbus\_en

<sup>49</sup> https://ec.europa.eu/transport/sites/transport/files/2017-05-05-european-clean-bus-deployment-initiative-declaration.pdf
50 https://ec.europa.eu/transport/sites/transport/files/2017-05-05-european-clean-bus-deployment-initiative-declaration.pdf
51 Article 37 of Transition energétique pour la croissance verte, published 17/08/2015, https://www.legifrance.gouv.fr/affichTexteArticle.do:jsessionid=51818679A-A96A41956077488B7AD621C.tpdila12v\_1?idArticle=JORFARTI000031044848&cidTexte=JORFTEXT000031044385&dateTexte=29990101&categorieLien=id.
52 http://www.lpo.nl/files/9514/6072/3581/Bestuursakkoord\_zero\_emissie\_bussen\_DEFINITIEF\_in\_pdf.pdf

<sup>53</sup> Paragraphs 1-8 of the E Mobility Law, published in 2013

<sup>54</sup> Article 7 of D.Lgs. 03-mar-2011 n.24, Attuazione della direttiva 2009/33/CE relativa alla promozione di veicoli a ridotto impatto ambientale e a basso consumo energetico nel trasporto su strada, published on 24/03/2011,http://www.gazzettaufficiale.it/gunewsletter/dettaglio.jsp?service=18/data-gu=2011-03-24&task=dettaglio@numgu=68&redaz=011G0063&tmstp=1301302373955; Article 9 of D.M. 19-dic-2011 n.735, published on 05/06/2012; Article 70 of D.L. 83/2012 Testo del decreto-legge 22 giugno 2012, n. 83 (in supplemento ordinario n. 129/L alla Gazzetta Ufficiale serie generale – n. 147 del 26 giugno 2012), coordinato con la legge di conversione 7 agosto 2012, n. 134 (in questo stesso supplemento ordinario alla pag. 1), recante: "Misure urgenti per la crescita del Paese", published on 11/08/2012, http://www.minambiente.it/normative/decreto-ministeriale-19-dicembre-2011-n-735-che-istituisce-un-programma-di-finanziamenti; Article 9 of D. M. 1 dicembre 2015, n. 219 – Regolamento recante sistema di riqualificazione elettrica destinato ad equipaggiare autovetture M e N1, published on 11/01/2016, http://www.gazzettaufficiale.it/atto/serie\_generale/caricaDettaglioAtto/originario?atto.dataPubblicazioneGazzetta=2016-01-11&atto.codiceRedazionale=15G00232&elen-co30giorni=false; Article 79 of EGGE 28 dicembre 2015, n. 221 Disposizioni in materia ambientale per promuovere misure di green economy e per il contenimento dell'uso eccessivo di risorse naturali, published on 18/01/2016, http://www.gazzettaufficiale.it/eli/id/2016/1/18/16G00006/sg 55 Part II Paragraph 142 of the Transport Act published in 2000

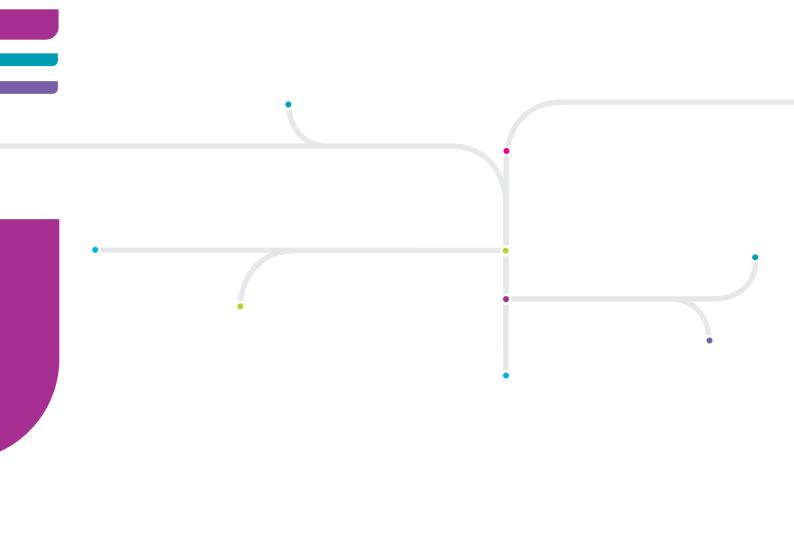
<sup>56</sup> http://corrienteelectrica.renault.es/asi-sera-el-plan-movea-2017-para-coches-y-vehiculos-electricos/

#### IMPORTANT NOTE TO THE READER

The ZeEUS eBus Report gives an overview of the electric buses in operation in Europe today, along the different solutions currently available on the market.<sup>57</sup> It is obvious that the electrification of public transport is high on the priority list of both cities and public transport agencies and operators worldwide.

A variety of vehicle specifications are collected and shown in this report, but we wish to emphasise that <u>some</u> of the specifications are meant to be indicative only; these can vary according to local conditions and local <u>contexts of operation</u>. An example is the 'range' of an electric bus, which is the theoretical maximum distance that it can be driven on a fully charged battery. The actual range of a fully-charged battery can depend on a number of parameters, including vehicle efficiency, weight/number of passengers, weather conditions, the route characteristics, air conditioning and driving style. Moreover, different charging strategies can change the way we define range. For example, a broad network of high-power opportunity charging infrastructure can provide almost infinite range, even with a smaller battery on board.

A wide range of technological solutions exist for the electrification of public transport. However, each choice is dependent on the local situation and can result in a different total cost of ownership. Therefore this report aims to provide the reader with an overview of experiences from various cities and to demonstrate the feasibility of implementing e-buses in an urban context.



<sup>57</sup> The ZeEUS eBus Report is a collective effort, produced thanks to the authors and contributors listed in the acknowledgements.

# CHAPTER 2: CITIES

Companies featured in this chapter are the ones providing the data and may not be the operator of the vehicles.

# GRAZ (AT)

HOLDING GRAZ - KOMMUNALE DIENSTLEISTUNGEN GMBH



"Holding Graz has a focus on next-generation energy/ power storage technologies and systemic, open and more sustainable solutions. We do not repeat electric bus tests already made in other cities, but try to capitalise on those experiences to provide the best possible solution for Graz."

**Vehicles:** 2 x 12m Chariot Motors

ebus

**Charging:** Fast-charging at the terminal and selected bus stops

Line: 50

Total operation time/day: 15h Duration: Oct 2016 - Nov 2017 Nature of experience: Testing

different technologies **Funding:** City, industry



Chariot Motors e-bus

**Vehicles:** 2 x 18 m CRRC articulated

ous

**Charging:** Fast-charging at the terminal and selected bus stops,

slow-charging at the depot

Line: 34E

**Total operation time/day:** 13h **Duration:** Oct 2016 – Nov 2017

**Nature of experience:** Testing different technologies

Funding: City, industry



CRRC articulated bus Source: CRRC

#### **CLIMATE**

#### **DESCRIPTION**

As a part of the E-mobility Graz strategy, Holding Graz operates two different brands of electric bus, Chariot Motors and CRRC, with supercapacitors. The tests aim to demonstrate the utility of electric buses as a replacement for diesel buses, without changing operational setup, as well as to gain acceptance with the relevant public and the staff of Holding Graz. The implementation of different technologies and validation of the test results will inform the strategy process of Holding Graz, as it seeks to decarbonise its bus fleet and the inner city of Graz.

#### **VEHICLE SPECIFICATIONS**

Vehicle Brand	2 x Chariot Motors	2 x CRRC
Vehicle Model	Ebus	Articulated bus
Vehicle Length	12m	18m
Total passenger capacity	90	135
Air Conditioning	Yes	Yes
Heating	Yes	Yes
Opportunity charging	Pantograph at the terminal and selected bus stops (0.5-2min)	
Overnight charging	No	Plug at the depot (0-120min)
On-board energy storage capacity	32kWh (supercapacitors)	24kWh (superca- pacitors) + 25kWh (batteries)

#### LINE SPECIFICATIONS

Route number	50	34E
Typology of the line	City centre	
Topography of the line	Flat	
Length of the bus line	3.5km	3.5km
Average commercial speed	20km/h	20km/h
Total daily hours of operation	15h	13h
Total daily hours operated in full electric	15h	13h
Total km driven/vehicle/day	203km	188km

The climate in Graz is moderate. There is significant rainfall, with an annual average of 819mm. The average annual temperature in Graz is 10.8°C. Temperatures are highest on average in July, at around 21.5°C. January is the coldest month, with temperatures averaging -0.5°C.

# KLAGENFURT (AT)

STADTWERKE KLAGENFURT



**Vehicle:** 1 x 8,9m Solaris Urbino 8.9 LE electric

**Charging:** Slow-charging at the

**Line:** 43

Total operation time/day: 8h

Duration: July 2013 - Aug 2018

**Nature of experience:** Test different technologies

Funding: Self-funded, EU



Solaris Urbino 8.9 LE electric

#### **DESCRIPTION**

Stock Company purchased a Solaris Urbino 8.9 LE electric prototype in order to test its suitability for everyday operation. At the end of the trial, the bus will operate on a different route. The test is also a part of a  ${\rm CO_2}$  reduction policy.

#### **VEHICLE SPECIFICATIONS**

Vehicle Brand	1 x Solaris
Vehicle Model	Urbino 8.9 LE electric
Vehicle Length	8.9m
Total passenger capacity	51
Air Conditioning	Yes
Heating	Yes
Overnight charging	Plug at the depot (4h)
On-board energy storage capacity	120kWh

#### LINE SPECIFICATIONS

Route number	43
Typology of the line	City centre
Topography of the line	Flat
Length of the bus line	7.5km
Average commercial speed	19km/h
Total daily hours of operation	8h
Total daily hours operated in full electric	4-4.8h
Total km driven/vehicle/day	110 km

#### **CLIMATE**

Klagenfurt has a continental climate with cold winters. The average temperature is 9.3°C. The daily mean temperature in January is -4.0°C and 18.8°C in July. The heaviest precipitation is during the period from June to September.

# BRUGES (BE)

**DE LIJN** 



"The biggest challenge to overcome was power availability, mainly because we use fast-charging at 170 kW at both stations. For that reason we had to install a transformer station. We have to take into account that buses and infrastructure are closely related and should be seen as a concept rather than as individual items."

**Vehicles:** 3 x 9.65m Van Hool A308 citybus

**Charging:** Fast- and slowcharging at the depot

Line: 12

Total operation time/day: 10h

**Duration:** Oct 2015 – March 2016, service continued upon demand

**Nature of experience:**Demonstration

Funding: Regional (EVTecLab)



Van Hool A308 citybus

#### **DESCRIPTION**

Within the Flemish Government's EVTecLab demonstration project, De Lijn purchased and operated three A308 Citybuses manufactured by Van Hool. Energy supply is via an inductive fast charging system provided by Bombardier. At the end of the test, the buses will continue to operate on the same route.

#### **VEHICLE SPECIFICATIONS**

Vehicle Brand	3 x Van Hool
Vehicle Model	A308 citybus
Vehicle Length	9.65m
Total passenger capacity	55
Air Conditioning	Yes
Heating	Yes
Opportunity charging	Induction at depot (12min)
Overnight charging	Plug at the depot (2.5h)
On-board energy storage capacity	36.4kWh

#### LINE SPECIFICATIONS

Route number	12
Typology of the line	City centre
Topography of the line	Flat
Length of the bus line	5.5km
Average commercial speed	14km/h
Total daily hours of operation	10 h
Total daily hours operated in full electric	10 h
Total km driven/vehicle/day	50-60km

#### **CLIMATE**

The climate is mild and generally warm. Rainfall in Bruges is significant, with precipitation averaging 925mm. The average temperature is 12.7°C. With an average temperature of 19.9°C, July is the hottest month of the year. At 5.6°C on average, January is the coldest month of the year.

# NAMUR (BE)

TEC



"Now and in the future, we want to follow a new paradigm: we buy a transport system, and not only vehicles. This change needs a much more coordinated approach between an increasing number of stakeholders, like suppliers, operators, city authorities and network operators, which is challenging but is a winning strategy in the long run."

**Vehicles:** 11 x 12m Volvo 7900 Electric Hybrid

**Charging:** Fast-charging at the terminal, slow-charging at the depot

**Line:** 2, 8 and 9

Total operation time/day: line 2 - 11h, line 8 - 16h, line 9 - 13h

**Duration:** Jan 2017 - Dec 2033

Nature of experience: Pilot

Funding: Self-funded



Volvo 7900 Electric Hybrid

#### **DESCRIPTION**

For 15 years, the TEC Group has been focusing on reducing local pollution, by renewing its fleet with the cleanest available diesel technologies. In a changing context, where control of global warming is now the main objective, the TEC Group decided in 2016 to increase the energy efficiency of its bus fleet, and to decrease its use of fossil fuels. The objective of this strategy is to contribute strongly to the reduction of greenhouse gas emissions by 2030.

The first pilot-project described in this form will be followed by a more ambitious one, in which almost 300 hybrid buses (90 using opportunity charging and 208 autonomous ones) will be put in operation between September 2017 and November 2019.

#### **VEHICLE SPECIFICATIONS**

Vehicle Brand	11 x Volvo
Vehicle Model	7900 Electric Hybrid
Vehicle Length:	12m
Total passenger capacity	94
Air Conditioning	Yes
Heating	Yes
Opportunity charging	Pantograph with a descending arm at the terminal (< 6m)
Overnight charging	Plug at the depot (< 2h)
On-board energy storage capacity	19kWh

#### LINE SPECIFICATIONS •

Route number	2	8	9
Typology of the line	City centre	City centre	City centre
Topography of the line	Moderate	Hilly	Moderate
Length of the bus line	9.5km	15km	13.2km
Average distance between stops	319m	359m	394m
Average commercial speed	18km/h	16km/h	19km/h
Total daily hours of operation	11h	16h	13h
Total daily hours operated in full electric	6.9h	6.5h	5.9h
Total km driven/vehicle/day	145km	183km	139km

#### CLIMATE

The climate in Namur is warm and temperate. The average annual temperature is 9.8°C. Rainfall averages 819mm annually. The warmest month of the year is July with an average temperature of 17.4°C. The lowest average temperatures in the year occur in January, when it is around 1.7°C.

# SOFIA (BG)

**CHARIOT MOTORS** 



"Sofia has implemented a unique ultracapacitor ebus pilot, a technology that had not yet been tested in any other European city at that time. The biggest challenge was the correct operation of the electric bus ultracapacitor. The bus itself was well-accepted by passengers and staff."

**Vehicle:** 1 x 12m Higer Chariot e-hus

**Charging:** Fast-charging at both the terminal and depot

Line: 11

Total operation time/day: 8.5h

Duration: May 2014 - Sept 2015

Nature of experience: Pilot

Funding: Self-funded



Higer Chariot e-bus

#### **DESCRIPTION**

Sofia plans to promote ebuses in 2016-2017. A Higer Chariot ebus, purchased from Chariot Motors, has been in operation on line 1 (11.2km). The line has two charging stations at terminals, each with capacity of 150kW. The Chariot ebus has accumulated around 25,000km to date, as a result of 8-hour daily shift operations, excluding national holidays and weekends. The charging time at each terminal is within the range of 6min, with the possibility of even faster charging if a more powerful charging station is installed.

#### **VEHICLE SPECIFICATIONS**

Vehicle Brand	1 x Higer
Vehicle Model	Chariot e-bus
Vehicle Length	12m
Total passenger capacity	91
Air Conditioning	Yes
Heating	Yes
Opportunity charging	Pantograph at the terminal (5-6min) and at the depot (5-6min)
On-board energy storage capacity	21kWh-32kWh

#### LINE SPECIFICATIONS

Route number	11
Typology of the line	City centre, suburban area
Topography of the line	Flat including a hilly section
Length of the bus line	11.2km
Average commercial speed	16.1km/h
Total daily hours of operation	8.5h
Total daily hours operated in full electric	8.5h
Total km driven/vehicle/day	88km

#### **CLIMATE**

Sofia has a humid, continental climate, with an average annual temperature of 10.6°C. Winters are cold and snowy. In January, the daily average temperature is -0.5°C. On average, there are annually 58 days of snow cover. Summers are warm and sunny but Sofia is slightly cooler than other parts of Bulgaria. The average daily temperature in July is 21.2°C. The city receives average precipitation of 581mm a year, reaching its peak in late spring and early summer.

# HRANICE (CZ)

CSAD Frýdek-Místek a.s.



"Our bus operation fleet only deploys electric buses, meaning that the city urban transport is fully electrified, with major advantages for the environment and our customers. The greatest challenges to overcome were preparing the documents for a subsidy application as well as building the required charging infrastructure."

Vehicles: 6 x m SOR EBN 9.5

**Charging:** Fast-charging and slow-charging at the depot

**Line:** 1, 2, 3, 4, 5, 7, 8, 12 and 13

Total operation time/day: 8.5h

**Duration:** From Oct 2017 and

ongoing

**Nature of experience:** Regular operation

Funding: EU



SOR EBN 9.5

#### **DESCRIPTION**

The first fully electric operated bus urban transport in both the Czech Republic and in a Central Europe region. From October 2017, all urban transport lines in the city of Hranice are served by electric buses only. Zero emission vehicles will decrease smog and will contribute to protecting the local environment and the health of inhabitants in Hranice and neighbourhood.

#### **VEHICLE SPECIFICATIONS**

Vehicle Brand	6 x SOR
Vehicle Model	EBN 9.5
Vehicle Length	9.7m
Total passenger capacity	69
Air Conditioning	Yes
Heating	Yes
Opportunity charging	Plug at the depot (20min.)
Overnight charging	Plug at the depot (6h)
On-board energy storage capacity	172kWh

#### LINE SPECIFICATIONS

Route number	1	2	3	4	5	7	8	12	13
Typology of the line	City centre	Mixed	Mixed	City centre	Mixed	City centre	City centre	Mixed	Mixed
Topography of the line	Moderate	Hilly	Moderate	Hilly	Moderate	Moderate	Moderate	Moderate	Moderate
Length of the bus line	11km	10 km	13km	21km	5km	10 km	13km	12km	11km
Average distance between stops	530m	510 m	863m	641m	950m	710 m	620m	491m	727m
Average commercial speed	26.4km/h	23.7km/h	32.1km/h	24.3km/h	29.2km/h	36.1km/h	24.6km/h	29.2km/h	30.2km/h
Total daily hours of operation	13h	15 h	14h	11h	12h	8h	10 h	16h	13h
Total daily hours operated in full electric	13h	15h	14h	11h	12h	8h	10 h	16h	13h
Total km driven/vehicle/day	254km	145km	161km	105m	105km	46km	110 km	120 km	49km

#### **CLIMATE**

Hranice's climate is warm and temperate, with an average annual temperature of 8.4°C. Rainfall is significant and average es 654mm annually. On average, the temperature are highest in July at around 17.9°C. January is the coldest, at -2.5°C.

# KRNOV (CZ)

ARRIVA MORAVA



"We are committed to making our region's bus fleets greener, however the cost of e-buses are still a major hurdle for us. The next steps depend on the local authorities and on their economic support for these initiatives."

Vehicles: 2 x 10.3m SOR EBN 10,5

Charging: Slow-charging at the

depot

Line: 801

Total operation time/day: 18h

**Duration:** From January 2017 and

ongoing

Nature of experience: Regular

operation

Funding: Self-funded



#### SOR EBN 10,5

#### **DESCRIPTION**

This is the first and relatively small project in comparison to Trinec. However, as with Trinec, these are the first low-emission vehicles and are positively perceived by both passengers and local authorities.

#### **VEHICLE SPECIFICATIONS**

Vehicle Brand	2 x SOR
Vehicle Model	EBN 10,5
Vehicle Length	10.3m
Total passenger capacity	72
Air Conditioning	Yes
Heating	Yes
Overnight charging	Plug at the depot (8h)
On-board energy storage capacity	172kWh

#### LINE SPECIFICATIONS

Route number	801
Typology of the line	City centre
Topography of the line	Flat
Length of the bus line	11.5km
Average distance between stops	575m
Average commercial speed	18.64km/h
Total daily hours of operation	18h
Total daily hours operated in full electric	18h
Total km driven/vehicle/day	130km

#### **CLIMATE**

The climate is cold and temperate in Krnov with an average annual temperature of 7.8°C. The rainfall is significant and averages 658mm annually. The warmest month of the year is July, with an average temperature of 17.0°C; the in January, at around -2.6°C.

# PLZEN (CZ)

ŠKODA AND PLZENSKÉ MESTSKÉ DOPRAVNÍ PODNIKY



Plzeňské městské dopravní podniky



"Unlike other cities, beside e-buses, Plzen already boasts a large network of electric traction vehicles (trams and trolleybuses) as well as e-buses. In total, around two-thirds of the public transport is eco-friendly. The city's strategy is to convert several bus lines to battery-hybrid trolleybus using battery technologies."

**Vehicles:** 2 x 12m Škoda PERUN

Charging: Fast-charging at the terminal, slow charging at the

depot Lines: 27

Total operation time/day: 7.5-

l8.5h

**Duration:** May 2015 - April 2017

**Nature of experience:** Demonstration

Funding: City, regional, EU



ŠKODA PERUN HP

**Vehicles:** 16 x 12m Škoda 26 Tr **Charging:** Fast-charging in motion, slow-charging at the

Lines: 12. 13

Total operation time/day: 12.25h

**Duration:** Since Feb 2017 and

ongoing

Nature of experience: Regular

operation

Funding: Self-funded



ŠKODA 26 TR

#### **DESCRIPTION**

The strategy of the public transport operator and authority in Plzen is to clean city public transport by increasing the share of electric modes from 64% to 85% by 2030. This means converting performance of 3.2 million km from diesel to electric mode annually. The clean transformation is based on deploying modern battery-hybrid trolleybus technology, partial widening of the trolleybus infrastructure and opening one new tram extension.

#### **VEHICLE SPECIFICATIONS**

Vehicle Brand	2 x Škoda	16 x Škoda
Vehicle Model	PERUN HP	26 Tr
Vehicle Length	12m	12m
Total passenger capacity	82	94
Air Conditioning	Yes	No
Heating	Yes	Yes
Opportunity charging	Articulated arm at the terminal (7min)	Overhead wires via connecting poles en route
Overnight charging	Plug at the depot (5h)	Overhead with automatic pole system (15 min., mostly for battery balancing)
On-board energy storage capacity	75kWh	45.4kWh

#### LINE SPECIFICATIONS

Route number	12	13	27
Typology of the line	Mixed	Mixed	City centre, suburban area
Topography of the line	Hilly	Hilly	Hilly
Length of the bus line	14.5km	12km	6km
Average distance between stops	505m	450m	N/A
Average commercial speed	17km/h	18km/h	25km/h
Total daily hours of operation	19.5h	19h	7.5-18.5h
Total daily hours operated in full electric	19.5h (on battery 4.7h)	19h (on bat- tery 3.5h)	7.5-18.5h
Total km driven/vehicle/day	199.8km	302.5km	80-200km

#### CLIMATE

In Plzen, the climate is warm and temperate with an annual temperature of 8.0 °C. Around 604mm of precipitation falls annually. The temperatures are highest on average in July, at around 17.7 °C; the lowest in January at -2.2 °C.

## PRAGUE (CZ)

DOPRAVNI PODNIK HL.M. PRAHY



"With no opportunity for subsidies, we had to fund the project ourselves, which led to a simple and cost-efficient solution. The key part of the project has been synergy and close cooperation between the bus and tram departments of our public transport company. As the next step, we plan to fully electrify line 207 by 2018, which will involve 14 12m ebuses."

**Vehicle:** 1 x 11.1m SOR EBN 11 **Charging:** Fast-charging at the terminal, slow charging at the depot

Lines: 124, 163, 188, 213
Total operation time/day: 18h
Duration: Sept 2015 - Aug 2017
Nature of experience: Pilot
Funding: Self-funded



SOR EBN 11

**Vehicle:** 1 x 12m SOR NS 12 - Electric **Charging:** Fast-charging at the terminal, slow charging at the depot

Lines: 109, 239

Total operation time/day: 6h-18h Duration: From Oct 2017 and

ongoing

Nature of experience: Pilot Funding: Self-funded



SOR NS 12 - Electric

#### **DESCRIPTION**

As a part of the Czech National Action Plan for Clean Mobility, the Prague area Sustainable Mobility Plan and DPP company strategy, DPP is working on testing two-pole opportunity charged e-bus in real operation. After 2 years of successful operation of SOR/Cegelec EBN 11 vehicle (operated in total 144.000 km), pilot project continues with new generation vehicle SOR NS 12 – Electric. Project condition are again one year leasing of vehicle with the possibility of an extension. There is change of line of operation since October 2017, because charging station is moved to terminal Palmovka, where is available for this pilot project and also for another pilot – in-motion charging tests.

#### **VEHICLE SPECIFICATIONS**

Vehicle Brand	1 x SOR	1 x SOR
Vehicle Model	EBN 11	NS 12 - Electric
Vehicle Length	11.1m	12m
Total passenger capacity	93	102
Air Conditioning	Yes	Yes
Heating	Yes	Yes
Opportunity charging	Pantograph at the terminal, using energy from the tram supply network (10-30min)	Roof mounted pantograph at the terminal, using energy from the tram supply network (10-30min)
Overnight charging	Plug at the depot (1-6h)	Plug at the depot (1-7h)
On-board energy storage capacity	172kWh	225kWh

#### LINE SPECIFICATIONS

Route number	109	124	163	188	213	239
Typology of the line	Metropolitan area					
Topography of the line	moderate	hilly	flat	moderate	moderate	moderate
Length of the bus line	9.2km	13.4km	17.5km	13.9km	11km / 18.1km	16.8km
Average commercial speed	18.2km/h	14.3km/h	19.4km/h	16.6km/h	14.9km/h	18.2km/h
Total daily hours of operation		18h				6h (peak line)
Total daily hours operated in full electric	18h			6h (peak line)		
Total km driven/vehicle/day	260-280km	265km	340 km	265km	265km	260-280km

#### **CLIMATE**

Prague's climate is somewhere between maritime and humid continental. The winters are relatively cold, with average temperatures at about freezing point and with very little sunshine. Snow cover can be common between mid November and late March. Summers usually bring plenty of sunshine and an average temperature high of 24°C. Precipitation in Prague is rather low (just over 500mm per year).

# TŘINEC (CZ)

**ARRIVA MORAVA** 



"We have just begun this new project and are currently collecting data and information to better understand the potential of electric buses."

Vehicles: 10 x 12m ŠKODA PERUN HE

Charging: Slow-charging at the

depot

**Line:** 701, 703 and 708

Total operation time/day: 7h

**Duration:** From April 2017 and

ongoing

Nature of experience:

Regular operation

Funding: EU



ŠKODA PERUN HE

#### **DESCRIPTION**

Currently, this is the first and largest electric bus project in the Czech Republic. In the future, we plan to increase the numbers of these buses in our fleet. There is heavy industry in the town of Trinec which has a major environmental impact; therefore this project is widely appreciated by both the passengers and the city.

#### **VEHICLE SPECIFICATIONS**

Vehicle Brand	10 x ŠKODA
Vehicle Model	PERUN HE
Vehicle Length	12m
Total passenger capacity	72
Air Conditioning	Yes
Heating	Yes
Opportunity charging	Plug at the depot and in selected bus stops (planned in near future)
Overnight charging	Plug at the depot (8h)
On-board energy storage capacity	222kWh

#### LINE SPECIFICATIONS

Route number	701	703	708
Typology of the line	City centre	City centre	City centre
Topography of the line	Moderate	Moderate	Moderate
Length of the bus line	8.4km	4.54km	7.2km
Average distance between stops	640 m	562m	553m
Average commercial speed	20.16km/h	18km/h	17.28km/h
Total daily hours of operation	7h	7h	7h
Total daily hours operated in full electric	7h	7h	7h
Total km driven/vehicle/day	145km	145km	145km

#### **CLIMATE**

The climate in Trinec is cold and temperate with an annual temperature of 8.4°C. The rainfall is significant and averages 789mm annually. The warmest month of the year is July, with an average temperature of 18.3°C; the lowest is in January, at around -3.4°C.

## COPENHAGEN (DK)

TRAFIKSELSKABET MOVIA AND CITY OF COPENHAGEN





"All municipalities and regions in eastern Denmark (Movia operation area) want buses to be fossil free by 2030. Electric buses are key to achieve this goal in dense urban areas like City of Copenhagen."

Vehicles: 2 x 12.81m Linkker 12+ LE

**Charging:** Fast-charging at the terminals, slow charging at the

Lines: 3A

Total operation time/day: 16h

**Duration:** Aug 2016 - Jan 2019

Nature of experience:

Funding: Self-funded



Linkker 12+ LE

**Vehicles:** 2 x 12m BYD K9 (Variant of BYD 12m Overseas)

Charging: Slow-charging at the

depot

**Lines:** 3A, 141/149

Total operation time/day: 3A, 10-

12h; 141, 7-12h

**Duration:** Jan 2014 - Dec 2015

Nature of experience: Pilot

Funding: Danish Transport Authority's test scheme for clean

vehicles



#### **DESCRIPTION**

The City of Copenhagen wants all new buses entering operation from 2019 onwards to be electric or to offer similar environmental and noise properties. The target by 2031 at the latest is to have 100% electric or similar bus operation. Movia and City of Copenhagen trials electric buses with overnight (2014-2015) and opportunity charging (2016-2019). Final report for overnight charging is available from Movia. The first full electric bus line with more than 20 buses will start operation in fall 2019.

#### **VEHICLE SPECIFICATIONS**

Vehicle Brand	2 x BYD	2 x Linkker
Vehicle Model	K9 (Variant of BYD 12m Overseas)	12+ LE
Vehicle Length	12m	12.81m
Total passenger capacity	61	80
Air Conditioning	Yes	Yes
Heating	Yes, wabasto	Yes, electric
Opportunity charging	-	Roof-mounted panto- graph at the terminus stops (1.5-3min.)
Overnight charging	Plug at the depot (5h)	Plug at the depot (30 min.)
On-board energy storage capacity	324kWh	55kWh

#### LINE SPECIFICATIONS

Route number	141/149	3A	
Typology of the line	Suburban area	Urban are	ea
Topography of the line	Flat	Flat	
Length of the bus line	10.8km/9.1km	8.8-9.4km	١
Average distance between stops		300m	
Average commercial speed	22.3km/h	15 km/h (BYD K9)	15 km/h (Linkker 12+)
Total daily hours of operation	7-12h	10-12h	14h (target: 22h)
Total daily hours operated in full electric	7-12h	10-12h	14h (target: 22h)
Total km driven/vehicle/day	210-260km	210-260km	170km (target: 300 km)

#### **CLIMATE**

The climate in Copenhagen is cool and temperate with an average annual temperature of 8°C. About 613mm of precipitation falls annually. The temperatures are highest on average in July, at around 20.4°C; the lowest in February, at around -0.1°C.

## ESPOO (FI)

HELSINKI REGION TRANSPORT HSL



"We plan to move from the pilot to commercial tendering of the electric bus system; the final decision on the type of pantograph to be used will be made during 2017."

Vehicles: 2 x 12.8m Linkker 12+ LE

Charging: Fast-charging at the

terminal

Line: 11

Total operation time/day: 17h

**Duration:** April 2016 - June 2020

Nature of experience: Pilot

Funding: PTA, city and national



Linkker 12+ LE

#### **DESCRIPTION**

Helsinki Region Transport (HSL) has launched a pre-commercial pilot project, 'ePELI', involving operation of 12 fully electric buses and their fast-charging opportunity systems. The objective of the project is to be ready to move to commercial tenders for electric bus systems and services when commencing roll-out according to the HSL strategy in the near future. For the pilot, HSL has directly procured 12 buses from Linkker. The first of these has been in real route operation since spring 2016, while the last buses will enter service during autumn 2017 or early in 2018. In total, five different bus routes are planned for the pilot operation.

HSL's strategy is to increase the electric bus fleet to 30% of the total of roughly 1400 by 2025. The procurement of transport services and charging equipment for the first commercial electric bus routes will commence in 2018.

#### **VEHICLE SPECIFICATIONS**

Vehicle Brand	2 x Linkker
Vehicle Model	12+ LE
Vehicle Length	12.8 m
Total passenger capacity	80
Air Conditioning	Yes
Heating	Yes
Opportunity charging	Roof mounted pantograph at the terminal (5 min.)
On-board energy storage capacity	55kWh

#### LINE SPECIFICATIONS

Route number	11
Typology of the line	Suburban
Topography of the line	Flat
Length of the bus line	10.4km
Average distance between stops	385m
Average commercial speed	25km/h
Total daily hours of operation	17h
Total daily hours operated in full electric	17h
Total km driven/vehicle/day	240km

#### CLIMATE

Espoo's climate is classified as warm and temperate, with an average annual temperature of 5.1°C. Rainfall is significant, with an annual average of 638mm. The temperatures are highest on average in July, at around 16.9°C; February has the lowest, around -6.0°C.

# HELSINKI (FI)

HELSINKI REGION TRANSPORT HSL



"The next step we plan is to move forward from the pilot to commercial tendering of the electric bus systems. HSL's strategy is to increase the electric bus fleet to 30% of the total fleet of roughly 1400 buses by 2025."

Vehicles: 6 x 12.8m Linkker 12+ LE

**Charging:** Fast-charging at the terminal and selected bus stops

**Line:** 23, 51 and 55

Total operation time/day: 20h, 19h and 19h respectively

Duration: April 2016 - Jun 2020

Nature of experience: Pilot

Funding: PTA, city of Helsinki, national



Linkker 12+ LE

#### **DESCRIPTION**

Helsinki Region Transport (HSL) has launched a pre-commercial pilot project, 'ePELI', involving operation of 12 fully electric buses and their fast-charging opportunity systems. The objective of the project is to be ready to move to commercial tenders for electric bus systems and services when commencing roll-out according to the HSL strategy in the near future. For the pilot, HSL has directly procured 12 buses from Linkker. The first of these has been in real route operation since spring 2016, while the last buses will enter service during autumn 2017 or early in 2018. In total, five different bus routes are planned for the pilot operation.

HSL's strategy is to increase the electric bus fleet to 30% of the total of roughly 1400 by 2025. The procurement of transport services and charging equipment for the first commercial electric bus routes will commence in 2018.

#### **VEHICLE SPECIFICATIONS**

Vehicle Brand	6 x Linkker (4 more to come)
Vehicle Model	12+ LE
Vehicle Length	12.8 m
Total passenger capacity	80
Air Conditioning	Yes
Heating	Yes
Opportunity charging	Roof-mounted pantograph at the terminal and selected bus stops (5min.)
On-board energy storage capacity	55kWh

#### LINE SPECIFICATIONS

Route number	23	51	55
Typology of the line	City centre	City centre	City centre
Topography of the line	Moderate	Moderate	Moderate
Length of the bus line	9.1km	18km	8.9km
Average distance between stops	380m	370 m	400m
Average commercial speed	18km/h	21km/h	21km/h
Total daily hours of operation	20h	19h	19h
Total daily hours operated in full electric	20h	19h	19h
Total km driven/vehicle/day	244km	N/A	245km

#### CLIMATE

In Helsinki, the climate is cold and temperate with an average annual temperature of 5.1°C. The city has a significant amount of rainfall during the year, which averages 650mm. The warmest month of the year is July, with an average temperature of 17.0°C; February is the coldest, at -5.8°C.

# TAMPERE (FI)

TAMPEREEN KAUPUNKILIIKENNE



"Our main challenge has been defining new responsibilities for all parties in practical day-to-day issues. Electric buses do not fully fit into the organisational form created for diesel bus operations. The maintenance of opportunity charging stations as a new and crucial element of system needs particular emphasis."

**Vehicles:** 4 x 12m Solaris Urbino 12 electric

**Charging:** Fast-charging at the terminal, slow-charging at the

Line: 2

Total operation time/day: 16.8h

**Duration:** From Dec 2016 and

ongoing

**Nature of experience:** Regular operation

Funding: City and national



Solaris Urbino 12 electric

#### **DESCRIPTION**

City bus line number 2 in Tampere has operated solely with fully electric buses since the beginning of 2017. Open public procurement process of buses and charging station was carried out during autumn 2015. The objective of this full-scale commercial pilot is to evaluate the local technical and economic constraints involved in fully electric bus operations.

#### VEHICLE SPECIFICATIONS

Vehicle Brand	12 x Solaris
Vehicle Model	Urbino 12 electric
Vehicle Length	12m
Total passenger capacity	70
Air Conditioning	Yes
Heating	Yes
Opportunity charging	Roof mounted pantograph at the terminal (4min.)
Overnight charging	Plug at the depot (1-2h)
On-board energy storage capacity	70kWh

#### LINE SPECIFICATIONS

Route number	2
Typology of the line	City centre
Topography of the line	Moderate
Length of the bus line	4.4km
Average distance between stops	336m
Average commercial speed	13.58km/h
Total daily hours of operation	16.8h
Total daily hours operated in full electric	16.8h
Total km driven/vehicle/day	190km

#### **CLIMATE**

The climate in Tampere is cold and temperate, with an average annual temperature of 3.7°C. Rainfall averages 576mm annually. The warmest month of the year is July, with an average temperature of 16.0°C. The lowest average temperatures, of around -8.2°C, are in February.

# TURKU (FI)

TURKU REGION TRAFFIC FÖLI



"One of our biggest challenges has been to have reliable charging available all the time, and we successfully overcome it.

Now we want to investigate how electric vehicles could be used on other lines."

**Vehicles:** 6 x 12.8m Linkker 12+ LE

**Charging:** Fast-charging at the terminal, slow-charging at the depot

Line: 1

Total operation time/day: 18h

**Duration:** Since Oct 2016 until

2023 or later

**Nature of experience:** Procurement

Funding: Self-funded, city, national



Linkker 12+ LE

#### **DESCRIPTION**

Objective is to collect knowledge from electric bus operation in practice, understand electric bus operation as a system and to improve operating models for further electric bus lines. Passengers' feedback has been positive as most of the passengers appreciate lower noise, lower energy consumption and reduced emissions.

#### **VEHICLE SPECIFICATIONS**

Vehicle Brand	6 x Linkker
Vehicle Model	12+ LE
Vehicle Length	12.8m
Total passenger capacity	47
Air Conditioning	Yes
Heating	Yes
Opportunity charging	Pantograph with a descending arm at both terminals (5min)
Overnight charging	Plug at the depot (4h)
On-board energy storage capacity	55kWh

#### LINE SPECIFICATIONS

Route number	1
Typology of the line	City centre
Topography of the line	Flat
Length of the bus line	12.4km
Average distance between stops	300m
Average commercial speed	20km/h
Total daily hours of operation	19h
Total daily hours operated in full electric	19h
Total km driven/vehicle/day	350km

#### **CLIMATE**

The climate is cold and temperate in Turku. The average annual temperature is 5.2°C. The rainfall averages 670mm. The warmest month of the year is July, with an average temperature of 17.0°C. The lowest average temperatures in the year occur in February, when it is around -5.7°C.

# GAILLAC (FR)

**SAFRA** 



"Given the potential of the area, we believe that the area of Gaillac will be increasing and therefore the presence of the public transport is crucial. We want it to be sustainable to respect the surrounding wineyards."

**Vehicles:** 1 x 10.5m Safra Businova Midibus

Charging: Slow-charging at the

depot

Line: D9<u>8</u>8

Total operation time/day: 8.5h

**Duration:** April 2016 – Dec 2017

Nature of experience:

**Funding:** City level funded, local authority (other than city) funding



Safra Businova Midibus

#### **DESCRIPTION**

Gaillac is a small town where Businova is used in a commercial operation as a Bus with a High Level of Services (BHLS). The demonstration period was used for the development of the bus, as of April 2017 the bus will be part of the public transport fleet.

#### **VEHICLE SPECIFICATIONS**

Vehicle Brand	1 x Safra
Vehicle Model	Businova Midibus
Vehicle Length	10.5 m
Total passenger capacity	53
Air Conditioning	Yes
Heating	Yes
Overnight charging	Plug at the depot (5-6h)
On-board energy storage capacity	135kWh

#### LINE SPECIFICATIONS

Route number	D988
Typology of the line	City centre, suburban area
Topography of the line	Moderate
Length of the bus line	10km
Average commercial speed	12km/h
Total daily hours of operation	8.5h
Total daily hours operated in full electric	6h
Total km driven/vehicle/day	100km

#### **CLIMATE**

Gaillac's climate is classified as warm and temperate. The rainfall is significant, with the annual average of 732mm. The temperature here averages 13.1°C. The temperatures are highest on average in July, at around 21.2 °C. At 5.0 °C on average, January is the coldest month of the year.

### **GRENOBLE (FR)**

SYNDICAT MIXTE DES TRANSPORTS EN COMMUN



"Before writing the tender specifications, we decided to experiment with a few vehicles from different manufacturers in order to test them in real conditions."

#### **DESCRIPTION**

SMTC experimented with four electric buses between October 2016 and February 2017 to test the reliability and the autonomy of these vehicles and their potential in achieving the goal of eliminating diesel from the bus fleet by 2021.

**Vehicles:** 1 x 12m Yutong E12LF

**Charging:** Slow-charging at the depot

**Line:** C3/C4

Total operation time/day: 7h Duration: Oct 2016-Fev 2017

Nature of experience: Regular operation

Funding: Local authority

Vehicles: 1 x 12m IRIZAR i2e

Charging: Slow-charging at the depot

Line: P16

Total operation time/day: 7h

Duration: Nov 2016 - Dec 2016

Nature of experience: Demonstration

Funding: Local authority

**Vehicles:** 1 x 12m Heuliez GX 337 ELEC **Charging:** Slow-charging at the depot

Lines: C3/C4

Total operation time/day: 7h Duration: Jan 2017 - March 2017

Nature of experience: Regular operation

Funding: Local authority

**Vehicles:** 1 x 12m Solaris Urbino 12 **Charging:** Slow-charging at the depot

Line: P16

Total operation time/day: 7h Duration: Dec 2016 - Feb 2017

Nature of experience: Regular operation

Funding: Local authority



Yutong E12LF



Irizar i2e



Heuliez GX 337 ELEC

# **GRENOBLE (FR)**





#### **VEHICLE SPECIFICATIONS**

Vehicle Brand	1 x Yutong	1 x Solaris	1 x IRIZAR	1 x Heuliez
Vehicle Model	E12LF	Urbino 12 electric	i2e	GX 337 ELEC
Vehicle Length	12m	12m	12m	12m
Total passenger capacity	92	70	66	92
Air Conditioning	Yes	No	No	No
Heating	Yes	Yes	Yes	Yes
Overnight charging	Plug at the depot (5-6h)	Plug at the depot (5-6h)	Plug at the depot (5-6h)	Plug at the depot (5-6h)
On-board energy storage capacity	230kWh	240kWh	376kWh	199kWh

#### LINE SPECIFICATIONS

Route number	C3/C4	P16
Typology of the line	Mixed	Mixed
Topography of the line	Flat	Hilly
Length of the bus line	5.5-6.5km	13.5km
Average distance between stops	319-386m	330 m
Average commercial speed	14.5km/h	16.8km/h
Total daily hours of operation	7h	7h
Total daily hours operated in full electric	7h	7h
Total km driven/vehicle/day	78-155km	78-116km

#### **CLIMATE**

Grenoble's climate is classified as warm and temperate with an average annual temperature of 11.2°C. Around 856mm of precipitation falls annually. The temperatures are highest on average in July, at around 20.2°C, lowest in January, at around 1.7°C.

### MARSEILLE (FR)

Régie des Transports de Marseille



"Our biggest challenges were to adapt the power supply at the depot and to respond to the commercial environment. The outcome is a fully electric line, thanks to which we can see the behaviour of the vehicle during real commercial conditions as well as the behaviour of the electrical grid when we connect the whole fleet for charging."

Vehicles: 6 x 12m Irizar i2e

Charging: Slow-charging at the

depot

**Line:** 82

Total operation time/day: 14-16h

**Duration:** Dec 2015 - Dec 2016

Nature of experience: Pilot

Funding: Self-funded



### CLIMATE

#### **DESCRIPTION**

With the city council's decision to electrify transport and become carbon neutral by 2040, this is a pilot of six electric buses to gain experience of electric buses, with the aim of procuring electric buses in future tenders for bus operation. At the same time, this is a real procurement for the operation of bus line 1 and the buses will be operating the whole line for the whole contract period (7+3 years).

#### **VEHICLE SPECIFICATIONS**

Vehicle Brand	6 x Irizar
Vehicle Model	i2e
Vehicle Length	12m
Total passenger capacity	64
Air Conditioning	Yes
Heating	Yes
Overnight charging	Slow plug-in charging at the depot (5-7h)
On-board energy storage capacity	339kWh

#### LINE SPECIFICATIONS

Route number	82
Typology of the line	City centre
Topography of the line	Moderate
Length of the bus line	5.5km
Average commercial speed	10km
Total daily hours of operation	14-16h
Total daily hours operated in full electric	14-16h
Total km driven/vehicle/day	141km

Marseille has a Mediterranean climate with mild, humid winters and warm, mostly dry summers. In January, the average temperature is around 12°C; in July, it is around 29°C. Marseille is also one of the driest major cities in Europe, with only 512mm of precipitation annually.

### NICE AIRPORT (FR)

TRANSDEV FRANCE



**Vehicle:** 1 x 12m Heuliez Bus GX 337 ELEC

**Charging:** Fast-charging at the bus stops, slow-charging at the depot

Line: Airport shuttle

Total operation time/day: 9h

Duration: Nov 2014-May 2016

Nature of experience: Test

Funding: National (ADEME)



Heuilez BUS GX 337 ELEC

#### **DESCRIPTION**

Nice Airport is testing one electric bus in normal operation alongside conventional buses. The aim is to validate the feasibility of an ultra-fast charging system.

#### **VEHICLE SPECIFICATIONS**

Vehicle Brand	1 x Heuliez
Vehicle Model	Bus GX 337 ELEC
Vehicle Length	12m
Total passenger capacity	107
Air Conditioning	Yes
Heating	Yes
Opportunity charging	Articulated arm at bus stops (20sec)
Overnight charging	Onboard charger (2h)
On-board energy storage capacity	1.2kWh supercapacitor on board

#### LINE SPECIFICATIONS

Route number	Airport shuttle
Typology of the line	Airport shuttle
Topography of the line	Flat
Length of the bus line	3.9km
Average commercial speed	18km/h
Total daily hours of operation	9h
Total daily hours operated in full electric	9h
Total km driven/vehicle/day	200km

#### **CLIMATE**

Nice's climate is classified as warm and temperate. The average annual rainfall is 811mm. The average annual temperature is 14.8°C. Temperatures are highest on average in July, at around 22.3°C. The lowest average temperatures in the year occur in January, when it is around 8.0°C.

### PARIS (FR)

RÉGIE AUTONOME DES TRANSPORTS PARISIENS ILE-DE-FRANCE MOBILITÉS





"By 2025, Île-de-France Mobilités and RATP plan to roll out a 100% eco-friendly bus fleet, including electric and biogas buses, in the most polluted urban areas of the Île-de-France region. With the Grand Paris des Bus programme of Île-de-France Mobilités and the bus2025 programme by RATP, Île-de-France Mobilités and RATP will fully engage in the energy transition phase for the bus fleet and completely transform its bus depots."

**Vehicles:** 23 x 12m Bluebus 12m

Charging: Slow-charging at the

depot

**Line:** 341

Total operation time/day: 14h

**Duration:** Since May 2016 and

ongoing

Nature of experience: Regular

operation

Funding: Self-funded, local

authority



Bluebus 12m

#### **DESCRIPTION**

The buses were purchased as part of the Grand Paris des Bus Île-de-France Mobilités programme and RATP's bus2025 programme, which promise a complete transformation of the bus fleet in the Paris region to clean buses (hybrid, electric, biogas). The objectives are to test the batteries (battery life) and the drivetrain and also to analyse how the line's operations and maintenance are affected. The buses operate in the north-west of Paris all year round, Monday to Friday, from 07:00 to 20:30. The line carries more than 8,800 passengers per day. The early feedback from passengers and drivers is very positive.

#### **VEHICLE SPECIFICATIONS**

Vehicle Brand	23 x Bluebus
Vehicle Model	12m
Vehicle Length	12m
Total passenger capacity	92
Air Conditioning	No
Heating	Yes
Overnight charging	Plug at the depot (5h)
On-board energy storage capacity	240kWh

#### LINE SPECIFICATIONS

Route number	341
Typology of the line	Mixed
Topography of the line	Moderate
Length of the bus line	10 km
Average commercial speed	10km/h
Total daily hours of operation	14h
Total daily hours operated in full electric	14h
Total km driven/vehicle/day	180km

#### **CLIMATE**

The climate is mild, and generally warm and temperate. Rainfall in Paris is significant, with an annual average of 637mm. The average annual temperature is 11.3°C. With an average temperature of 19.4°C, July is the hottest month of the year. At 3.3°C on average, January is the coldest month of the year.

# STRASBOURG (FR)

YUTONG



**Vehicles:** 1 x 12m Yutong E12LF

Charging: Slow-charging at the

depot

Line: 10

Total operation time/day: 12h-14h

**Duration:** From 18 to 29 April 2016

**Nature of experience:** Demonstration



Yutong E12LF

#### **VEHICLE SPECIFICATIONS**

Vehicle Brand	1 x Yutong
Vehicle Model	E12LF
Vehicle Length:	12m
Total passenger capacity	77
Air Conditioning	Yes
Heating	Yes
Overnight charging	Plug at the depot (3.5h)
On-board energy storage capacity	295kWh

### LINE SPECIFICATIONS

Route number	10
Typology of the line	City centre
Topography of the line	Moderate
Length of the bus line	6.2km
Average distance between stops	310 m
Average commercial speed	9.2km/h
Total daily hours of operation	12-14h
Total daily hours operated in full electric	12-14h
Total km driven/vehicle/day	110 km

#### **CLIMATE**

Strasbourg's climate is mild, generally warm and temperate with an average annual temperature of 10.1°C. The city has significant rainfall, averaging 657mm annually. The warmest month is July, with an average temperature of 19.2°C; the lowest is January, at around 0.9 °C.

### **VERSAILLES (FR)**

ALSTOM, KEOLIS and ÎLE-DE-FRANCE MOBILITÉS





"This experimentation, alongside the other experiments in the Grand Paris area, will allow the PTA to better evaluate the costs of electric bus systems. Since the APTIS bus has its specific characteristics and introduces major innovations, it is crucial to test it and identify the most relevant and appropriate way to deploy it on bus networks."

**DESCRIPTION** 

Vehicles: 1 x 12m ALSTOM APTIS

Charging: Slow-charging at the

depot

**Line:** 23

Total operation time/day: 6.25h

Duration: Sept 2017 - Sept 2018

Nature of experience:

Demonstration

Funding: Self-funded



ALSTOM APTIS

### charging of

ger experience with low floor, tramway-type doors, driver assistance for improved accessibility at bus stops, increased glass surface, 3 doors, USB charging docks, Wifi, AC, ... Keolis and Alstom under the authority of Ilede-France Mobilités have developed a partnership to test the APTIS bus in operation. The experimentation began in September 2017 and will end in autumn 2018. If the experimentation is successful, it is contemplated to fully deploy the system on line 23.

The Aptis bus operated by Keolis in Versailles provides enhanced passen-

#### **VEHICLE SPECIFICATIONS**

Vehicle Brand	1 x ALSTOM
Vehicle Model	APTIS
Vehicle Length	12m
Total passenger capacity	77
Air Conditioning	Yes
Heating	Yes
Overnight charging	Plug at the depot (6-8h)
On-board energy storage capacity	330kWh

#### LINE SPECIFICATIONS

Route number	23
Typology of the line	Mixed
Topography of the line	Hilly
Length of the bus line	Approx. 12km
Average distance between stops	460 m
Average commercial speed	18-22km/h
Total daily hours of operation	6.25h
Total daily hours operated in full electric	6.25h
Total km driven/vehicle/day	90km

#### **CLIMATE**

In Versailles, the climate is warm and temperate, with an average annual temperature of 10.6°C. Around 651mm of precipitation falls annually. The temperatures are highest on average in July, at around 18.4°C. January has the lowest average temperature of 3.0°C.

### AALEN (DE)

OVA - OMNIBUS-VERKEHR AALEN



"Hopefully, in the near future e-buses will be produced in larger numbers, reducing the unit cost. This will have a substantial impact, making the purchase of these vehicles more attractive and less expensive."

Vehicles: 1 x 12m SILEO S12

Charging: Slow-charging at the

depot

Line: Different

Total operation time/day: 9h

**Duration:** Dec 2016 - Dec 2024

Nature of experience: Regular

operation

Funding: Self-funded, regional



Sileo S12

#### **DESCRIPTION**

Our goal is to see whether an electric bus can perform well in our environment. We want to learn how to operate electric buses. We want to be prepared for the future.

#### **VEHICLE SPECIFICATIONS**

Vehicle Brand	1 x SILEO
Vehicle Model	S12
Vehicle Length	12m
Total passenger capacity	76
Air Conditioning	Yes
Heating	Yes
Overnight charging	Plug at the depot (6h)
On-board energy storage capacity	230kWh

#### LINE SPECIFICATIONS .

Route number	Different
Typology of the line	Mixed
Topography of the line	Hilly
Average distance between stops	500m
Average commercial speed	22km/h
Total daily hours of operation	9h
Total daily hours operated in full electric	9h
Total km driven/vehicle/day	200km

#### **CLIMATE**

Aalen's climate is classified as warm and temperate with an average annual temperature of 8.4°C. Around 709mm of precipitation falls annually. The temperatures are highest on average in July, at around 17.3°C; January has the lowest, around -1.1°C.

### BAD LANGENSALZA (DE)

VERBAND DEUTSCHER VERKEHRSUNTERNEHMEN



**Vehicle:** 1 x 10.7m Bozankaya Sileo S10

Charging: Slow-charging at the

Line: 16

Total operation time/day: 12h

Duration: June 2016-June 2020

Nature of experience: Pilot

Funding: City, local authority,

#### **VEHICLE SPECIFICATIONS**

Vehicle Brand	1 x Bozankaya
Vehicle Model	Sileo S10
Vehicle Length	10.7m
Total passenger capacity	66
Air Conditioning	Yes
Heating	Yes
Overnight charging	Plug at the depot (8h)
On-board energy storage capacity	230 KWh

#### LINE SPECIFICATIONS

Route number	16
Typology of the line	Urban
Topography of the line	Moderate
Length of the bus line	4.6km
Average commercial speed	28km/h
Total daily hours of operation	12h
Total daily hours operated in full electric	12h
Total km driven/vehicle/day	200km

#### **CLIMATE**

The climate is mild, and generally warm. There is significant rainfall throughout the year, with precipitation averaging 547mm. The average annual temperature is 8.4°C. With an average temperature of 17.3°C, July is the hottest month of the year. In January, the average temperature is -0.6°C, which is the lowest average temperature of the year.

### BERLIN (DE)

BERLINER VERKEHRSBETRIEBE



"We are proud to have successfully electrified a full line with inductive charging. The fully functioning system was a challenge, but we have delivered."

**Vehicles:** 4 x 12m Solaris Urbino 12 electric

**Charging:** Fast-charging at the terminal and at selected bus stops, slow-charging at the depot

Line: 204

Total operation time/day: 22h

**Duration:** Aug 2015 - Sept 2016 and continued

Nature of experience: Pilot

**Funding:** Local authority, regional, EU



Solaris Urbino 12 electric

#### **DESCRIPTION**

The 'E-Bus Berlin' project is one of about 30 core projects funded by the Federal Ministry of Transport and Digital Infrastructure. Berlin is the first capital in the world to introduce a fully electric line in Germany, operating with four electric buses and inductive opportunity charging at the terminals. The conclusions obtained on the suitability and marketability of ebuses will contribute to a wider strategy regarding overall environmental decarbonisation and nitrogen oxides reduction.

#### **VEHICLE SPECIFICATIONS**

Vehicle Brand	4 x Solaris
Vehicle Model	Urbino 12 electric
Vehicle Length	12m
Total passenger capacity	87
Air Conditioning	Yes
Heating	Yes
Opportunity charging	Induction at terminal, selected bus stops and depot (6-8min)
Overnight charging	Plug at the depot (4h)
On-board energy storage capacity	90kWh

#### LINE SPECIFICATIONS

Route number	204
Typology of the line	City centre
Topography of the line	Flat
Length of the bus line	6km
Average commercial speed	12km/h
Total daily hours of operation	22h
Total daily hours operated in full electric	22h
Total km driven/vehicle/day	168km

#### **CLIMATE**

Berlin has a maritime temperate climate. Summers are warm and sometimes humid, with average daily temperatures of 17-19°C. Winters are cool, with average daily temperatures of 0-2°C. Annual precipitation is 570mm, with moderate rainfall throughout the year.

### BONN (DE)

STADTWERKE BONN VERKEHRS GmbH



"We strive for overnight charging. In terms of the efficacy of this procedure, we are far ahead of other cities."

**Vehicles:** 6 x 12m Bozankaya Sileo S12

**Charging:** Slow-charging at the

**Line:** 607

Total operation time/day: 13h

Duration: Feb 2016-Feb 2028

Nature of experience:

Demonstration

Funding: Self-funded



Bozankaya Sileo S12

#### **DESCRIPTION**

The demonstration in the city of Bonn focuses on 12m battery buses, which operate on different lines in order to gain a comprehensive overview of the operational possibilities. The overall objective of the demonstration is to evaluate both the feasibility of the operation of 12m battery buses and their technical suitability, not least in combination with the charging infrastructure. Recharging takes place at the Bonn-Friesdorf bus depot. We will use the experience of the project to take a decision in 2017 on adopting ebuses across the entire bus network, particularly against the background of sustainability in Bonn and the wider region.

#### **VEHICLE SPECIFICATIONS**

Vehicle Brand	6 x Bozankaya Sileo
Vehicle Model	S12
Vehicle Length	12m
Total passenger capacity	80
Air Conditioning	Yes
Heating	Yes
Overnight charging	Plug at the depot (5.5h)
On-board energy storage capacity	230kWh

#### LINE SPECIFICATIONS

Route number	607
Typology of the line	City centre
Topography of the line	Moderate
Length of the bus line	17.2km
Average commercial speed	15km/h
Total daily hours of operation	13h
Total daily hours operated in full electric	13h
Total km driven/vehicle/day	200km

#### **CLIMATE**

Bonn's climate is classified as warm and temperate. The city has significant rainfall, with an annual average of 742mm. The average annual temperature in Bonn is 10.0 °C. The temperatures are highest on average in July, at around 18.1 °C. January is the coldest month, with temperatures averaging 2.0 °C.

### BRAUNSCHWEIG (DE)

VERBAND DEUTSCHER VERKEHRSUNTERNEHMEN BRAUNSCHWEIGER VERKEHRS GMBH





**Vehicles:** 1 x 12m Solaris Urbino 12 electric; 4 x 18m Solaris Urbino 18 electric

**Charging:** Fast-charging at the terminal and at selected bus stops

Line: 1

Total operation time/day: 18h

**Duration:** Since March 2014 and onaoina

**Nature of experience:** Research project

**Funding:** Self-funded, city, local authority, regional, national

#### **DESCRIPTION**

Within an EMIL (electro mobility by inductive charging) project, an electric powered 12m and 18m buses run with passengers on the 12km M19 bus route. The vehicles use high-power wireless (inductive) charging. The daily service runs with virtually no disturbance or problems. The buses replaced most of the diesel-powered buses on this specific line.

#### **VEHICLE SPECIFICATIONS**

Vehicle Brand	1 x Solaris	4 x Solaris
Vehicle Model	Urbino 12 electric	Urbino 18 electric
Vehicle Length	12m	18 m
Total passenger capacity	78	123
Air Conditioning	Yes	Yes
Heating	Yes	Yes
Opportunity charging	Induction at the term selected bus stops (	, ,
On-board energy storage capacity	60kWh	90kWh

#### LINE SPECIFICATIONS

Route number	1
Typology of the line	City centre
Topography of the line	Moderate
Length of the bus line	12km
Average commercial speed	23km/h
Total daily hours of operation	18h
Total daily hours operated in full electric	18h
Total km driven/vehicle/day	250km

#### **CLIMATE**

Braunschweig falls climatically into the north temperate zone of central Europe. The average annual temperature is 8°C. The warmest month is August, with an average temperature of 19.5°C. The coolest month is January, with an average temperature of 0°C.

## BREMEN (DE)

BREMER STRAßENBAHN AG



**Vehicle:** 1 x 12m Bozankaya Sileo S12

**Charging:** Slow-charging at the depot

Line: 29/52 (two combined full

Total operation time/day: 10.5h

**Duration:** Aug 2016-Aug 2019

Nature of experience: Pilot

**Funding:** Self-funded, local authority, EU (H2020 project ELIPTIC)



Bozankaya Sileo S12

#### **DESCRIPTION**

The Bremer Straßenbahn AG (BSAG) is testing (over a period of three years) one standard 12m bus in regular operation. It is equipped with low-floor technology, ticket vending machines and air conditioning to maintain the usual standard for urban buses operated by BSAG.

An overall dissemination strategy is under way, in which the electromobility strategy of BSAG will be conveyed to the citizens and stakeholders of Bremen.

#### **VEHICLE SPECIFICATIONS**

Vehicle Brand	1 x Bozankaya Sileo
Vehicle Model	S12
Vehicle Length	12m
Total passenger capacity	79
Air Conditioning	Yes
Heating	Yes
Overnight charging	Plug at the depot (2h)
On-board energy storage capacity	230kWh

#### LINE SPECIFICATIONS

Route number	Combination of two lines 29 and 52
Typology of the line	City area, outside the city centre
Topography of the line	Flat
Length of the bus line	30 km
Average commercial speed	21km/h
Total daily hours of operation	10.5h/day
Total daily hours operated in full electric	10.5h/day
Total km driven/vehicle/day	300km

#### **CLIMATE**

Bremen has a moderate maritime climate. The annual average temperature is 9.2°C, with an average of 17.4°C in July and 1.4°C in January. The city receives on average 671.3mm of precipitation per year.

### COLOGNE (DE)

KOELNER VERKEHRS - BETRIEBE



"Electromobility is still in the early stages of its development. Many technical specifications of the data sheet had to be developed during our one-year test phase. Additionally, employees had to learn how to use the new technology. The challenge of this project was to ensure successful ebus operation in Cologne by using a new technology, with the target of achieving customer service quality on a par with that of conventional diesel buses."

**Vehicles:** 8 x 18.1m VDL Citea

SLFA-180 Electric

**Charging:** Fast-charging at the terminal and at selected bus stops; slow-charging at the depot

**Line:** 133

Total operation time/day: 18h

Duration: Oct 2015-Dec 2016

Nature of experience: Test

Funding: Self-funded, regional



VDL Citea SLFA-180 Electric

#### **DESCRIPTION**

As a part of the 'Köln mobil 2025' strategy, KVB purchased eight VDL Citea SLFA electric buses and is currently testing the vehicles on a route from the city centre to suburban areas. Following the test, the buses will continue to operate on the same route.

#### **VEHICLE SPECIFICATIONS**

Vehicle Brand	8 x VDL
Vehicle Model	Citea SLFA-180 Electric
Vehicle Length	18.1m
Total passenger capacity	139
Air Conditioning	Yes
Heating	Yes
Opportunity charging	Pantograph at the terminal and selected bus stops (8-15min)
Overnight charging	Pantograph at the depot (5-7h)
On-board energy storage capacity	123kWh

#### LINE SPECIFICATIONS

Route number	133
Typology of the line	City centre to suburban areas
Topography of the line	Flat
Length of the bus line	6.7-7.0 km
Average commercial speed	16-18km/h
Total daily hours of operation	18h
Total daily hours operated in full electric	18h
Total km driven/vehicle/day	120 km

#### **CLIMATE**

Cologne is one of the warmest cities in Germany, with relatively mild winters and warm summers. Its average annual temperature is 10.3°C. In January, the mean temperature is 2.6°C, while the mean temperature in July is 18.8°C. Precipitation is spread evenly throughout the year.

### DRESDEN (DE)

DRESDNER VERKEHRSBETRIEBE AG



"We plan a future bus system for Dresden with electric drive, a combined depot and line loading concept. Together with the 'TU Dresden', DVB has undertaken investigations that show particular articulated bus routes with the highest potential for ecological improvements."

**Vehicles:** 1 x 12m Solaris Urbino

12 electric

**Charging:** Fast-charging at the terminal, slow-charging at the

depot

**Line:** 79

Total operation time/day: 16h

**Duration:** From June 2015 and

ongoing

Nature of experience: Regular

operation

Funding: National



Solaris Urbino 12 electric

#### **DESCRIPTION**

In 2011, the federal government decided to support electric mobility. This has been undertaken through a publicity programme called the 'Electric Mobility Showcase', which integrates the technologies into large scale demonstration and pilot plans in four selected regions. Through cooperation between science, industry, operator and central government, innovative elements of electric mobility will be developed. The DVB project 'Electric Bus Line 79' is one of 40 projects supported in the showcase region Bavaria-Saxony "Electromobility Connects". Line 79 is one of the shortest lines in the DVB network is at 5.2km. It is ideal for testing electric buses and was the first e-bus line in Saxony Sachsen in 2015.

#### **VEHICLE SPECIFICATIONS**

Vehicle Brand	1 x Solaris
Vehicle Model	Urbino 12 electric
Vehicle Length	12m
Total passenger capacity	70
Air Conditioning	No
Heating	Yes
Opportunity charging	Pantograph with a descending arm at the terminal (4 minutes)
Overnight charging	Plug at the depot (6h)
On-board energy storage capacity	200kWh

#### LINE SPECIFICATIONS

Route number	79
Typology of the line	Suburban
Topography of the line	Flat
Length of the bus line	5.2km
Average distance between stops	346m
Average commercial speed	19.5km/h
Total daily hours of operation	16h
Total daily hours operated in full electric	16h
Total km driven/vehicle/day	240km

#### **CLIMATE**

Dresden's climate is classified as warm and temperate with an average annual temperature of 9.0 °C. Rainfall is significant, with an annual average of 592mm. The temperatures are highest on average in July, at around 18.4 °C; January has the lowest, at -0.8 °C.

### EBERSWALDE (DE)

VERBAND DEUTSCHER VERKEHRSUNTERNEHMEN



**Vehicle:** 1 x 18m Solaris Trollino 18

**Charging:** Fast-charging at the terminal/depot and en route

Line: 4

Total operation time/day: 18h

**Duration:** Since May 2014 and

Nature of experience: Test

**Funding:** Self-funded, national, EU (ELIPTIC)



Solaris Trollino 18

#### **DESCRIPTION**

The battery trolleybus operating in Eberswalde is the first vehicle of its kind in Europe. The target for the operator is to expand the wireless operation area in the city. The plan is then to acquire the next generation of battery trolleybus.

#### **VEHICLE SPECIFICATIONS**

Vehicle Brand	1 x Solaris
Vehicle Model	Trollino 18
Vehicle Length	18 m
Total passenger capacity	146
Air Conditioning	Yes
Heating	Yes
Opportunity charging	Connecting poles at the depot (22min) and overhead wires via connecting poles en route
On-board energy storage capacity	72kWh

#### LINE SPECIFICATIONS

Route number	4
Typology of the line	Suburban area
Topography of the line	Moderate
Length of the bus line	18km
Average commercial speed	24km/h
Total daily hours of operation	18h
Total daily hours operated in full electric	18h
Total km driven/vehicle/day	250km

#### **CLIMATE**

The climate is mild, and generally warm and temperate. Eberswalde is a city with significant rainfall, and the annual average is 546mm. The average annual temperature is 8.9°C. With an average temperature of 18.4°C, July is the hottest month of the year. January is the coldest month, with temperatures averaging -1.1°C.

### HAMBURG (DE)

VERBAND DEUTSCHER VERKEHRSUNTERNEHMEN HAMBURGER HOCHBAHN AG





"The biggest challenge is to increase the operating distances of the buses in order to ensure a similar productivity as compared to conventional buses."

**Vehicles:** 3 x 12m Solaris Urbino 12 electric, 3 x 12m Volvo 7900 Flectric

**Charging:** fast charging at the terminal, slow charging at the depot

**Line:** 109

Total operation time/day: 20h

**Duration:** Dec 2014 - Jan 2020

Nature of experience: Regular operation

Funding: National funding



Volvo 7900 electric



Solaris Urbino 12 electric

#### **DESCRIPTION**

Within a period of only ten to fifteen years, HOCHBAHN will have switched over its bus fleet, comprising some 1,000 vehicles, entirely to zero emission drives. In order to provide higher incentives and investment security for the vehicle manufacturers and to speed up the development of zero emission buses with innovative propulsion systems for regular services, HOCHBAHN has launched a joint procurement initiative together with public transport operators in Berlin, Cologne, Düsseldorf, Stuttgart, Munich and Darmstadt. Together, the companies are currently working on reaching a common definition of suitable concepts.

#### **VEHICLE SPECIFICATIONS**

Vehicle Brand	3 x Solaris	3 x Volvo
Vehicle Model	Urbino 12 electric	7900 Electric
Vehicle Length	12m	12m
Total passenger capacity	71	75
Air Conditioning	Yes	Yes
Heating	Yes	Yes
Opportunity charging	Pantograph with a descending arm at the terminal (3.5min)	Pantograph with a descending arm at the terminal (8min)
Overnight charging	Plug at the depot (2h)	Plug at the depot (3-6h)
On-board energy storage capacity	100kWh	19 kWh

#### LINE SPECIFICATIONS

Route number	109
Typology of the line	City centre
Topography of the line	Flat
Length of the bus line	10km
Average commercial speed	18km/h
Total daily hours of operation	20h
Total daily hours operated in full electric	20h
Total km driven/vehicle/day	40-250km

#### **CLIMATE**

The climate is mild and generally warm. The rainfall in Hamburg is significant with an annual average of 738 mm. The average annual temperature is  $8.5\,^{\circ}$ C. At an average temperature of 17.3  $^{\circ}$ C, July is the hottest month of the year. At -0.2 $^{\circ}$ C on average, January is the coldest month of the year.

### HANOVER (DE)

ÜSTRA HANNOVERISCHE VERKEHRSBETRIEBE AG



"Compared to other cities, we operate on a very demanding line: inner city, frequent stops, just one terminus (Ring-line) only one recharging-point and a short layover time. We were able to replace conventional buses on this line without any change to the schedule, showing that the same concept can be adopted on all other urban bus lines in Üstra."

**Vehicles:** 3 x 12m Solaris Urbino 12 electric

**Charging:** Fast-charging at the depot, slow-charging at the

Line: 100/20<u>0</u>

Total operation time/day: Approx. 20h

**Duration:** From April 2016 and ongoing

**Nature of experience:** Regular operation

Funding: National



### CLIMATE

#### **DESCRIPTION**

The battery electric buses are in regular service on one of the most demanding lines in Hanover. This offers a real test to demonstrate their feasibility. The buses are recharged within the regular layover time at the terminus. The overall goal: the electric bus should show its ability to replace diesel buses without any adjustments to the number of vehicles, the number of drivers or to the schedule. To date, experience and feedback from drivers and passengers have been very positive.

#### **VEHICLE SPECIFICATIONS**

Vehicle Brand	3 x Solaris
Vehicle Model	Urbino 12 electric
Vehicle Length	12m
Total passenger capacity	73
Air Conditioning	No
Heating	Yes
Opportunity charging	Roof mounted pantograph at the depot (4-6 min.)
Overnight charging	Plug and roof mounted pantograph
On-board energy storage capacity	125kWh

#### LINE SPECIFICATIONS

Route number	100/200
Typology of the line	City centre
Topography of the line	Moderate
Length of the bus line	16km
Average distance between stops	390 m
Average commercial speed	18km/h
Total daily hours of operation	Approx. 17h
Total daily hours operated in full electric	Approx. 17h
Total km driven/vehicle/day	300km

Hannover's climate is classified as warm and temperate with an average annual temperature of 8.8°C. Around 666mm of precipitation falls annually. On average, the temperatures are highest in July, at around 17.1°C, lowest in January, at around 0.3°C.

### LEIPZIG (DE)

LEIPZIGER VERKEHRSBETRIEBE GMBH



"Our greatest challenge has been the technical implementation of installing the charging station with connection to the urban power supply system at the terminal bus stop in Leipzig/Connewitz. In the near future, we want to convert our entire fleet (approx. 160 buses) to e-buses. An external partner is preparing a feasibility study and the first results should be available at the end of 2017."

**Vehicles:** 1 x 12m Göppel

Go4City G58

**Charging:** Fast-charging at the terminal, slow-charging at the

depot

**Line:** 89

Total operation time/day: 8.5h

**Duration:** From March 2015 and

ongoing

Nature of experience: Pilot

Funding: Self-funded



Göppel Go4City G58

#### **DESCRIPTION**

The application of the first battery coach of the Leipzig Transport Services is a common research plan with Fraunhofer Institute of Traffic and Infrastructure System, Dresden. A principal objective of this fest Company is to collect the experience with the energy supply from 600 streetcars energy supply network. The fest Company by the first battery coach is continued first until the end of June 2018 on line 89.

#### **VEHICLE SPECIFICATIONS**

Vehicle Brand	1 x Göppel
Vehicle Model	Go4City G58
Vehicle Length	12m
Total passenger capacity	58
Air Conditioning	No
Heating	Yes
Opportunity charging	Roof mounted pantograph at the terminal (approx. 12 minutes)
Overnight charging	Plug at the depot (4-10h)
On-board energy storage capacity	86kWh

#### LINE SPECIFICATIONS

Route number	89
Typology of the line	City centre/metropolitan area
Topography of the line	Flat
Length of the bus line	A-B 5km, B-A 5.7km
Average distance between stops	A-B 318m, B-A 341m
Average commercial speed	14-18km/h
Total daily hours of operation	8.5h
Total daily hours operated in full electric	8.5h
Total km driven/vehicle/day	80km

#### **CLIMATE**

Leipzig's climate is warm and temperate with an average annual temperature of 8.9°C. Rainfall is significant and averages 518mm annually. The temperatures are highest on average in July, at around 18.1°C; January is the coldest month, averaging -0.3°C.

# LÜBECK (DE)

STADTVERKEHR LÜBECK GMBH AND LÜBECK-TRAVEMÜNDER VERKEHRSGESELLSCHAFT





"Having two e-buses in our fleet provides an opportunity to explore new methods of mobility and to see the challenges they pose. The city of Lübeck is oriented to sustainable development, with public transport playing a key role."

Vehicles: 2 x 12m Sileo S12

Charging: Slow-charging at the

depot

**Line:** 21, 33

Total operation time/day:

14-14.5h

**Duration:** From June 2017 and

ongoing

Nature of experience: Regular

operation

Funding: National



Sileo S12

#### **DESCRIPTION**

By operating e-buses, we are seeking to reduce gas emission and the level of noise in the centre of Lübeck. In addition, this also provides an opportunity to test new alternative vehicles in order to create a more rational transport system in the future.

#### **VEHICLE SPECIFICATIONS**

Vehicle Brand	2 x Sileo			
Vehicle Model	S12			
Vehicle Length	12m			
Total passenger capacity	79			
Air Conditioning	No			
Heating	Yes			
Overnight charging	Plug at the depot (4-8h)			
On-board energy storage capacity	260kWh			

#### LINE SPECIFICATIONS

Route number	21	33		
Typology of the line	Mixed	Mixed		
Topography of the line	Flat	Flat		
Length of the bus line	Approx. 12km	25.5km		
Average distance between stops	Approx. 500m	500m		
Average commercial speed	16km/h	Approx. 18km/h		
Total daily hours of operation	14.5h	Approx. 14h		
Total daily hours operated in full electric	14.5h	Approx. 14h		
Total km driven/vehicle/day	186km Mon-Fri, 206km Sat-Sun	Approx. 220km		

#### **CLIMATE**

The climate is warm and temperate in Lübeck, with an average annual temperature of 8.6°C. Rainfall averages 673mm annually. The warmest month of the year is July, with an average temperature of 17.5°C; the lowest are tin February, at around -0.1°C.

### MANNHEIM (DE)

RHEIN-NECKAR-VERKEHR



"The biggest achievement was the successful integration of the charging infrastructure in a sensitive area of the city. In particular, underground facilities had to be installed for various supply lines (pipes for gas, water and electricity)."

**Vehicles:** 2 x 12m Hess SWISS PRIMOVE

**Charging:** Fast-charging at the terminal, selected bus stops and at the depot

**Line:** 63

Total operation time/day: 15h

**Duration:** June 2015 - June 2016, ongoing in normal service

Nature of experience: Pilot

**Funding:** National (Leuchttürme der Elektromobilität)



### CLIMATE

#### **DESCRIPTION**

By operating a line with two fully electric buses and an inductive charging system, RNV is testing their suitability for everyday passenger services. The service on inner-city bus line 63 will enable RNV to determine the conditions under which electric buses can replace the entire diesel bus service on a line. Based on the results of this pilot project, RNV will consider the installation of further electric bus lines. After the end of the trial, the buses will continue to operate on the same route.

#### **VEHICLE SPECIFICATIONS**

Vehicle Brand	2 x Hess
Vehicle Model	Swiss Primove
Vehicle Length	12m
Total passenger capacity	80
Air Conditioning	Yes
Heating	Yes
Opportunity charging	Induction at the terminals and selected bus stops (30sec-4min)
Overnight charging	Induction using energy from tram supply network (14min)
On-board energy storage capacity	60kWh

#### LINE SPECIFICATIONS

Route number	63					
Typology of the line	City centre					
Topography of the line	Moderate					
Length of the bus line	4.5km					
Average commercial speed	13.4km/h					
Total daily hours of operation	15h					
Total daily hours operated in full electric	15h					
Total km driven/vehicle/day	190km					

Mannheim's climate is classified as warm and temperate. The city has significant rainfall and the annual average is 644mm. The average annual temperature is 10.1°C. The temperatures are highest on average in July, at around 19.1°C. January is the coldest month, with temperatures averaging 1.0°C.

## MÜNSTER (DE)

RHEINISCH-WESTFÄLISCHE TECHNISCHE HOCHSCHULE AACHEN



"Introducing electric buses in the city brings positive long-term effects for the environment. Reductions in noise and exhaust gas offer significant improvements for quality of life in Münster."

**Vehicles:** 4 x 12m VDL Citea SLF-120 electric

**Charging:** Fast-charging at the terminal, slow-charging at the depot

Line: 14

Total operation time/day: 14h

**Duration:** Sept 2015-April 2017

**Nature of experience:** Demonstration

Funding: EU (FP7 ZeEUS project)



VDL Citea SLF-120 Electric

#### **DESCRIPTION**

In Münster, five fast-charging electric buses were used to electrify one bus line. Four vehicles are being tested within the ZeEUS project and one complements the electrification of the line. True fast-charging of up to 500kW is a key technology for achieving all-day bus operation. Following the demonstration, the buses will continue to operate on the same line.

#### **VEHICLE SPECIFICATIONS**

Vehicle Brand	4 x VDL
Vehicle Model	Citea SLF-120 Electric
Vehicle Length	12m
Total passenger capacity	80
Air Conditioning	Yes
Heating	Yes
Opportunity charging	Pantograph at the terminal (5min)
Overnight charging	Plug at the depot (3h)
On-board energy storage capacity	62.5kWh

#### LINE SPECIFICATIONS

Route number	14
Typology of the line	City centre
Topography of the line	Flat
Length of the bus line	10 km
Average commercial speed	15km/h
Total daily hours of operation	14h
Total daily hours operated in full electric	14h
Total km driven/vehicle/day	200km

#### **CLIMATE**

In Münster, the climate is warm and temperate. There is a great deal of rainfall, with an annual average of 802mm. The average temperature is 9.2°C. With an average of 17.1°C, July is the warmest month. The lowest average temperatures in the year occur in January, when it is around 1.3°C.

### **OBERHAUSEN (DE)**

STADTWERKE OBERHAUSEN



"The objective of the test has been charging an ebus using tram infrastructure, while bearing in mind the most important aspect – a safe and reliable ebus operation."

**Vehicles:** 2 x 12m Solaris Urbino 12 electric

**Charging:** Fast-charging at selected bus stops, slow-charging at the depot

Lines: 962, 966

**Total operation time/day:** 18.25h and 11.5h respectively

**Duration:** Since Oct 2015 and

**Nature of experience:**Demonstration

**Funding:** Self-funded, regional, EU (ELIPTIC), industry (Energieversorgung Oberhausen)



#### **DESCRIPTION**

In order to reduce dependency on fossil fuels and reduce levels of nitrogen oxide and noise pollution in urban areas, the public transport operator Stadtwerke Oberhausen GmbH (STOAG) electrified two urban lines, 962 and 966. For fast-charging, the existing DC tram infrastructure is used to charge the battery buses in operation. The required charging stations have been built at Oberhausen-Sterkrade train station (line 962) and Neumarkt station (line 966). In Sterkrade the charging energy is taken from the tram catenary and at Neumarkt station the energy is taken from the tram sub-station. Currently, studies are being undertaken to examine the conversion of additional bus lines to electric operation, which can be fed from existing charging stations.

#### **VEHICLE SPECIFICATIONS**

Vehicle Brand	2 x Solaris				
Vehicle Model	Urbino 12 electric				
Vehicle Length	12m				
Total passenger capacity	70				
Air Conditioning	Yes				
Heating	Yes				
Opportunity charging	Pantograph at selected bus stops, using energy from tram supply network (10min)				
Overnight charging	Plug at the depot (5h)				
On-board energy storage capacity	200kWh				

#### LINE SPECIFICATIONS

Route number	962	966		
Typology of the line	City centre	City centre		
Topography of the line	Flat	Flat		
Length of the bus line	15.6km	13.3km		
Average commercial speed	21km/h	21km/h		
Total daily hours of operation	18.25h	11.5h		
Total daily hours operated in full electric	18.25h	11.5h		
Total km driven/vehicle/day	300km	170 km		

#### **CLIMATE**

The climate is warm and temperate. There is a great deal of rainfall in Oberhausen, with an annual average of 813mm. The average annual temperature is 10.0°C. July is the warmest month of the year, averaging 18.1°C. The lowest average temperatures in the year occur in January, when it is around 1.9°C.

### STUTTGART AIRPORT (DE)

STUTTGART AIRPORT



**Vehicles:** 6 x 14m Cobus Industries eCobus 3000

**Charging:** Fast-charging at the

depot

**Lines:** Airport area

Total operation time/day: 17h

Duration: Oct 2015-Dec 2016

Nature of experience: Pilot

Funding: EU



CobusIndustries eCobus 3000

#### **DESCRIPTION**

Stuttgart Airport deployed the first six electric airport buses, type eCobus 3000. Forty percent of its bus fleet has become electric with this step. A full service contract has been signed for eight years. Stuttgart Airport's goal is to fully electrify the bus fleet by 2017, as the results in availability and energy efficiency are very encouraging.

#### **VEHICLE SPECIFICATIONS**

Vehicle Brand	6 x Cobus Industries				
Vehicle Model	eCobus 3000				
Vehicle Length	14m				
Total passenger capacity	120				
Air Conditioning	Yes				
Heating	Yes				
Opportunity charging	Plug at the depot (1.5h)				
On-board energy storage capacity	85kWh				

#### LINE SPECIFICATIONS

Route number	Airport area, airside				
Typology of the line	Airport				
Topography of the line	Flat				
Length of the bus line	Different routes				
Average commercial speed	35km/h				
Total daily hours of operation	17h				
Total daily hours operated in full electric	17h				
Total km driven/vehicle/day	90km				

#### **CLIMATE**

Stuttgart's climate is classified as warm and temperate. The city has significant rainfall, and the annual average is 674mm. The average annual temperature in Stuttgart is 9.3°C. The temperatures are highest on average in July at around 18.0°C. January is the coldest month with temperatures averaging 0.1°C.

## BUDAPEST (HU)

BUDAPESTI KÖZLEKEDÉSI KÖZPONT and BKV Zrt.





"We are operating 20 e-buses which are the first series of Modulo C68e from a Hungarian manufacturer."

**Vehicles:** 20 x 7.98m evopro Modulo C68e

**Charging:** Slow-charging at the

**Lines:** 15, 16A, 39, 102, 115, 116 and 191

Total operation time/day: N/A

**Duration:** From May 2016 and

Nature of experience: Regular Operation

Funding: National

#### **DESCRIPTION**

Budapesti Közlekedési Központ (BKK) is aiming to increase the clean vehicle fleet within the bus sector. This will be achieved, among others, by using electric buses. BKV, the municipality owned urban public transport operator, is running 20 e-buses on daily basis. The investment in these buses has been made using national subsidies generated as a result of sales of the CO<sub>2</sub> quota.

#### **VEHICLE SPECIFICATIONS**

Vehicle Brand	20 x evopro
Vehicle Model	Modulo C68e
Vehicle Length	7.98m
Total passenger capacity	53
Air Conditioning	Yes
Heating	Yes
Overnight charging	Plug at the depot (2.5-3h)
On-board energy storage capacity	141kWh



evopro Modulo C68e

#### LINE SPECIFICATIONS

Route number	15	16 A	39	102	115	116	191
Typology of the line	City centre	City centre	City centre	Feeder line	City centre	City centre	Feeder line
Topography of the line	Flat	Hilly	Hilly	Hilly	Flat	Hilly	Hilly
Length of the bus line	11.3km	1.4km	3.3km	4.5km	10.36km	1.8km	3.2km
Average distance between stops	405m	325m	373m	363m	337m	310 m	461m
Average commercial speed	10.5km/h	9.0 km/h	9.7km/h	9.0 km/h	9.7km/h	9.5km/h	8.9km/h
Total daily hours of operation	N/A						
Total daily hours operated in full electric	N/A						
Total km driven/vehicle/day	148km	125.3km	171.7km	127.4km	148km	125.3km	78.9km

#### CLIMATE

The climate is warm and temperate in Budapest with an annual average of 11.0 °C. It has a significant amount of rainfall -564mm -during the year. The warmest month is July, with an average temperature of 21.2 °C; January has the lowest, at around -0.9 °C.

## SZEGED (HU)

SZEGEDI KÖZLEKEDÉSI KFT.



"As the next step, we would like to lead the provision of clean public transport in Szeged. We can set a good example for citizens and decision-makers, which would inform future expectations for Szeged transportation."

**Vehicles:** 13 x 18.75m Ikarus-

Skoda Tr187.2

Charging: Fast-charging en route

**Lines:** 77A, 10 and 19

Total operation time/day: 18-19h

**Duration:** April 2016-Sept/Oct 2016

Nature of experience:

Demonstration

Funding: EU



Ikarus-Skoda Tr187.2

#### **DESCRIPTION**

In Szeged, we are demonstrating the replacement of diesel bus lines by extending the trolley bus network with trolley-hybrids, without the need for additional infrastructure. In 2013, SZKT purchased battery-equipped trolleybuses for the demonstration. The charging came from the existing catenary network and the battery trolleybuses ran in accumulator mode inbetween the existing and extended network.

#### **VEHICLE SPECIFICATIONS**

Vehicle Brand	13 x Ikarus-Skoda
Vehicle Model	Tr187.2
Vehicle Length	18.75m
Total passenger capacity	125
Air Conditioning	Yes
Heating	Yes
Opportunity charging	Overhead wires via connecting poles en route, plug charging is possible (not used)
On-board energy storage capacity	81kWh

#### LINE SPECIFICATIONS

Route number	77A (with a section without overhead wires)	10	19
Typology of the line	City centre – residential area	City centre and suburban area	City centre and suburban area
Topography of the line	Flat	Flat	Flat
Length of the bus line	13.2km	9.2km	15.8km
Average commercial speed	18km/h	15km/h	17km/h
Total daily hours of operation	18h	19h	18h
Total daily hours operated in full electric	18h	19h	18h
Total km driven/vehicle/day	237km	117km	176km

#### **CLIMATE**

Szeged's climate is classified as warm and temperate. The city has significant rainfall and the annual average is 518mm. The average annual temperature is 10.8°C. Temperatures are highest on average in July, at around 20.8°C. January is the coldest month, with temperatures averaging -1.4°C.

### TEL AVIV (IL)

DAN BUS



"Our next step will be to purchase additional electrical buses, as directed and instructed by the Israel Transportation Regulator."

**Vehicle:** 1 x 12m BYD K9A (Variant of BYD 12m Overseas)

**Charging:** Slow-charging at the

**Lines:** 5, 61, 279

Total operation time/day: 14h

Duration: Aug 2013-Dec 2014

Nature of experience: Pilot

Funding: Self-funded, national



BYD K9A (Variant of BYD 12m Overseas)

#### **DESCRIPTION**

DAN's policy is to operate an alternative energy public transport system in collaboration with the Ministry of Environment and local authorities. The ebus operated mainly in crowded areas and was successfully integrated into the Tel Aviv metropolis. The ebus has a 160km range limit, so the greatest achievement was to find lines that suit that limitation, in order to operate successfully for the entire day.

#### **VEHICLE SPECIFICATIONS**

Vehicle Brand	1 x BYD
Vehicle Model	K9A (Variant of BYD 12m Overseas)
Vehicle Length	12m
Total passenger capacity	58
Air Conditioning	Yes
Heating	No
Overnight charging	Plug at the depot (5h)
On-board energy storage capacity	324kWh

#### LINE SPECIFICATIONS

Route number	5	61	279
Typology of the line	Crowded urban area		
Topography of the line	Flat		
Length of the bus line	18km	38km	23km
Average commercial speed	12km/h	12km/h	12km/h
Total daily hours of operation	14h		
Total daily hours operated in full electric	14h		
Total km driven/vehicle/day	160km		

#### **CLIMATE**

The climate here is mild, and generally warm and temperate. Average annual rainfall amounts to 562mm. The average annual temperature is 20.2°C. With an average temperature of 27.0°C, August is the hottest month of the year. January has the lowest average temperature of the year, at 13.5°C.

## CAGLIARI (IT)

CTM SpA



"Thanks to the existence of a vast and consolidated trolley wire network (39km, three lines), between 2012 and 2016 CTM renewed its entire trolleybus fleet with 32 latest generation vehicles. Six of these have an auxiliary battery system."

**Vehicles:** 2 x 12m Solaris T12; 4 x 12m Kiepe Van Hool A330T

**Charging:** Fast-charging at the terminal and en route

Line: 5 ZeEUS

Total operation time/day: 15-18h

Duration: July 2014-Dec 2017

**Nature of experience:** Demonstration

**Funding:** EU (Jessica, ZeEUS project), Ministry of Environment



Solaris Trollino T12



Van Hool A330T

#### **DESCRIPTION**

CTM was tasked with evaluating the efficiency, reliability and performance of six fully electric ZEV trolleybus during a scheduled service. Additionally, the performance of these vehicles in the stretches without catenary will be compared with those of another ten trolleybuses, equipped with diesel engines and two traditional buses equipped with internal combustion engines. All 18 vehicles travel the line simultaneously under the same operational conditions.

#### **VEHICLE SPECIFICATIONS**

Vehicle Brand	2 x Solaris	4 x Kiepe Van Hool
Vehicle Model	T12	A330T
Vehicle Length	12m	12m
Total passenger capacity	82	86
Air Conditioning	Yes	Yes
Heating	Yes	Yes
Opportunity charging	Overhead wires en route and at the terminal via trolley poles (8-10 min)	
Overnight charging	Trolley poles at the depot (0.2-0.5h), plug available	
On-board energy storage capacity	37kWh	23kWh

#### LINE SPECIFICATIONS

Route number	5 ZeEUS
Typology of the line	Urban area (city centre) and seafront road
Topography of the line	Moderate
Length of the bus line	8.8km (winter configuration) 13.6km (summer configuration)
Average commercial speed	13.3km/h
Average distance between stops	300m
Total daily hours of operation	15-18h
Total daily hours operated in full electric	2-3h (winter configuration) 7-9h (summer configuration)
Total km driven/vehicle/day	180-220km

#### **CLIMATE**

The climate in Cagliari is warm and temperate. The winter months are much wetter than the summer months, with around 419mm of precipitation annually. The average annual temperature is 16.2°C. August is the warmest month of the year, with an average temperature of 24.2°C. January is the coldest month, with temperatures averaging 9.8°C.

## MILAN (IT)

AZIENDA TRASPORTI MILANESI SPA



"We were the first European customers of BYD and we developed the electric three-door bus version in cooperation with BYD, according to EU standards. The greatest achievement has been to obtain the European homologation and the final authorisation for passenger service."

**Vehicles:** 2 x 12m BYD K9 (Variant of BYD 12m Overseas)

**Charging:** Slow-charging at the

Line: 84

Total operation time/day: 10 h

**Duration:** From March 2014 and ongoing

Nature of experience: Regular operation

Funding: Self-funded



BYD K9 (Variant of BYD 12m Overseas)

#### **DESCRIPTION**

Azienda Trasporti Milanesi is inspired by environmental responsibility principles, with a genuine commitment to those new technologies able to reduce emissions, save energy and use renewable energy. Within this context, ATM's plan is to increase the percentage of services powered by electric energy, through the procurement of new electric buses that are charged overnight in depot.

Our experience with this kind of vehicle is encouraging; passengers and drivers appreciate the comfort offered by electric buses, while citizens value the reduced noise and emissions.

#### **VEHICLE SPECIFICATIONS**

Vehicle Brand	2 x BYD
Vehicle Model	K9 (Variant of BYD 12m Overseas)
Vehicle Length	12m
Total passenger capacity	75
Air Conditioning	Yes
Heating	Yes
Overnight charging	Plug at the depot (4-5h)
On-board energy storage capacity	324kWh

#### LINE SPECIFICATIONS

Route number	84
Typology of the line	City centre
Topography of the line	Flat
Length of the bus line	9.41km (A-B), 11.54km (B-A)
Average distance between stops	340 m
Average commercial speed	13.5km/h
Total daily hours of operation	10 h
Total daily hours operated in full electric	10 h
Total km driven/vehicle/day	Approx. 120 km

#### **CLIMATE**

In Milan, the climate is warm and temperate, with an average annual temperature of 13.1°C. Rainfall averages 1013mm annually. The warmest month of the year is July, with an average temperature of 23.8°C. The lowest average temperatures, of around 1.9°C, occur in January.

### TURIN (IT)

**GRUPPO TORINESE TRASPORTI** 



"Our biggest challenge in operating e-buses is vehicle maintenance, which is different from other types of buses. Setting up a correct charging procedure is vital, as well as training the drivers on the specifics of the vehicle, such charging correctly and respecting the scheduled shifts."

**Vehicles:** 20 x 12m BYD K9 (Variant

of BYD 12m Overseas)

**Charging:** Slow-charging at the

depot

**Line:**: 19, CP1 and SE1/2

Total operation time/day: 14h-19h

**Duration:** From Sept 2017 and

ongoing

**Nature of experience:** Regular operation

Funding: Regional



BYD K9 (Variant)

#### **DESCRIPTION**

Gruppo Torinese Trasporti (GTT) has a long history of electric bus service, which started in 2003 with 8m electric buses. In November 2016, GTT purchased 20 high-capacity buses that enlarged the e-bus fleet. These began operations in September 2017 on three lines connecting the city centres with suburban areas. These 12-metre e-buses help reduce air and noise pollution while carrying the same amount of passengers as a standard diesel bus.

#### **VEHICLE SPECIFICATIONS**

Vehicle Brand	20 x BYD
Vehicle Model	K9 (Variant of BYD 12m Overseas)
Vehicle Length	12m
Total passenger capacity	83
Air Conditioning	Yes
Heating	Yes (diesel)
Overnight charging	Plug at the depot (5h)
On-board energy storage capacity	324kWh

#### LINE SPECIFICATIONS

Route number	19	CP1	SE1/2
Typology of the line	City centre	Suburban	Suburban
Topography of the line	Flat	Flat	Flat
Length of the bus line	6km	10 km	7.5km
Average distance between stops	340m	386m	403m
Average commercial speed	14.7km/h	22.8km/h	22.1km/h
Total daily hours of operation	15h	14h	19h
Total daily hours operated in full electric	15 h	14h	19h
Total km driven/vehicle/day	Approx. 140 km	Approx. 225km	Approx. 196km

#### **CLIMATE**

The climate in Turin is warm and temperate, with an average annual temperature of 12.6°C. Rainfall averages 846mm annually. The warmest month of the year is July, with an average temperature of 23.6°C; the lowest are in February, at around 1.4°C.

### ASSEN (NL)

**OV-BUREAU GRONINGEN DRENTHE** 

**7**ov bureau groningen drenthe

"In the implementation phase, it is important to remember that for us it goes beyond simply funding a technical solution. For example, we also have to manage training of drivers, mechanics and security services. Our next steps? By 2018, we want to add a further ten 18-metre VDL buses and two 12-metre hydrogen buses to our fleet."

Vehicles: 2 x 12m Ebusco 2.1 HV

Charging: Slow-charging at the

depot

**Line:** 100

Total operation time/day: 16h

**Duration:** From July 2017, ongoing

**Nature of experience:** Regular operation

Funding: Self-funded



Ebusco 2.1 HV

### CLIMATE

#### **DESCRIPTION**

Our main short-term objective is to achieve a  $\mathrm{CO}_2$  reduction of 4% per passenger kilometre in 2018 compared to 2016. Our long-term objective is to contribute to the national development of zero emission bus fleet in 2025. In 2018, we plan to have an additional ten 18-metre electric buses and two 12-metre hydrogen buses operational alongside the two Ebusco buses described in this form.

#### **VEHICLE SPECIFICATIONS**

Vehicle Brand	2 x Ebusco
Vehicle Model	2.1 HV
Vehicle Length	12m
Total passenger capacity	95
Air Conditioning	Yes
Heating	Yes
Overnight charging	Plug at the depot (3-5h)
On-board energy storage capacity	311kWh

#### LINE SPECIFICATIONS

Route number	100
Typology of the line	Mixed
Topography of the line	Flat
Length of the bus line	15.5km
Average distance between stops	9km
Average commercial speed	30km/h
Total daily hours of operation	Approx. 8h
Total daily hours operated in full electric	Approx. 8h
Total km driven/vehicle/day	Approx. 161.3km

The climate in Assen is warm and temperate with an average annual temperature of 8.7°C. Around 787mm of precipitation falls annually. The temperatures are highest on average in August, at around 16.1°C; January has the lowest, around 1.3°C.

### ROTTERDAM (NL)

**ROTTERDAMSE ELEKTRISCHE TRAM** 



"Clean buses need electric infrastructure. The greatest achievement was to develop a cooperative setting and to work together with people from various disciplines and sectors that were not uet familiar with each other."

**Vehicles:** 2 x 12m VDL/e-Traction Citea

**Charging:** Slow-charging at the

Line: 70

Total operation time/day: 19h

Duration: Jan 2015-Dec 2019

Nature of experience: Pilot

Funding: Self-funded, city,

regional, national



VDL/e-Traction Citea

#### **DESCRIPTION**

RET wants to contribute to the goals of regional authorities in Rotterdam and The Hague on reduction of  $\mathrm{CO}_2$  and improvement of air quality. The two electric buses operate services on line 70. This is a frequently-used bus route of 12km on the Rotterdam's South Bank, a high-density area with local problems of air quality. The aim is to transition to a fully zero-emission bus fleet (250 vehicles) within the next 10-15 years.

#### **VEHICLE SPECIFICATIONS**

Vehicle Brand	2 x VDL/e-Traction
Vehicle Model	Citea
Vehicle Length	12m
Total passenger capacity	59
Air Conditioning	Yes
Heating	Yes
Opportunity charging	None
Overnight charging	Plug at the depot (8h)
On-board energy storage capacity	100kWh

#### LINE SPECIFICATIONS

Route number	70
Typology of the line	Mixed metropolitan area
Topography of the line	Flat
Length of the bus line	12km
Average commercial speed	16.25km/h
Total daily hours of operation	19h
Total daily hours operated in full electric	2.8h
Total km driven/vehicle/day	200km

#### **CLIMATE**

The climate of Rotterdam is mild and relatively warm. Significant rainfall is recorded throughout the year, with an annual average of 782mm. The annual average temperature is 9.6°C. With an average temperature of 16.9°C, August is the hottest month. The coldest month of the year is January, with an average temperature of 2.5°C.

### SCHIERMONNIKOOG (NL)

ARRIVA NEDERLAND



"When we received the six BYD buses, they all were equipped with a large battery, which meant that we could not carry many passengers. We realised that we did not need the extra battery capacity, so we removed one of the three packs from five of the six buses. We can now transport sufficient passenger numbers."

**Vehicles:** 6 x 12m BYD K9 (Variant of BYD 12m Overseas)

Charging: Slow-charging at the

depot

Line: N/A

Total operation time/day: N/A

Duration: Feb 2013-Dec 2020

Nature of experience:

Full operation

Funding: Regional



BYD K9 (Variant of BYD 12m Overseas)

#### **DESCRIPTION**

Schiermonnikoog is a tourist island, coming to life only during the summer season. Arriva operates electric BYD buses purchased by the local authority and is satisfied regarding the driveline of the bus. Passengers also provide positive feedback about the vehicles.

#### **VEHICLE SPECIFICATIONS**

Vehicle Brand	6 x BYD
Vehicle Model	K9 (Variant of BYD 12m Overseas)
Vehicle Length	12m
Total passenger capacity	70
Air Conditioning	Yes
Heating	Yes
Overnight charging	Plug at the depot (5h)
On-board energy storage capacity	220kWh

#### LINE SPECIFICATIONS

Schiermonnikoog is a flat island with rural topography. The buses operate on different lines without a fixed timetable, which does not allow for operational data.

#### **CLIMATE**

The climate is warm and temperate. Schiermonnikoog is an island with significant rainfall, and an annual average of 806mm. The average temperature is 8.6°C. The warmest month of the year is August, with an average temperature of 16.2°C. January is the coldest month, with temperatures averaging 1.6°C.

### SCHIPHOL AIRPORT (NL)

SCHIPHOL AMSTERDAM AIRPORT



**Vehicles:** 35 x 12m BYD (Variant of BYD 12m Overseas)

**Charging:** Slow-charging at the

Line: Airport area

Total operation time/day: 19h

**Duration:** Jan 2015-April 2016

Nature of experience:

Demonstration

Funding: Self-funded



12m BYD (Variant of BYD 12m overseas)

#### **DESCRIPTION**

Schiphol operates 35 electric buses produced by the Chinese bus manufacturer BYD. The buses carry passengers to and from the terminal and are charged at the solar panel park at the airport.

The buses are designed specifically for Schiphol, taking into account the limited space at the airport. Inside, there is a lot of room for luggage and passengers. Due to the quiet engine, every departure of the bus is announced in Dutch and English in order to avoid potential accidents with other vehicles or people on the tarmac.

#### **VEHICLE SPECIFICATIONS**

Vehicle Brand	35 x BYD
Vehicle Model	Variant of BYD 12m Overseas
Vehicle Length	12m
Total passenger capacity	65
Air Conditioning	Yes
Heating	Yes
Overnight charging	Plug at the depot (3.5h)
On-board energy storage capacity	216kWh

#### LINE SPECIFICATIONS

Route number	Airport area
Typology of the line	Airport
Topography of the line	Flat
Length of the bus line	0.9km
Average commercial speed	17km/h
Total daily hours of operation	19h
Total daily hours operated in full electric	19h
Total km driven/vehicle/day	120km

#### **CLIMATE**

The climate in Schiphol is warm and temperate. There is significant rainfall throughout the year, even in the driest month, with an annual average of 808mm. The average annual temperature is 9.3°C. August is the warmest month of the year, with an average temperature of 16.8°C. In January, the average temperature is 2.5°C, the lowest average temperature of the year.

### CITY OF 'S-HERTOGENBOSCH (NL)

CITY OF 'S-HERTOGENBOSCH



"Our greatest achievement in the implementation phase is that we organised a consortium based on mutual trust rather than on contracts. This is what was needed at the start of an innovation curve."

**Vehicle:** 1 x 12m Volvo 7700 (customised model)

**Charging:** Fast-charging at selected bus stops, slow-charging at the depot

Line: 80

Total operation time/day: 12h
Duration: From Dec 2010 and ongoing
Nature of experience: Scaling-up

phase

**Funding:** EU (European Local Energy Assistance – ELENA), regional, local authority, city



VOLVO 7700 (customised model)

**Vehicles:** 10 x 12m VDL Citea SLF-120 Electric

**Charging:** Fast-charging at the terminal and selected bus stops, slow-charging at the depot

Line: 70

Total operation time/day: 12h

**Duration:** From June 2016 and ongo-

ng

Nature of experience: Scaling-up

phase

Funding: EU (ELENA), regional, city



VDL Citea SLF-120 Electric

#### **CLIMATE**

#### **DESCRIPTION**

As a part of the 'Zero emission city transport' and 'Climate neutral 2050' programmes, this demonstration aims to test using a series of ebuses within a regular bus timetable. Following the end of the trial, the buses will continue to operate on the same line, as the city of 's-Hertogenbosch plans to replace its full fleet with zero-emission buses before 2025

#### **VEHICLE SPECIFICATIONS**

Vehicle Brand	1 x Volvo	10 x VDL
Vehicle Model	7700 (customised model)	Citea SLF-120 Electric
Vehicle Length	12m	12m
Total passenger capacity	86	79
Air Conditioning	No	Yes
Heating	Yes	Yes
Opportunity charging	Induction at selected bus stops (2min)	Pantograph at selected bus stops (2min)
Overnight charging	Plug at the depot (6h)	Plug at the depot (6h)
On-board energy storage capacity	120kWh	120kWh

#### LINE SPECIFICATIONS

Route number	80	70
Typology of the line	Urban area	Urban area
Topography of the line	Flat	Flat
Length of the bus line	5.32km	5km
Average commercial speed	20km/h	20km/h
Total daily hours of operation	12h	12h
Total daily hours operated in full electric	12h	12h
Total km driven/vehicle/day	280km	100-150km

The climate is mild and generally warm. 's-Hertogenbosch has a significant amount of rainfall during the year, with an annual average of 786mm. The average annual temperature is 9.4°C. With an average temperature of 16.8°C, July is the hottest month of the year. January has the lowest average temperature of the year, at 2.0°C.

### UTRECHT (NL)

**PROOV** 



"With good project management, documentation and selection of subcontractors, we had the complete infrastructure working in 16 weeks. We were able to limit civil works in public spaces to three days, so disturbance to the existing bus services was very low."

**Vehicles:** 3 x 10m Optare Solo EV

**Charging:** Fast-charging at the terminal, slow-charging at the

Line: 2

Total operation time/day: 18h

**Duration:** Dec 2013-Dec 2023

Nature of experience:

Trocorcincin

Funding: Self-funded



Optare Solo EV

#### **DESCRIPTION**

The electric Optare buses are used on a bus line through the inner city of Utrecht. At the bus terminal at Centraal Station, an inductive charging system was installed for opportunity charging (IPT 2.0), delivering 60kW, thus allowing an unlimited range. The charging system is equipped with a monitoring system and has an availability of > 99.5%.

#### **VEHICLE SPECIFICATIONS**

Vehicle Brand	3 x Optare
Vehicle Model	Solo EV
Vehicle Length	10 m
Total passenger capacity	55
Air Conditioning	Yes
Heating	Yes
Opportunity charging	Induction at the terminal (3-5min)
Overnight charging	Plug at the depot (2h)
On-board energy storage capacity	86kWh

#### LINE SPECIFICATIONS

Route number	2
Typology of the line	City centre
Topography of the line	Flat
Length of the bus line	5km
Average commercial speed	20km/h
Total daily hours of operation	18h
Total daily hours operated in full electric	18h
Total km driven/vehicle/day	140km

#### **CLIMATE**

The climate is warm and temperate in Utrecht. There is a great deal of rainfall, with an annual average of 804mm. The average annual temperature is 9.3°C. The warmest month of the year is July, with an average temperature of 16.6°C. The lowest average temperatures in the year occur in January, when it is around 2.2°C.

### **ZUID-OOST-BRABANT (NL)**

HERMES OPENBAAR VERVOER BV



"In Eindhoven, our network includes 43 e-buses that operate during the entire day, distinguishing us from other cities with fewer e-buses to manage. It was challenging to structure an efficient bus operation system that includes a charging scheme; however we managed to do this within 11 months."

**Vehicles:** 43 x 18.1m VDL Cited SLFA-181 Electric

**Charging:** Fast- and slow-charging

at the depot Line: 400-407

Total operation time/day: 20h

**Duration:** Dec 2016 - Dec 2026

Nature of experience: Regular operation Funding: Leasing



VDL Citea SLFA-181

#### **DESCRIPTION**

The Zuid-Oost-Brabant concession covers a region of 750.000 inhabitants with main cities being Eindhoven and Helmond. The fleet is composed of around 215 buses, among them the electric buses mentioned below. During the contract period the remaining diesel buses will be replaced by other electric buses (12m - 13m and midi's).

#### **VEHICLE SPECIFICATIONS**

Vehicle Brand	43 x VDL
Vehicle Model	Citea SLFA-181 Electric
Vehicle Length	18.15m
Total passenger capacity	136
Air Conditioning	Yes
Heating	Yes
Opportunity charging	Roof mounted pantograph at the depot during the day (35-45min.)
Overnight charging	Roof mounted pantograph at the depot (4-5h)
On-board energy storage capacity	180kWh

#### LINE SPECIFICATIONS

Route number	400	401	402	403	404	405	406	407
Typology of the line	City centre and suburban area							
Topography of the line	Flat							
Length of the bus line	4.4km	5.6km	8.2km	8.3km	9km	10.9km	11.5 km	12.3km
Average distance between stops	383m 520m							
Average commercial speed	18.5-27.5km/h							
Total daily hours of operation	20h							
Total daily hours operated in full electric	20h							
Total km driven/vehicle/day	200 - 300km							

#### **CLIMATE**

Eindhoven's climate is classified as warm and temperate with an average annual temperature of 9.4°C. Around 776mm of precipitation falls annually. The temperatures are highest on average in July, at around 16.8°C; January has the lowest, around 2.0°C.

### STAVANGER (NO)

**KOLUMBUS AS** 



"Our bus operation fleet uses only electric buses, meaning that the city urban transport is fully electrified, with major advantages for the environment and our customers. The greatest challenges to overcome were preparing the documents for a subsidy application as well as building the required charging infrastructure."

Vehicle: 3 x 11.97m Ebusco 2.1

**Charging:** Fast- and slow-charging at

the depot

**Line:** Various

Total operation time/day: 1.5-4h

**Duration:** From Jan 2017 and ongoing

Nature of experience: Regular

operation

Funding: EU, local



Ebusco 2.1

**Vehicles:** 2 x 11.98m Ebusco 2.0 **Charging:** Fast- and slow-charging

at the depot

Line: Various

Total operation time/day: 1.5-4h

Duration: From April 2015 and ongo-

ing

Nature of experience: N/A

Funding: Local and national



Ebusco 2.0

#### **CLIMATE**

#### **DESCRIPTION**

Kolumbus has five electric buses. These run in normal traffic on our socalled city routes. They are part of a project to establish whether electric buses will be suitable for our routes.

#### **VEHICLE SPECIFICATIONS**

Vehicle Brand	3 x Ebusco	2 x Ebusco
Vehicle Model	Ebusco 2.1	Ebusco 2.0
Vehicle Length	11.97m	11.98m
Total passenger capacity	95	80
Air Conditioning	Yes	Yes
Heating	Yes	Yes
Opportunity charging	Plug at the depot (1.5h)	Plug at the depot (1h)
Overnight charging	Plug at the depot (3h)	Plug at the depot (3.5h)
On-board energy storage capacity	311kWh	150kWh

#### LINE SPECIFICATIONS

Route number:	Example Line 1	Example Line 2
Typology of the line	Mixed	Mixed
Topography of the line	Moderate	Moderate
Average distance between stops	450 m	450 m
Average commercial speed	28.1km/h	30km/h
Total daily hours of operation	4h	1.5h
Total daily hours operated in full electric	4h	1.5h
Total km driven/vehicle/day	115.9km	47.9km

Stavanger's climate is warm and temperate, with an average annual temperature of 7.2°C. Rainfall is significant, averaging 1428mm annually. The temperatures are highest e in August, averaging around 14.4°C; February is the coldest, at around 0.6°C.

### GDYNIA (PL)

#### PRZEDSIEBIORSTWO KOMUNIKACJI TROLEJBUSOWEJ



"It has been difficult to phase out diesel buses from the city, particularly as the vehicles were still in good working order. However, thanks to the support of good policy making, Gdynia has had the opportunity to become one of the earliest predominantly electric public transport systems in Europe."

**Vehicle:** 38 x 12m Solaris Trollino

**Charging:**Fast-charging enroute, at the depot and at selected bus stops

**Lines:** 21 and 29

Total operation time/day: 9h

Duration: Since May 2015 and

ongoing

Nature of experience:

Regular operation

Funding: City-level, EU



Solaris Trollino 12

#### **DESCRIPTION**

Trolleybuses have been an indispensable part of public transport of Gdynia for many years; the citizens know this quieter and more sustainable version of a bus very well. Thanks to batteries, trolleybuses have also gained flexibility, since they are no longer dependent on overhead wires. These new trolleybuses operate in the city centre and go as far as the border of Gdynia and Sopot (a neighbouring city that, together with Gdansk and Gdynia, create the Tricity metropolitan area). In 2018-2020, we intend to further develop the battery trolleybus fleet and purchase an additional 30 vehicles.

#### **VEHICLE SPECIFICATIONS**

Vehicle Brand	38 x Solaris
Vehicle Model	Trollino 12
Vehicle Length	12m
Total passenger capacity	81
Air Conditioning	Yes
Heating	Yes
Opportunity charging	Overhead wires via connecting poles en route, plug at the depot and on selected bus stops (1.5-3h)
On-board energy storage capacity	27kWh/69kWh

#### LINE SPECIFICATIONS

Route number	21	29
Typology of the line	Metropolitan area	City centre/subur- ban
Topography of the line	Moderate	Hilly/moderate
Average distance between stops	459m	449m
Average commercial speed	20km/h	50km/h
Total daily hours of operation	11h	17h
Total daily hours operated in full electric	11h	17h
Total km driven/vehicle/day	522km	980km

#### **CLIMATE**

Gdynia's climate is classified as warm and temperate with an average annual temperature of 7.1°C. Around 563mm of precipitation falls annually. On average, the temperatures are highest in July, at around 16.8°C, the lowest in February, around -2.0°C.

### INOWROCLAW (PL)

MIEJSKIE PRZEDSIEBIORSTWO KOMUNIKACYJNE SP. Z O.O. W INOWROCLAWIU



"Our passengers love the buses because they offer a quiet and comfortable ride. WiFi, air-conditioning, phone chargers, real-time information and ergonomic seats are additional incentives to hop on an ebus"

**Vehicles:** 2 x 12m Solaris Urbino 12 electric

**Charging:** Fast- and slow-charging at the depot

**Lines:** 3, 10, 16

Total operation time/day: 23h

**Duration:** Since Aug 2015 and

ongoing

**Nature of experience:** Normal operation

Funding: EU, city, self-funded



SOLARIS Urbino 12 electric

#### **DESCRIPTION**

The buses are in regular service carrying passengers and receive positive feedback from users and staff. As Inowroclaw is a health resort, the airquality is an important matter for the city. The buses are the first fully electric models that will contribute to this goal.

#### **VEHICLE SPECIFICATIONS**

Vehicle Brand	2 x Solaris
Vehicle Model	Urbino 12 electric
Vehicle Length	12m
Total passenger capacity	70
Air Conditioning	Yes
Heating	Yes
Opportunity charging	Plug at the depot (2h)
Overnight charging	Plug at the depot (5h)
On-board energy storage capacity	201kWh

#### LINE SPECIFICATIONS

Route number	3	10	16
Typology of the line	City centre, mixed traffic		
Topography of the line	Flat		
Length of the bus line	7km	14.2km	9.6km
Average commercial speed	13km/h	13km/h	13km/h
Total daily hours of operation	23h	23h	23h
Total daily hours operated in full electric	23h	23h	23h
Total km driven/vehicle/day	84km	168km	90km

#### **CLIMATE**

In this area, the climate is temperate and cold. Inowroclaw is a city with significant rainfall, averaging 531mm annually. The average annual temperature is 7.9°C. The average temperature of 18.1°C makes July the warmest month of the year. January is the coldest month, with temperatures around -3.4°C.

### JAWORZNO (PL)

PRZEDSIEBIORSTWO KOMUNIKACJI MIEJSKIEJ SP. Z O. O.



"In October 2016, our company signed an agreement for delivery of 16 ebuses with Solaris Bus & Coach. Delivery is expected by the end of September 2017. We are also finalising a tender procedure for the delivery of a further six ebuses - the new agreement with Solaris will be signed by the end of 2016."

**Vehicle:** 1 x 12m Solaris Urbino 12 electric

**Charging:** Fast-charging at the terminal, slow-charging at the

**Line:** 313

Total operation time/day: 18h

**Duration:** Since March 2015 and

ongoing

Nature of experience: Pilot

Funding: Self-funded



Solaris Urbino 12 electric

#### **DESCRIPTION**

The first electric bus has been in service since March 2015. The experience has been satisfactory and therefore further 22 buses will ne bought within the next two years. One third of our fleet will then consist of ebuses.

#### **VEHICLE SPECIFICATIONS**

Vehicle Brand	1 x Solaris
Vehicle Model	Urbino 12 electric
Vehicle Length	12m
Total passenger capacity	80
Air Conditioning	Yes
Heating	Yes
Opportunity charging	Pantograph at selected bus stops (1h)
Overnight charging	Plug at the depot (1.5h)
On-board energy storage capacity	160kWh

#### LINE SPECIFICATIONS

Route number	313
Typology of the line	City centre, suburban area
Topography of the line	Moderate
Length of the bus line	16km
Average commercial speed	30km/h
Total daily hours of operation	18h
Total daily hours operated in full electric	18h
Total km driven/vehicle/day	250km

#### **CLIMATE**

The climate in Jaworzno is cold and temperate. The city has significant rainfall – the annual average is 707mm. The average temperature is  $8.2^{\circ}$ C. With an average of  $18.4^{\circ}$ C, July is the warmest month. January is the coldest month, with temperatures averaging – $3.6^{\circ}$ C.

### KRAKOW (PL)

MIEJSKIE PRZEDSIEBIORSTWO KOMUNIKACYJNE S.A. W KRAKOWIE



"We decided to introduce ebuses into our fleet mainly in order to reduce pollution in the city. We are happy to declare that line 154 is now fully electric. Regarding the noise aspect, funnily enough, our passengers commented that the bus is too quiet. In their opinion, a bus should be heard."

**Vehicle:** 1 x 12m Solaris Urbino 12

electric

Charging: Slow-charging at the

depot Line: 169

Total operation time/day: 13h

Duration: Since April 2014 and

ongoing

Nature of experience: Regular

service

Funding: Self-funded



Solaris Urbino 12 electric

**Vehicles:** 4 x 8.9m Solaris Urbino

8.9 LE electric

**Charging:** Fast-charging at the terminal, slow-charging at the

denot

**Line:** 154

Total operation time/day: 11h

Duration: Since September 2016

and ongoing

Nature of experience: Regular

service

Funding: Self-funded



Solaris Urbino 8.9 LE electric

#### **CLIMATE**

**DESCRIPTION**Following a two-year test phase, MPK decided to purchase five ebuses to

contribute to the sustainable plan for environmental protection and public

transport development in the city. The buses run in regular service and their operation is planned until the end of the battery lifetime.

#### VEHICLE SPECIFICATIONS .

Vehicle Brand	1 x Solaris	4 x Solaris	
Vehicle Model	Urbino 12 electric	Urbino 8.9 LE electric	
Vehicle Length	12m	8.9m	
Total passenger capacity	71	49	
Air Conditioning	Yes	Yes	
Heating	Yes	Yes	
Opportunity charging	N/A	Pantograph at the terminal (20 min)	
Overnight charging	Plug at the depot (4h)		
On-board energy storage capacity	210 kWh	80kWh	

#### LINE SPECIFICATIONS

Route number	169 (Solaris Urbino 12 electric )	154 (Solaris Urbino 8.9 LE electric)
Typology of the line	City centre	City centre
Topography of the line	Flat	Flat
Length of the bus line	12.41km	11.82km
Average commercial speed	17km/h	17km/h
Total daily hours of operation	13h	11h
Total daily hours operated in full electric	13h	11h
Total km driven/vehicle/day	192km	146km

In Krakow, the climate is cold and temperate. There is a great deal of rainfall, with an annual average of 678mm. The average temperature in Krakow is 8.2°C. The warmest month of the year is July, with an average temperature of 17.9°C. The lowest average temperatures in the year occur in January, when it is around -3.6°C.

## LODZ (PL)

MIEJSKIE PRZEDSIEBIORSTWO KOMUNIKACYJNE - LODZ SP. Z O.O.

**Vehicle:** 1 x 12m Solaris Urbino 12

**Charging:** Fast-charging at the terminal, slow-charging at the depart

**Lines:** 79, 14

Total operation time/day: 6.5h

**Duration:** Oct 2015

Nature of experience:

Short test

Funding: City

#### **VEHICLE SPECIFICATIONS**

Vehicle Brand	1 x Solaris
Vehicle Model	Urbino 12 electric
Vehicle Length	12m
Total passenger capacity	70
Air Conditioning	Yes
Heating	Yes
Opportunity charging	Plug at the terminal (2h)
Overnight charging	Plug at the depot (4h)
On-board energy storage capacity	120kWh

#### LINE SPECIFICATIONS .

Route number	79	14
Typology of the line	City centre	City centre
Topography of the line	Flat	Flat
Length of the bus line	9.9km	7.3km
Average commercial speed	20.1km/h	19.7km/h
Total daily hours of operation	6.5h	6.5h
Total daily hours operated in full electric	6.5h	6.5h
Total km driven/vehicle/day	100km	100km

#### **CLIMATE**

Generally, the climate in Lodz is cold and temperate. There is a great deal of rainfall, with an annual average of 564mm. The average annual temperature is 7.9°C. Temperatures are highest on average in July, at around 18.7°C. The lowest average temperatures occur in January, when it is around -4.8°C.

### LUBLIN (PL)

MIEJSKIE PRZEDSIEBIORSTWO KOMUNIKACYJNE W LUBLINIE SP. Z O.O AND ZARZAD TRANSPORTU MIEJSKIEGO W LUBLINIE







#### **DESCRIPTION**

MPK Lublin is the biggest operator in the city, providing 80% of public transport journeys. MPK owns 226 buses and 110 trolleybuses. Among these are one electric bus and 50 trolleybuses equipped with batteries to operate up to 5km independently of the wires. The electric bus operates mainly at peak hours on trolleybus route 159. The levels of comfort are similar on trolleybuses and on the electric bus; both are quiet and have a good rate of acceleration. The city transport authority (ZTM Lublin) is planning to purchase up to 70 electric buses and 40 trolleybuses equipped with batteries.

#### **VEHICLE SPECIFICATIONS**

Vehicle Brand	1 x Ursus Ekovolt	38 x Ursus	12 x Solaris
Vehicle Model	E70110	T70116	Trollino 18
Vehicle Length	12m	12m	18m
Total passenger capacity	80	75	125
Air Conditioning	Yes	Yes	Yes
Heating	Yes	Yes	Yes
Opportunity charging	Pantograph at the depot (1h)	While running on electric power from overhead wires	While running on electric power from overhead wires
Overnight charging	Plug at the depot (6h)	No	No
On-board energy storage capacity	120kWh	13.6kWh	38kWh

#### LINE SPECIFICATIONS

Route number	152	159		160	161
Typology of the line	Residential areas	City centre	e	City centre	Residential areas
Topography of the line	Flat	Moderate		Flat	flat
Length of the bus line	11km	12km	12km		15km
Average commercial speed	19km/h	19km/h		19km/h	21km/h
Total daily hours of operation	18h	7h (Ursus E70110)	18h (Solaris Trollino 18 and Ursus T70116)	18h	18h
Total daily hours operated in full electric	18h	7h	18h	18h	18h
Total km driven/vehicle/day	188km (9.5km using batteries)	110 km	223km (50km using batteries)	215km (35km using batteries)	280km (15km using batteries)

### LUBLIN (PL)

MIEJSKIE PRZEDSIEBIORSTWO KOMUNIKACYJNE W LUBLINIE SP. Z O.O AND ZARZAD TRANSPORTU MIEJSKIEGO W LUBLINIE







Vehicle: 1 x 12m Ursus Ekovolt E70110

**Charging:** Fast- and slow-charging

at the depot

**Line:** 159

Total operation time/day: 7h

**Duration:** Since July 2015 and ongoing

Funding: Self-funded

Ursus E70110

Vehicles: 38 x 12m Ursus T70116

**Charging:** While running on electric power from overhead wires

**Lines:** 152, 159, 160, 161

Total operation time/day: 18h

**Duration:** Since Dec 2013 and ongoing

Funding: EU, city



Ursus T70116

Vehicles: 12 x 18m Solaris Trollino 18

**Charging:** While running on electric power from overhead wires

**Lines:** 159, 161

Total operation time/day: 18h

**Duration:** Since Dec 2013 and

ongoing

Funding: EU, city



Solaris Trollino 18

#### **CLIMATE**

The climate in Lublin is cold and temperate. There is a great deal of rainfall, with an annual average of 540mm. In Lublin, the average annual temperature is 7.6°C. With an average of 18.5°C, July is the warmest month. The lowest average temperatures occur in January, when it is around -5.6°C.

### RZESZOW (PL)

MIEJSKIE PRZEDSIEBIORSTWO KOMUNIKACYJNE - RZESZOW SP Z O.O.



**Vehicle:** 1 x 12m Ursus Ekovolt E70110; 1 x 12m Solaris Urbino E12 Medcom

**Charging:** Slow-charging at the denott

Lines: 0

Total operation time/day: 8-9h

**Duration:** February 2016 (2 weeks), May 2016-June 2016 (2 weeks)

Nature of experience: Test

Funding: City, EU

#### **DESCRIPTION**

MPK Rzeszow tested the buses to gain initial experience in this domain. Following this test phase, in April 2016, it was decided to announce a tender to purchase ten ebuses in order to fully electrify line 0, which runs through the city centre. The buses received positive feedback from both drivers and passengers.

#### **VEHICLE SPECIFICATIONS**

Vehicle Brand	1 x Ursus Ekovolt	1 x Solaris
Vehicle Model	E70110	E12 Solaris Urbino-Medcom (Variant of Solaris Urbino 12 electric)
Vehicle Length	12m	12m
Total passenger capacity	80	80
Air Conditioning	Yes	Yes
Heating	Yes	Yes
Overnight charging	Plug-in (3h)	Plug at the depot (5h)
On-board energy storage capacity	170 kWh	210 kWh

#### LINE SPECIFICATIONS

Route number	0
Typology of the line	City centre
Topography of the line	Flat
Length of the bus line	9.5km
Average commercial speed	16.5km/h
Total daily hours of operation	8-9h
Total daily hours operated in full electric	8-9h
Total km driven/vehicle/day	120km

#### **CLIMATE**

In Rzeszow, the climate is cold and temperate. There is significant rainfall throughout the year, with an average of 615mm of precipitation annually. The average annual temperature is 7.5°C. The warmest month of the year is July, with an average temperature of 18.6°C. In January, the average temperature is -5.9°C, which is the lowest average temperature of the year.

### WARSAW (PL)

WARSAW MUNICIPAL BUS CO. LTD



**Vehicles:** 10 x 12m Solaris Urbino

12 electric

**Charging:** Fast-charging at the terminal, slow-charging at the

Line: 222

Total operation time/day: 16h

Duration: Since June 2015 and

ongoing

Nature of experience: Pilot Funding: Self-funded, city



Solaris Urbino 12 electric

**Vehicles:** 6 x 12m BYD K9 (Variant

of BYD 12m Overseas)

**Charging:** Fast-charging at the terminal, slow-charging at the

depot

Lines: 222 and others

Total operation time/day: 17h Duration: Nov 2014-June 2015 (4 vehicles, line 222); March 2016-Dec 2016 (2 vehicles, different

Nature of experience:

Exploitation test

Funding: Self-funded, city



BYD K9 (Variant of BYD 12m Overseas)

#### **DESCRIPTION**

MZA purchased 10 Solaris Urbino U12 ebuses as the first step toward the electrification of the city centre. The buses today operate on line 222, which goes through the congested centre and the historic part of the city. The whole line is operated solely with ebuses. Passengers appreciate the comfort and driving dynamics, even although it is sometimes crowded inside (for obvious reasons). An efficient HVAC system completes the positive overall opinion of the vehicle.

MZA also tests leased BYD K9 buses that operate on line 222. By the end of 2016, these will have been tested on different lines in the city centre.

#### VEHICLE SPECIFICATIONS ...

Vehicle Brand	10 x Solaris	6 x BYD
Vehicle Model	Urbino 12 electric	K9 (Variant of BYD 12m Overseas)
Vehicle Length	12m	12m
Total passenger capacity	70	60
Air Conditioning	Yes	Yes
Heating	Yes	Yes
Opportunity charging	Plug at the depot (2-3h), Pantograph at the terminal (planned for Dec 2016/Jan 2017)	Plug at the depot (2-3h) (overnight charging only in summer)
Overnight charging	Plug at the depot (5h)	Plug at the depot (5h)
On-board energy storage capacity	208kWh	324kWh

#### LINE SPECIFICATIONS

Route number	222		
Typology of the line	City centre		
Topography of the line	Moderate		
Length of the bus line	10 km		
Average commercial speed	12km/h		
Total daily hours of operation	16h (Solaris) 17h (BYD)		
Total daily hours operated in full electric	16h 15-17h		
Total km driven/vehicle/day	160 km	170-200km	

## LISBON (PT)

**CARRIS** 



"Following difficult times brought about by the financial crisis, we want now to renew our fleet with modern technologies and employing alternative energy sources."

**Vehicle:** 1 x 12m Caetano e. City

Gold

Charging: Slow-charging at the

depot

Lines: 706, 758

Duration: Oct 2016 - Nov 2016

Nature of experience:

Pilot operation

Funding: Self-funded



Caetano e. City Gold

#### **DESCRIPTION**

The test undertaken in 2016 was the first step in deploying electric buses in Lisbon. Our goal is to introduce sustainable transportation in the city through this renewal of the bus fleet and natural gas (contribution to reduce  $CO_2$ ). Carris plans to buy its first 15 electric buses in 2019.

#### **VEHICLE SPECIFICATIONS**

Vehicle Brand	1 x Caetano
Vehicle Model	e. City Gold
Vehicle Length	12m
Total passenger capacity	85
Air Conditioning	Yes
Heating	Yes
Opportunity charging	Plug at the depot (1.5h)
On-board energy storage capacity	70kWh

#### LINE SPECIFICATIONS •

Route number	706	758
Typology of the line	City centre	City centre
Topography of the line	Hilly	Hilly/flat
Length of the bus line	18.66km	19.62km
Average distance between stops	290-341m	299-315m

#### **CLIMATE**

The climate is warm and temperate in Lisbon with an average annual temperature of 16.9°C. Precipitation averages 691mm. On average, the temperatures are highest in August at around 22.7°C, lowest in January, at around 11.7°C.

### **BUCHAREST (RO)**

REGIA AUTONOMA DE TRANSPORT BUCURESTI



"Bucharest's electric surface public transport consists of trams and trolleybuses, which are based on mature technologies. As well as this, we need flexibility to adapt to passengers' travel needs and to new developments in the city. From this perspective, the fully electric buses, combined with existing trolleybuses and trams, can offer a practical alternative."

**Vehicle:** 1 x 10.5m SOR EBN 10.5, 2 x 12m BYD K9 (Variant of BYD 12m Overseas)

**Charging:** Slow-charging at the

depoi

Lines: 381, 104

Total operation time/day: 7-12h

**Duration:** March 2015-June 2015

Nature of experience:

Short test

Funding: City



SOR EBN 10.5



BYD K9 (Variant of BYD 12m Overseas)

#### **DESCRIPTION**

From March 2015 to the end of June 2015, two types of electric bus – SOR EBN 10.5m and BYD EBUS K9 12m – were tested in Bucharest's transport system.

The comfort of these buses and their environmental benefits were appreciated by users. These buses operate on two high-demand public transport lines in an urban area, alongside normal diesel Euro IV buses. Time-keeping is satisfactory but the operational range and transport capacity is lower than those of existing buses.

#### **VEHICLE SPECIFICATIONS**

Vehicle Brand	1 x SOR	2 x BYD
Vernicle Brand	1 X 3OR	2 X BTD
Vehicle Model	EBN 10.5	K9 (Variant of BYD 12m Overseas)
Vehicle Length	10.5 m	12m
Total passenger capacity	85	85
Air Conditioning	No	No
Heating	No	No
Overnight charging	Plug at the depot (7h)	Plug at the depot (6h)
On-board energy storage capacity	172kWh	324KWh

#### LINE SPECIFICATIONS •

Route number	381	104
Typology of the line	City centre	City centre
Topography of the line	Flat	Flat
Length of the bus line	22.4km	23.5km
Average commercial speed	15.10 km/h	14.29km/h
Total daily hours of operation	7-12h	7-12h
Total daily hours operated in full electric	7-12h	7-12h
Total km driven/vehicle/day	114-187km	114-187km

#### **CLIMATE**

Bucharest has a humid continental climate. Winter temperatures often dip below 0°C, sometimes even to -20°C. In the summer, the average temperature is 23°C. Temperatures frequently reach 35-40°C in midsummer. The average annual precipitation is 595mm.

### **BELGRADE (SR)**

CITY PUBLIC TRANSPORT COMPANY - BELGRADE



"The biggest challenge for the company (JKP GSP Belgrade) was the professional advocacy of our ebus team, which was crucial to enabling the Mayor of Belgrade to introduce the first electric line in Belgrade."

**Vehicles:** 5 x 12m Higer KLQ6125GEV3

**Charging:** Fast-charging at the terminal and at the depot

Line: 1 EKO

Total operation time/day: 18h

Duration: Since Sept 2016 and

ongoing

Nature of experience:

Regular operation of the new

ebus line

Funding: City, EU (EBRD)

Higer KLQ6125GEV3

#### **DESCRIPTION**

Regular operation of the new ebus line 1 'EKO' is the first step towards wider ebus use. Once the city has gained operational experience, Belgrade plans to open further lines operated by ebuses.

#### **VEHICLE SPECIFICATIONS**

Vehicle Brand	5 x Higer
Vehicle Model	KLQ6125GEV3
Vehicle Length	12m
Total passenger capacity	81
Air Conditioning	Yes
Heating	Yes
Opportunity charging	Pantograph at the terminal (5-10min), pantograph at the depot (30-40min)
On-board energy storage capacity	20kWh

#### LINE SPECIFICATIONS

Route number	1 EKO
Typology of the line	City centre
Topography of the line	Moderate
Length of the bus line	8km
Average commercial speed	14.5km/h
Total daily hours of operation	18h
Total daily hours operated in full electric	18h
Total km driven/vehicle/day	185km

#### **CLIMATE**

Belgrade is in a continuous zone of humid subtropical and humid continental climate. It receives uniformly spread precipitation. Monthly average temperatures range from 1.4°C in January to 23.0°C in July, with an annual mean of 12.5°C. Belgrade receives an average of 690mm of precipitation a year.

## KOŠICE (SK)

PUBLIC TRANSPORT COMPANY KOŠICE



**Vehicles:** 5 x 10.5m SOR EBN 10,5 **Charging:** Slow-charging at the

depot

Line: 18, 20, 22, 26, 30, 32

Total operation time/day: 3-10 h

Duration: From Oct 2014 and

ongoing

Nature of experience: Pilot Funding: Self-funded



SOR EBN 10.5

**Vehicles:** 9 x 11m SOR EBN 11

Charging: Slow-charging at the

depot

**Lines:** 18, 20, 22, 30, 32

**Total operation time/day:** 3-10h **Duration:** From July 2016 and

ongoing

Nature of experience: Pilot Funding: EU-funding

#### **DESCRIPTION**

We introduced ebuses in Košice and following almost three years of use, we are assessing their pros and cons. We are analysing how far they can travel with fully-charged batteries, how the terrain affects battery capacity (Košice has both flat and hilly terrain), the influence of the number of chargings on battery capacity, etc. This experience is a part of a wider project that aims to ensure the use of more electric vehicles in the future.

#### **VEHICLE SPECIFICATIONS**

Vehicle Brand	5 x SOR	9 x SOR
Vehicle Model	EBN 10,5	EBN 11
Vehicle Length	10.4-10.5m	11-11.1m
Total passenger capacity	58	67
Air Conditioning	No	No
Heating	Yes	Yes
Overnight charging	Plug at the depot (11h)	Plug at the depot (11h)
On-board energy storage capacity	120 kWh	120kWh

#### LINE SPECIFICATIONS

Route number	18	20	22	26	30	32
Typology of the line	City centre	City centre/ Suburban	City centre	Suburban	City centre	City centre
Topography of the line	Partially hilly	Partially hilly	Partially hilly	Flat	Flat	Partially hilly
Length of the bus line	8.7/8.9km	33.9km	6.6-7km	3.7-3.8km	10.1km	14.9-15.8km
Total daily hours of operation	3-10 h					
Total daily hours operated in full electric	3-10 h					
Total km driven/vehicle/day	55-200km					

#### CLIMATE

The climate is cold and temperate. Rainfall in Košice is significant, with an annual average of 624mm. The average temperature in Košice is 8.6°C. With an average temperature of 19.1°C, July is the hottest month of the year. At -3.4°C on average, January is the coldest month of the year.

### **AZUQUECA DE HENARES (ES)**

IRIZAR S. COOP



"The buses use the `in motion' charging system, which is very efficient. In addition, we think that opportunity charging is more expensive than the system our buses have as they are charged while they are driving, with no requirement to modify their timetable."

Vehicle: 1 x 12m IRIZAR i2e

Charging: Slow-charging at the

Lines: 1

Total operation time/day: 14h-16h

**Duration:** From April 2017 and

Nature of experience: Regular operation

Funding: Self-funded



IRIZAR i2e

#### **DESCRIPTION**

The new service responds to a new commitment of quality. The buses run from Monday to Friday from 7.00 to 23.00. The vehicles will pass every 20 minutes on a line of 11.9km in length, which will encompass both the centre of the municipality and the surrounding neighbourhoods.

The new vehicles also ease the intermodal process, as the operator reschedule the bus passing times to coordinate with other public transport systems in different key places of the city. This is critical as Azuqueca, a city of 35,000 inhabitants, is very close to Madrid.

#### **VEHICLE SPECIFICATIONS**

Vehicle Brand	1 x Irizar
Vehicle Model	i2e
Vehicle Length	12m
Total passenger capacity	83
Air Conditioning	Yes
Heating	Yes
Overnight charging	Plug at the depot (7h)
On-board energy storage capacity	376kWh

#### LINE SPECIFICATIONS

Route number	1
Typology of the line	City centre
Topography of the line	Moderate
Length of the bus line	15km
Average distance between stops	500m
Average commercial speed	10.4km/h
Total daily hours of operation	14-16h
Total daily hours operated in full electric	14-16h

#### **CLIMATE**

The climate in Azuqueca De Henares is mild, generally warm and temperate with an average annual temperature of 13.4°C. Around 416mm of precipitation falls annually. The temperatures are highest on average in July, at around 23.7°C, lowest in. January, at around 4.7°C.

### BARCELONA (ES)

TRANSPORTS METROPOLITANS DE BARCELONA (TMB)



"We believe that, regarding electric propulsion, communication must be robust between the bus, the charging station and the control centre, where we can monitor performance. Only in this way can we create a complete electric bus line."

Vehicles: 2 x 12m Irizar i2e

Charging: Slow-charging at the

depot

**Lines:** L20, L34

Total operation time/day: 15-16h

(winter), 12-13h (summer)

**Duration:** Sept 2014-April 2017

Nature of experience:

Demonstration

Funding: EU (ZeEUS project)



IRIZAR i2e

#### **DESCRIPTION**

Within the ZeEUS project, we are evaluating 12m Irizar i2e purely electric buses (overnight charging) and 18m Solaris Urbino purely electric buses (overnight slow-charging, with opportunity charging at line terminals). Additionally, we operate a BYD K9 bus to test different lines. Following the test, we will evaluate results and make a decision on whether to buy the vehicles. Testing is the only way to experience and understand the operational characteristic of an electric bus, as it is a completely new technology.

#### **VEHICLE SPECIFICATIONS**

Vehicle Brand	2 x Irizar	1 x BYD	2 x Solaris
Vehicle Model	i2e	K9 (Variant of BYD 12m Overseas)	Urbino 18 electric
Vehicle Length	12m	12m	18 m
Total passenger capacity	75	75	115
Air Conditioning	Yes	Yes	Yes
Heating	No	No	No
Opportunity charging	No	no	Pantograph at the termi- nal (6-8min)
Overnight charging	Plug at the depot (5-6h)	Plug at the depot (5-6h)	Plug at the depot (2.5h)
On-board energy storage capacity	352kWh	324kWh	125kWh

#### LINE SPECIFICATIONS

Route number	L20	L34	L45	L47	H16
Typology of the line	City centre	City centre	City centre	City centre	City centre
Topography of the line	Flat and hilly	Flat and hilly	Flat and hilly	Flat and hilly	Flat
Length of the bus line	6.4km	10.9km	9.7km	9.3km	12.5km
Average commercial speed	12,5km/h	12.5km/h	12.5km/h	12.5km/h	12.5km/h
Total daily hours of operation	17h	16.75h	17h	17h	18h
Total daily hours operated in full electric	15-16h (win- ter) 12-13h (sum- mer)	15-16h (win- ter) 12-13h (sum- mer)	15h (winter) 12-13h (sum- mer)	15-16h (win- ter) 12-13h (sum- mer)	15-16h (win- ter) 12-13h (sum- mer)
Total km driven/vehicle/day	Winter: 170km Summer: 138km	Winter: 180km Summer: 138km	Winter: 155km Summer: 130km	Winter: 155km Summer: 130km	-

### BARCELONA (ES)

TRANSPORTS METROPOLITANS DE BARCELONA (TMB)



Vehicle: 1 x 12m BYD K9 (Variant of BYD 12m

Overseas)

Charging: Slow-charging at the depot

**Lines:** L45, L47

Total operation time/day: 15-16h (winter), 12-13h

(summer)

**Duration:** Since Jan 2014-Dec 2016

Nature of experience:

Demonstration

Funding: Self-funded

**Vehicles:** 2 x 18m Solaris Urbino 18 electric

Charging: Fast-charging at the terminal,

slow-charging at the depot

Line: H16

Total operation time/day: 15-16h (winter),

12-13h (summer)

**Duration:** May 2016-April 2017

Nature of experience:

Demonstration

Funding: EU (ZeEUS project)



BYD K9 (Variant of BYD 12m Overseas)



SOLARIS Urbino 18 electric

#### CLIMATE

The climate is warm and temperate in Barcelona. The rain falls mostly in winter, with relatively little rain in summer. The average annual rainfall is 612mm. The average annual temperature is 16.5°C. The warmest month of the year is July, with an average temperature of 24.1°C. At 9.8°C on average, January is the coldest month of the year.

### BARCELONA (ES)

AMB (BARCELONA METROPOLITAN AREA)



"Our e-bus operates a night service, which the inhabitants highly appreciate due to its quietness. This convinced us to continue to purchase electric buses for the night service and to begin with some electric buses in daily services."

Vehicles: 1 x 12m Irizar i2e

Charging: Slow-charging at the

depot

Lines: N16

Total operation time/day: 8h

**Duration:** From May 2016 and

ongoing

Nature of experience: Regular operation

Funding: Self-funded



IRIZAR i2e

#### **DESCRIPTION**

Within the ZeEUS project, we are evaluating 12m Irizar i2e purely electric buses (overnight charging) and 18m Solaris Urbino purely electric buses (overnight slow-charging, with opportunity charging at line terminals). Additionally, we operate a BYD K9 bus to test different lines. Following the test, we will evaluate results and make a decision on whether to buy the vehicles. Testing is the only way to experience and understand the operational characteristic of an electric bus, as it is a completely new technology.

#### **VEHICLE SPECIFICATIONS**

Vehicle Brand	1 x Irizar
Vehicle Model	i2e
Vehicle Length	12m
Total passenger capacity	80
Air Conditioning	Yes
Heating	Yes
Overnight charging	Plug at the depot (6-7h)
On-board energy storage capacity	275 kWh

#### LINE SPECIFICATIONS •

Route number	N16
Typology of the line	Metropolitan area
Topography of the line	Moderate
Length of the bus line	30km
Average distance between stops	200-300m
Average commercial speed	26km/h
Total daily hours of operation	8h
Total daily hours operated in full electric	8h
Total km driven/vehicle/day	150km

#### **CLIMATE**

The climate is warm and temperate in Barcelona. The rain falls mostly in winter, with relatively little rain in summer. The average annual rainfall is 612mm. The average annual temperature is 16.5°C. The warmest month of the year is July, with an average temperature of 24.1°C. At 9.8°C on average, January is the coldest month of the year.

### BILBAO (ES)

IRIZAR S. COOP



"Bilbao is the first public road transport service in the Basque region to incorporate electric vehicles into its fleet. Once again, Bilbao is at the forefront of technological innovation."

Vehicle: 2 x 12m IRIZAR i2e

Charging: Slow-charging at the

depot

Lines: Different lines

Total operation time/day: 14h-16h

**Duration:** From Dec 2016 and

ongoing

Nature of experience:

Regular operation

Funding: Self-funded



IRIZAR i2e

#### **DESCRIPTION**

Bilbao is once again at the forefront of technological innovation in the provision of its services with a clear vocation. On one hand, it is delivering continuous improvement and on the other, it is boosting the territory. This initiative is part of the city's commitment to seeking solutions that reduce the impact of transport on the environment with sustainable alternatives.

#### **VEHICLE SPECIFICATIONS**

Vehicle Brand	2 x Irizar
Vehicle Model	i2e
Vehicle Length	12m
Total passenger capacity	83
Air Conditioning	Yes
Heating	Yes
Overnight charging	Plug at the depot (7h)
On-board energy storage capacity	376kWh

#### LINE SPECIFICATIONS •

Route number	Different lines (average data)
Typology of the line	Mixed
Topography of the line	Moderate
Length of the bus line	Between 7 and 15km
Average commercial speed	12-16km/h
Total daily hours of operation	16h
Total daily hours operated in full electric	16h
Total km driven/vehicle/day	180-200km

#### **CLIMATE**

The climate in Bilbao is warm and temperate with an average annual temperature of 14.1°C. Around 1174mm of precipitation falls annually. The temperatures are highest on average in July, at around 19.9°C; January has the lowest, at around 8.9°C.

### DONOSTIA/SAN SEBASTIÁN (ES)

DBUS



"The introduction of the drivers to the vehicles has been successful. Following a proper communication and training strategy, all staff have adapted to the new vehicles. The participation of unions in the design of the driver's cockpit area has also helped in the acceptance of the vehicles among staff."

Vehicle: 3 x 12m IRIZAR i2e

**Charging:** Slow-charging at the

**Lines:** Different lines in the city centre (150-200km)

Total operation time/day: 14h

**Duration:** From July 2014 (1 vehicle) and March 2016 (2 vehicles) and ongoing

**Nature of experience:**Demonstration

Funding: Self-funded, national, EU



IRIZAR i2e

#### **DESCRIPTION**

Dbus is testing an Irizar I2E vehicle on various routes in the city centre (mainly line 26). The target is to adapt the vehicle to a line with no changes in the service, which would mean that the range of the vehicle was pushed to the limit every day. With this target in mind, the vehicle was designed in collaboration with Irizar and Dbus, setting the operational needs as a prerequisite. The bus will stay in operation until the end of its operational life (12 years).

#### **VEHICLE SPECIFICATIONS**

Vehicle Brand	3 x Irizar
Vehicle Model	i2e
Vehicle Length	12m
Total passenger capacity	75
Air Conditioning	Yes
Heating	Yes
Overnight charging	Plug at the depot (7h)
On-board energy storage capacity	340kWh

#### LINE SPECIFICATIONS •

Route number	26 (also 27, 17, 13)
Typology of the line	City centre
Topography of the line	Moderate
Length of the bus line	13.2km
Average commercial speed	17.2km/h
Total daily hours of operation	15h
Total daily hours operated in full electric	15h
Total km driven/vehicle/day	150-200km

#### **CLIMATE**

The city has a maritime climate with warm summers and cool, mild winters. The city averages 1650mm of precipitation annually. Average temperatures range from 8.4°C in January to 21.5°C in August.

## MADRID (ES)

**EMT DE MADRID** 



"We plan to renew our bus fleet with more CNG hybrid buses in order to improve air quality in Madrid."

**Vehicles:** 13 x 11.3m Castrosua

lempus

Charging: Slow-charging at the

depot

**Line:** 41, 119

Total operation time/day: 16h

Duration: Jan 2012-Jan 2014

Nature of experience: Pilot

Funding: Self-funded



Castrosua Tempus

#### **DESCRIPTION**

Operating e-buses in Madrid has posed us some challenges. The greatest was coordinating maintenance at the depot with the four hour charging time needed for the bus; however, we have overcome this problem. We now we plan to start operating 12-metre fully electric buses in 2018 in order to improve the air quality in Madrid.

#### **VEHICLE SPECIFICATIONS**

Vehicle Brand	13 x Castrosua
Vehicle Model	Tempus
Vehicle Length	11.3 m
Total passenger capacity	81
Air Conditioning	Yes
Heating	Yes
Overnight charging	Plug at the depot (4h)
On-board energy storage capacity	72kWh

#### LINE SPECIFICATIONS

Route number	41	119
Typology of the line	City centre	City centre
Topography of the line	Moderate	Moderate
Length of the bus line	6.6km	8km
Average distance between stops	328m	285m
Average commercial speed	11.5km/h	12.6km/h
Total daily hours of operation	16.5h	16.5h
Total daily hours operated in full electric	4.5h	4.5h
Total km driven/vehicle/day	200km	200km

#### **CLIMATE**

The climate is warm and temperate in Madrid, with an average annual temperature of 13.7°C. The rainfall averages 450 mm. The warmest month is July, with an average temperature of 24.0°C; the lowest is January, at around 5.0°C.

### VALLADOLID (ES)

**VECTIA MOBILITY S.L.** 



"VECTIA Plug-In Hybrid Technology allows a reduction in fossil fuel consumption of 30% and ensures zero-emission service at bus stops, the city centre, depots and the underground transport hub."

**Vehicles:** 5 x 12m Vectia Veris.12

Hybrid+

Charging: Fast-charging at the

terminal

Line: 7

Total operation time/day: 16h

Duration: June 2016-July 2017

Nature of experience: Testing

different technologies

**Funding:** City, EU (Lighthouse project - REMOURBAN)



Vectia Veris.12 Hybrid+

#### **DESCRIPTION**

The test consists of three different modes of operation of a plug-in hybrid 12m urban bus; hybrid mode (diesel-electric hybrid), partially full electric mode (100% electric in the zones and the remainder in hybrid mode, fast-charge at both ends of route) and fully electric mode (100% electric operation, fast-charge at both ends of route). The test will look at performance, total cost of ownership and pollutant emissions.

#### **VEHICLE SPECIFICATIONS**

Vehicle Brand	5 x Vectia
Vehicle Model	Veris.12 Hybrid+
Vehicle Length	12m
Total passenger capacity	85
Air Conditioning	Yes
Heating	Yes
Opportunity charging	Pantograph at the terminal (3-5min)
On-board energy storage capacity	24kWh

#### LINE SPECIFICATIONS

Route number	7
Typology of the line	City centre, metropolitan area including old town
Topography of the line	Flat
Length of the bus line	6km
Average commercial speed	10km/h
Total daily hours of operation	16h
Total daily hours operated in full electric	5.3h
Total km driven/vehicle/day	160 km

#### **CLIMATE**

Valladolid has a Mediterranean climate with hot summers and cool, windy winters. The mean daytime temperature is 12.7°C. The July average temperature is 22.3°C. The January average temperature is 4.2°C. Average annual precipitation is 435mm.

### **ALE MUNICIPATY (SE)**

**ALE KOMMUN MUNICIPALITY** 



"Ale Kommun will continue to work to improve its bus fleet. The Västra Götalands Region is in charge of public transport in our region and we, as a municipality, will continue to campaign for more electric vehicles on our roads. We are helping to electrify the general vehicle fleet by installing public charging stations and by providing an electric car pool for our inhabitants."

**Vehicle:** 1 x 9.2m Optare Solo EV

**Charging:** Fast-charging at the terminal, slow-charging at the

Line: Älvan

Total operation time/day: 10 h

**Duration:** Since Dec 2014 and

ongoing

Nature of experience:

Demonstration

Funding: Regional



Optare Solo EV

#### **DESCRIPTION**

The electric bus operates around a dense urban area in Ale called Älvängen. The objective is to contribute to more sustainable transport within the area and to reduce the number of cars at the train station, from where the bus ('Älvan') operates. The service has been very successful and received positive feedback from passengers.

#### **VEHICLE SPECIFICATIONS**

Vehicle Brand	1 x Optare
Vehicle Model	Solo EV
Vehicle Length	9.2m
Total passenger capacity	49
Air Conditioning	Yes
Heating	Yes
Opportunity charging	Plug at the terminal (3h)
Overnight charging	Plug at the depot (6h)
On-board energy storage capacity	150kWh

#### LINE SPECIFICATIONS

Route number	Älvan
Typology of the line	Suburban area
Topography of the line	Hilly
Length of the bus line	5km
Average commercial speed	20km/h
Total daily hours of operation	10 h
Total daily hours operated in full electric	10 h
Total km driven/vehicle/day	80km

#### **CLIMATE**

The climate in Ale is cold and temperate. Rainfall is significant, with precipitation averaging 631mm, March being the driest month and August the wettest. The average annual temperature is 4.4°C. The temperatures are highest on average in July, at around 16.0°C. At -7.0°C on average, January is the coldest month of the year.

## ÄNGELHOLM (SE)

**NOBINA EUROPE** 



**Vehicles:** 5 x 12m BYD K9-13C (Variant of BYD 12m Overseas)

Charging: Fast-charging at the

depot

**Lines:** 1, 2 and 3

Total operation time/day: 13h

Duration: Jan 2016-Dec 2019

Nature of experience: Pilot

Funding: Regional



BYD K9-13C (Variant of BYD 12 m Overseas)

#### **DESCRIPTION**

This pilot is part of the environmental strategy of Skånetrafiken (the local PTA), in order to evaluate the use of depot-charged battery buses in traffic systems in terms of total system efficiency, vehicle performance and customer appreciation. Eight urban buses are being tested, of which five are full battery electric buses leased by Nobina Fleet. Three remaining compressed natural gas (CNG) buses operate for reference. Following completion of the trial, the buses will continue to operate on the same route.

#### **VEHICLE SPECIFICATIONS**

Vehicle Brand	5 x BYD
Vehicle Model	K9-13C (Variant of BYD 12m Overseas)
Vehicle Length	12m
Total passenger capacity	70
Air Conditioning	Yes
Heating	Yes
Overnight charging	Plug at the depot (4.5h)
On-board energy storage capacity	292kWh

#### LINE SPECIFICATIONS •

Route number	1	2	3
Typology of the line	City centre/ suburban area	City centre/ suburban area	City centre/ suburban area
Topography of the line	Flat	Flat	Flat
Length of the bus line	7.1km	14.2km	9.7km
Average commercial speed	18.5km/h	18.5km/h	18.5km/h
Total daily hours of operation	13h	13h	13h
Total daily hours operated in full electric	13h	13h	13h
Total km driven/vehicle/day	250km	250km	250km

#### **CLIMATE**

In Ängelholm, the climate is warm and temperate. There is significant rainfall throughout the year. The average temperature is 7.8°C and average annual rainfall is 703mm. With an average of 17.0°C, July is the warmest month. In February, the average temperature is -0.6°C, which is the lowest average temperature for the whole year.

## ESKILSTUNA (SE)

TRANSDEV SWEDEN AB



**Vehicles:** 2 x 12m BYD (Variant of BYD 12m Overseas)

**Charging:** Slow-charging at the

Line: different lines

Total operation time/day: 11h

**Duration:** Since Nov 2015 and

ongoing

**Nature of experience:** Pilot to test the buses during different conditions

**Funding:** Self-funded, city, local authoritu



12m BYD (Variant of BYD 12m overseas) Source: bussmagazinet

#### **DESCRIPTION**

Eskilstuna is one of the leading cities in developing a quiet, attractive and climate-friendly bus fleet. The drivers who drove the electric buses during the pilot were satisfied and the buses passed the test in both winter cold and summer heat. The results of this pilot are so successful that the municipality, Trandev and Sörmlands Public Transportation Authority decided to purchase another 10 vehicles.

#### **VEHICLE SPECIFICATIONS**

Vehicle Brand	2 x BYD
Vehicle Model	Variant of BYD 12m Overseas
Vehicle Length	12m
Total passenger capacity	72
Air Conditioning	Yes
Heating	Yes
Overnight charging	Plug at the depot (3h)
On-board energy storage capacity	280-330kWh

#### LINE SPECIFICATIONS

Route number	Several different lines
Typology of the line	City centre
Topography of the line	Moderate
Length of the bus line	N/A
Average commercial speed	25km/h
Total daily hours of operation	11h
Total daily hours operated in full electric	11h
Total km driven/vehicle/day	250km

#### **CLIMATE**

In Eskilstuna, the climate is cold and temperate. There is a great deal of rainfall with a year average of 574mm. The temperature here averages 6.2°C. The warmest month of the year is July, with an average temperature of 17.0°C. The lowest average temperatures in the year occur in February, when it is around -3.7°C.

### **GOTHENBURG (SE)**

VÄSTTRAFIK AB



"Our project combines both electric hybrids and fully electric buses that run together on line 55. The biggest challenge for us was working together with 15 partners, as there were many different perspectives and focuses. We aim to create an electric bus line that can make a difference for our customers and the environment."

**Vehicles:** 3 x 10 m Volvo (prototype); 7 x 12 m Volvo 7900

**Charging:** Fast-charging at the terminal and at selected bus stops, slow-charging at the depot

Line: 55

Total operation time/day: 13h

Duration: June 2015-June 2018

**Nature of experience:**Demonstration

**Funding:** Regional, EU (European Bus System of the Future 2)



Volvo 10m (prototype)



Volvo 7900 Electric Hybrid

### CLIMATE

#### **DESCRIPTION**

With the goal of reducing  ${\rm CO}_2$  emissions by 80% by 2020, seven plug-in hybrids and three fully electric buses are used on route 55, which connects two university campuses in Gothenburg. The route is around 8km long and we have 100,000 passengers per month, with high satisfaction levels among drivers and customer satisfaction levels of 100%. The project is a collaboration between 15 partners, including Volvo, the University of Chalmers, Västtrafik and the Region of Västra Götaland.

#### VEHICLE SPECIFICATIONS

Vehicle Brand	3 x Volvo	7 x Volvo
Vehicle Model	10m (prototype)	7900 Electric Hybrid
Vehicle Length	10 m	12m
Total passenger capacity	76	70
Air Conditioning	Yes	Yes
Heating	Yes	Yes
Opportunity charging	Pantograph at the terminal and selected stops (3-6min)	
Overnight charging	Plug at the depot (4h)	
On-board energy storage capacity	76kWh	

#### LINE SPECIFICATIONS

Route number	55
Typology of the line	City centre
Topography of the line	Moderate
Length of the bus line	8km
Average commercial speed	18km/h
Total daily hours of operation	13h
Total daily hours operated in full electric	13h (Volvo Hybrid 12m) and 10h (Volvo 10m)
Total km driven/vehicle/day	156km

Gothenburg has a maritime climate. Despite its northern latitude, temperatures are quite mild throughout the year and warmer than places of similar latitude. Summers are warm and pleasant, with average high temperatures of 19°C to 20°C, although temperatures of 25-30°C do occur. Winters are cold and windy, with temperatures of around 0°C, though it rarely drops below -15°C. The average annual precipitation is 791mm.

## ORUST (SE)

ORUST KRETSLOPPSAKADEMI



#### **VEHICLE SPECIFICATIONS**

Vehicle Brand	1 x Optare	1 x Ebusco	1 x BYD
Vehicle Model	Solo SR EV	2.0	Variant of BYD 12m Overseas
Vehicle Length	9m	12m	12m
Total passenger capacity	49	90	87
Air Conditioning	Yes	Yes	Yes
Heating	Yes	Yes	Yes
Opportunity charging	15min	N/A	N/A
Overnight charging	Plug at the depot (8h)	N/A	N/A
On-board energy storage capacity	92kWh	311kWh	220 kWh

### LINE SPECIFICATIONS •

Route number	Göksäterlinjen
Typology of the line	Rural areas
Topography of the line	Moderate
Length of the bus line	50km
Average commercial speed	40 km/h
Total daily hours of operation	9h
Total daily hours operated in full electric	9h
Total km driven/vehicle/day	150km (Optare Solo SR EV), 400km (Ebusco 2.0), 250km (BYD Overseas)

#### **CLIMATE**

The climate is mild and generally warm and temperate. Orust has a significant amount of rainfall during the year, with an annual average of 724mm. The average temperature is 7.2°C. With an average temperature of 16.3°C, July is the hottest month of the year. February has the lowest average temperature of the year, at -1.7°C.

# SÖDERTÄLJE (SE)

STOCKHOLMS LÄNS LANDSTING TRAFFIC ADMINISTRATION



"Stockholm County has set ambitious targets for reducing greenhouse gas emissions. Therefore it is investing significant effort in transitioning the bus fleet to renewable energy sources."

**Vehicle:** 1 x 12m Scania Citywide LE4x2

**Charging:** Fast-charging at a bus stop, slow-charging at the depot

**Lines:** 755

Total operation time/day: 12h

**Duration:** Dec 2016 - Dec 2017

**Nature of experience:** Demonstration

Funding: Self-funded, national



**CLIMATE** 

#### **DESCRIPTION**

Stockholms Läns Landsting (SLL) is testing induction-charged plug-in hybrid bus in Södertälje, with overnight conductive charging at the depot. The purpose of the project is to ascertain whether this new charging technology is applicable on a larger scale. The operation supports the objective of a reduction in energy consumption from public transport.

#### **VEHICLE SPECIFICATIONS**

Vehicle Brand	1 x Scania
Vehicle Model	Citywide LE4x2
Vehicle Length	12m
Total passenger capacity	75
Air Conditioning	Yes
Heating	Yes
Opportunity charging	Induction at one selected bus stop (7min.)
Overnight charging	Plug at the depot (overnight)
On-board energy storage capacity	56kWh

#### LINE SPECIFICATIONS •

Route number	755
Typology of the line	Mixed
Topography of the line	Moderate
Length of the bus line	5km
Average distance between stops	630 m
Average commercial speed	16.6km/h
Total daily hours of operation	12h
Total daily hours operated in full electric	12h (if charging accomplished)
Total km driven/vehicle/day	190km

In Södertälje, the climate is warm and temperate, with an average annual temperature is 6.8°C. It has a significant amount of rainfall during the year, averaging 525mm. The July is the warmest month, with an average temperature of 17.4°C. February has the lowest average temperature at, -2.9°C.

### STOCKHOLM (SE)

STOCKHOLMS LÄNS LANDSTING - TRAFFIC ADMINISTRATION



"Stockholm has set ambitious targets for climate gases and has therefore put significant effort into transferring the bus fleet towards renewable fuel. Today 100% of the buses run on renewable fuel."

**Vehicles:** 8 x 12m Volvo 7900 Electric Hybrid

**Charging:** Fast-charging at selected bus stops, slow-charging at the depot

**Line:** 73

Total operation time/day: 14.75h

Duration: March 2015-Dec 2016

**Nature of experience:** Demonstration

Funding: Self-funded, EU



#### **DESCRIPTION**

Within the framework of the ZeEUS project SLL tested plug-in hybrid buses with fast charging stations in terminals and overnight charging at the depot. The operation supported the objective of 87% of the bus fleet running on renewable fuel by the end of 2016

#### **VEHICLE SPECIFICATIONS**

Vehicle Brand	8 x Volvo
Vehicle Model	7900 Electric Hybrid
Vehicle Length	12m
Total passenger capacity	71
Air Conditioning	Yes
Heating	Yes
Opportunity charging	Pantograph at selected bus stops (6min)
Overnight charging	Plug at the depot (2h)
On-board energy storage capacity	19kWh

#### LINE SPECIFICATIONS

Route number	73
Typology of the line	Metropolitan area
Topography of the line	Moderate
Length of the bus line	7km
Average commercial speed	13km/h
Total daily hours of operation	14.75h
Total daily hours operated in full electric	10.9-12.5h
Total km driven/vehicle/day	100km

#### **CLIMATE**

The climate is warm and temperate. Stockholm has a significant amount of rainfall during the year, with an annual average of 527mm. The average annual temperature in Stockholm is 7.0 °C. The warmest month of the year is July, with an average temperature of 17.9 °C. February has the lowest average temperature of the year, at -2.6 °C.

## UMEÅ (SE)

UMEÅ KOMMUNFÖRETAG AB (PART OF UMEA MUNICIPALITY)



"Umeå Municipality plans to replace all diesel vehicles on our biggest routes with fully electric buses. This will require at least 24 additional electric buses, which will cover 80% of the services."

Vehicles: 6 x 12m Hybricon Artic Whisper HAW 12 LE; 3 x 18m Hybricon Artic Whisper HAW 18 LE 4WD

**Charging:** Fast-charging at selected bus stops, slow-charging at the depot

Lines: 6, 9, 80

Total operation time/day: 18h

**Duration:** Since Oct 2015 and

ongoing

**Nature of experience:** Demonstration

Funding: Self-funded



Hybricon Artic Whisper HAW 12 LE



Hybricon Artic Whisper HAW 18 LE 4WD

#### **CLIMATE**

#### **DESCRIPTION**

As long ago as 2010, Umeå Municipality recognised the positive impact of electrical technology and in particular fully electric buses. This has created opportunities for us in Umeå to solve growing environmental problems, at both local and global levels. For Umeå – which has been experiencing strong growth for several decades – the introduction of quickly rechargeable electric buses is an opportunity to solve local environmental and noise-related problems in the city centre.

#### **VEHICLE SPECIFICATIONS**

Vehicle Brand	6 x Hybricon Artic Whisper	3 x Hybricon Artic Whisper
Vehicle Model	HAW 12 LE	HAW 18 LE 4WD
Vehicle Length	12m	18m
Total passenger capacity	65	100
Air Conditioning	Yes	Yes
Heating	Yes	Yes
Opportunity charging	Pantograph at selected bus stops (3-5min)	Pantograph at selected bus stops (3-5min)
Overnight charging	Plug at the depot (4h)	Plug at the depot (4h)
On-board energy storage capacity	80kWh	80kWh

#### LINE SPECIFICATIONS

Route number	6	9	80
Typology of the line	City centre, suburban area	City centre, suburban area	City centre, suburban area
Topography of the line	Moderate	Moderate	Moderate
Length of the bus line	15km	16km	14km
Average commercial speed	20km/h	20km/h	30km/h
Total daily hours of operation	18h	18h	18h
Total daily hours operated in full electric	18h	18h	18h
Total km driven/vehicle/day	250km	250km	260km

The climate is cold and temperate. There is significant rainfall throughout the year in Umeå, with an annual average of 572mm. The average temperature is 2.7°C. Temperatures are highest on average in July, at around 15.9°C. The lowest average temperature of the year is in January, at -9.7°C.

## VÄRNAMO (SE)

JÖNKÖPINGS LÄNSTRAFIK



"As a small town, the greatest challenge we had to overcome was the infrastructure investments required, which are expensive. However, we were able to completely change the bus concept rapidly, due to the small fleet size (only four buses)."

**Vehicle:** 4 x 12m Volvo 7900

Electric Hybrid

**Charging:** Fast-charging at selected bus stops, slow-charging

at the depot

Lines: 51, 52 and 53
Total operation time/day:

Approx. 15.5h

**Duration:** From Sept 2017 and

ongoing

Nature of experience: Regular

operation

Funding: Regional



Volvo 7900 Electric Hybrid

#### **DESCRIPTION**

In Värnamo, by converting the whole fleet to e-buses, we are providing the town with silent and clean public transportation. This first test represents an initial experience, which will be very valuable for the future and can help us to collect data for further e-bus projects.

#### **VEHICLE SPECIFICATIONS**

Vehicle Brand	4 x Volvo
Vehicle Model	7900 Electric Hybrid
Vehicle Length	12m
Total passenger capacity	95
Air Conditioning	Yes
Heating	Yes
Opportunity charging	Pantograph with a descending arm at selected bus stops (5-7min.)
Overnight charging	Plug at the depot (7h)

#### LINE SPECIFICATIONS

Route number	51	52	53
Typology of the line	City centre	City centre	City centre
Topography of the line	Moderate, flat	Flat	Flat
Length of the bus line	9.1km	7.1km	8.6km
Average commercial speed	18.2 km/h	14.2 km/h	17.2km/h
Total daily hours of operation	Approx. 17.5h Mon-Fri, 11.5h Sat, 10.5h Sun	Approx. 17h Mon-Fri, 11.5h Sat, 10.5h Sun	Approx. 17h Mon-Fri, 11.5h Sat, 10.5h Sun
Total daily hours operated in full electric	Approx. 80% of running time	Approx. 80% of running time	Approx. 80% of running time
Total km driven/vehicle/day	309km Mon-Fri, 109km Sat, 100km Sun	241km Mon-Fri, 85km Sat, 78km Sun	292km Mon-Fri, 103km Sat, 95km Sun
Total km driven/vehicle/day	Approx. 140 km	Approx. 225km	Approx. 196km

#### **CLIMATE**

Värnamo's climate is classified as warm and temperate, with an average annual temperature of 6.3°C. Around 718mm of precipitation falls annually. The temperatures are highest on average in July, at around 15.7°C; the lowest is January, at around -2.5°C.

# VÄSTERÅS (SE)

VÄSTERÅS LOKALTRAFIK AB



"This step towards electrical operation was made without the infrastructure being ready, and we needed a bigger battery than normally required. However, the experience we gained will help us to develop an optimal infrastructure in the near future"

**Vehicle:** 1 x 12m Solaris Urbino 12 electric

**Charging:** Fast-charging at the terminal and the depot

Lines: 4

Total operation time/day: 9h

**Duration:** From Dec 2014 and

Nature of experience: Pilot

Funding: EU - Baltic biogas bus



Solaris Urbino 12 electric

#### **DESCRIPTION**

Västerås Lokaltrafik runs a fully electric bus with biogas heating. When ordered, this was the first of its kind; its operating range and function with biogas heating were theoretical, so the bus needed live testing in real-world traffic conditions and climate. The data obtained to date is satisfactory, even in winter. The pilot is a part of a sustainable strategy for the Region of Västmanland.

#### **VEHICLE SPECIFICATIONS**

Vehicle Brand	1 x Solaris
Vehicle Model	Urbino 12 electric
Vehicle Length	12m
Total passenger capacity	65
Air Conditioning	Yes
Heating	Yes
Opportunity charging	Plug at the terminal (1h)
Overnight charging	Plug at the depot (2h)
On-board energy storage capacity	160kWh

#### LINE SPECIFICATIONS

Route number	4
Typology of the line	Urban area
Topography of the line	Flat
Length of the bus line	12.3km
Average commercial speed	25km/h
Total daily hours of operation	9h
Total daily hours operated in full electric	9h
Total km driven/vehicle/day	100km

#### **CLIMATE**

The climate is cold and temperate. There is a great deal of rainfall in Västerås, with an annual average of 570mm. The average annual temperature is 6.0°C. July is the warmest month of the year, with an average temperature of 16.8°C. The lowest average temperatures occur in February, when it is around -4.1°C, with lowest temperatures reaching -25°C.

### GENEVA (CH)

TRANSPORTS PUBLICS GENEVOIS



"The biggest challenge was to coordinate the various partners around an innovative idea - manufacturer, operator and

Vehicle: 1 x 18.75m TOSA articulated bus

Charging: Fast-charging at the stops, slow-charging at the depot

Line: Airport shuttle

Total operation time/day: 8h Duration: May 2013-May 2016

Nature of experience: Pilot

Funding: Self-funded, local



TOSA articulated bus

**Vehicles:** 33 x 18.61m Van Hool/

Charging: Overhead wires via connecting poles en route, slowcharging at the depot

Line: 7

Total operation time/day: 20h **Duration:** April 2015-May 2016 Nature of experience: Daily

Funding: Self-funded



Van Hool/Vossloh Kiepe Exqui.City 18T

#### **CLIMATE**

#### **DESCRIPTION**

As part of the electric mobility development strategy, TPG - a local operator in Geneva – purchased one articulated bus from TOSA and is conducting a pilot test. Following a three-year trial, TPG plans to continue to operate the vehicle and to introduce a 12km line with charging at stops and terminals.

#### **VEHICLE SPECIFICATIONS**

Vehicle Brand	1 x TOSA	33 x Van Hool/ Vossloh Kiepe
Vehicle Model	Articulated bus	Exqui.City 18T
Vehicle Length	18.75m 18.61m	
Total passenger capacity	133	131
Air Conditioning	Yes	Yes
Heating	Yes	Yes
Opportunity charging	Articulated arm at the terminal (5min) and selected bus stops (20s)	Overhead wires via connecting poles en route
Overnight charging	Articulated arm at the depot (30- 40min)	On line at the depot with connection poles for batteries cells balancing (15- 25min)
On-board energy storage capacity	40kWh	28kWh

#### LINE SPECIFICATIONS •

Route number	Shuttle between airport and exhibition centre	7
Typology of the line	City centre	City centre
Topography of the line	Moderate	Moderate
Length of the bus line	1km	10 km
Average commercial speed	16.75km/h	16.75km/h
Total daily hours of operation	8h	20h
Total daily hours operated in full electric	8h	20h
Total km driven/vehicle/day	30km	10 km

Geneva's climate is classified as warm and temperate. Rainfall in the city is significant, with an annual average of 934mm. The average annual temperature is 10.3°C. The temperatures are highest on average in July, at around 19.7°C. At 1.1°C on average, January is the coldest month of the year.

### INTERLAKEN (CH)

**POSTBUS SWITZERLAND** 





"Our goal is to go for a complete emission free system (including electric heating and air conditioning). To do so, we want first to see the limits and the possible challenges of a whole electric bus fleet, therefore this first experience with an e-bus is going to be extremely useful for us."

Vehicle: 1 x 12m Ebusco 2.1

Charging: Slow-charging at the

depot

**Line:** 31.102, 31.103

Total operation time/day: 14h

**Duration:** Oct 2017 - Aug 2020

**Nature of experience:** Regular Operation

Funding: Self-funded



Ebusco 2.1

#### **DESCRIPTION**

We want to gain experience with the supplier and the needed infrastructure. Furthermore, we will investigate if the implementation of electric buses in the public transport is applicable for PostBus.

#### **VEHICLE SPECIFICATIONS**

Vehicle Brand	1 x Ebusco
Vehicle Model	2.1
Vehicle Length	12m
Total passenger capacity	84
Air Conditioning	Yes
Heating	Yes
Overnight charging	Plug at the depot (6h)
On-board energy storage capacity	311kWh

#### LINE SPECIFICATIONS .

Route number	31.102 31.103	
Typology of the line	Suburban	Suburban
Topography of the line	Moderate/flat	Moderate/flat
Length of the bus line	10 km	5km
Average distance between stops	500m	800m
Average commercial speed	<40km/h <40km/h	
Total daily hours of operation	14h 14h	
Total daily hours operated in full electric	14h	14h
Total km driven/vehicle/day	200-250km	

#### CLIMATE

The climate in Interlaken is warm and temperate. The average annual temperature is 8.8°C. Rainfall averages 911mm annually. The warmest month of the year is July with an average temperature of 17.8°C. The lowest average temperatures in the year occur in January, when it is around -0.1°C.

## LUCERNE (CH)

VERKEHRSBETRIEBE LUZERN AG



"In the near future, we wish to continue to operate trolleybuses. Batteries for trolleybuses will become more powerful in the future, allowing for greater flexibility in the system and for improved customer comfort. In addition, we are also interested in developing hybrid and electric buses."

**Vehicle:** 4 x 18.74m HESS SwissTrolley BGT-N2D

**Charging:** In motion charging with trolleybus overhead line

Lines: 7

**Total operation time/day:** 19.9h **Duration:** From Oct 2016 and

ongoing

Nature of experience: Regular

operation

Funding: Self-funded



HESS SwissTrolley BGT-N2D

**Vehicle:** 26 x 24.72m HESS lighTram Trolley BGGT-N2D

Charging: In motion charging with

Lines: 1 and 2

Total operation time/day: 20.1-20.6h

**Duration:** From June 2014 and

ongoing

Nature of experience: Regular

operation

Funding: Self-funded



HESS Light Tram BGGT-N2D

#### **VEHICLE SPECIFICATIONS**

Vehicle Brand	4 x HESS	26 x HESS
Vehicle Model	SwissTrolley BGT- N2D	Light Tram BG- GT-N2D
Vehicle Length	18.74m	24.72m
Total passenger capacity	147	221
Air Conditioning	Yes	Yes
Heating	Yes	Yes
Opportunity charging	In motion charging with trolleybus overhead line	
On-board energy storage capacity	21kWh	23kWh

#### LINE SPECIFICATIONS

Route number	1	2	7
Typology of the line	City centre	City centre	City centre
Topography of the line	Moderate	Hilly	Hilly
Length of the bus line	7.9km	5.6km	5.2km
Average distance between stops	290m	330m	235m
Average commercial speed	16km/h	16km/h	14km/h
Total daily hours of operation	20.6h	20.1h	19.9h
Total daily hours operated in full electric	20.6h	20.1h	19.9h
Total km driven/vehicle/day	170 km	170 km	170 km

#### **CLIMATE**

Lucerne's climate is warm and temperate. The average annual temperature is 9.2°C. Rainfall is significant and averages 1123mm annually. The highest average temperature is in July at around 18.3°C. January is the coldest month, with temperatures averaging 0.2°C.

# INVERNESS (UK)

STAGECOACH NORTH SCOTLAND



**Vehicles:** 6 x 10.2m Optare Solo EV

**Charging:** Fast-charging at the terminal, slow-charging at the depot

Line: 7

Total operation time/day: 10-12h

Duration: June 2015-June 2018

Nature of experience: Testing

different technologies

Funding: Self-funded, national



Optare Solo EV

#### **DESCRIPTION**

As a part of the 'Zero emissions within the city' strategy, Stagecoach North Scotland purchased six Solo EV buses, manufactured by Optare, to test whether the technology can deliver the required mileage and reliability in a challenging climate. Following the trial, the buses will continue to operate on the same route.

#### **VEHICLE SPECIFICATIONS**

Vehicle Brand	6 x Optare
Vehicle Model	Solo EV
Vehicle Length	10.2m
Total passenger capacity	49
Air Conditioning	N/A
Heating	Yes
Opportunity charging	Plug at the terminal (1h)
Overnight charging	Plug at the depot (6h)
On-board energy storage capacity	150kWh

#### LINE SPECIFICATIONS

Route number	7
Typology of the line	City centre
Topography of the line	Moderate
Length of the bus line	39km
Average commercial speed	N/A
Total daily hours of operation	10-12h
Total daily hours operated in full electric	10-12h
Total km driven/vehicle/day	160 km

#### **CLIMATE**

Inverness has a maritime climate, but it is one of the driest areas in Scotland. There are around 18.3 days of falling snow per year. In January, the average high temperature is 6.9°C and in July it is 18.9°C.

# LIVERPOOL (UK)

YUTONG



**Vehicles:** 1 x 12m Yutong E12LF

Charging: Slow-charging at the

depoi

Line: 26

Total operation time/day: 10 h

Duration: Feb 2017 - May 2017

Nature of experience:

Demonstration



Yutong E12LF

#### **VEHICLE SPECIFICATIONS**

Vehicle Brand	1 x Yutong
Vehicle Model	E12LF
Vehicle Length:	12m
Total passenger capacity	73
Air Conditioning	Yes
Heating	Yes
Overnight charging	Plug at the depot (3.5h)
On-board energy storage capacity	295kWh

#### LINE SPECIFICATIONS

Route number	26
Typology of the line	City centre
Topography of the line	Moderate
Length of the bus line	14.8km
Average distance between stops	548m
Average commercial speed	17km/h
Total daily hours of operation	10 h
Total daily hours operated in full electric	10 h
Total km driven/vehicle/day	150km

#### **CLIMATE**

The climate in Liverpool is warm and temperate, with an average annual temperature of 9.4°C. Rainfall averages 796mm annually. The warmest month of the year is July, with an average temperature of 15.5°C. The lowest average temperature, of around 3.5°C, is in February.

# LONDON (UK)

TRANSPORT FOR LONDON



"The next steps will be to introduce the first fully electric bus route – route 507/521. At the same time, we will continue to explore other low-emission technologies, such as pantograph charging and harnessing energy from existing grid power sources, such as the Underground network."

#### **DESCRIPTION**

There are currently 71 pure electric buses in the London fleet, and with a further six routes to be converted to electric, three by spring 2018 and a further three between 2018 and 2019, bringing the total pure electric bus fleet to 170.

#### **VEHICLE SPECIFICATIONS**

Vehicle Brand	2 x BYD	51 x BYD/ADL	5 x BYD	13 x Optare	2 x Irizar	3 x ADL
Vehicle Model	K9A (Variant of BYD 12m Overseas)	Enviro200EV	K8SR (Variant of BYD Double Decker)	Metrocity EV	i2e	Enviro400VE
Vehicle Length	12m	12m	10.9m	10.6m	12m	10.3m
Total passenger capacity	60	86	87	60	60	83
Air Conditioning	No	No	No	No	No	No
Heating	Yes	Yes	Yes	Yes	Yes	Yes
Opportunity charging	No	No	No	No	No	Induction at the terminals (10 min)
Overnight charging	Plug at the depot (6h)	Plug at the depot (6h)	Plug at the depot (6h)	Plug at the depot (6h)	Plug at the depot (6h)	Plug at the depot (6h)
On-board energy storage capacity	324-350kWh	324kWh	324kWh	92kWh	282kWh	60kWh

#### LINE SPECIFICATIONS

Route number	507/521	312	H98	98	69	108
Typology of the line		City urban			City cen- tre/urban	
Topography of the line	Flat	Moderate	Moderate	Moderate	Flat	Moderate
Length of the bus line	11km	9km	13km	11km	11km	17km
Average distance between stops	350m-400m					
Average commercial speed	12km/h 15km/h 15km/h 10km/h 12km/h 16km/h			16km/h		
Total daily hours of operation	11.2h-12.8h					
Total daily hours operated in full electric	11.2h-12.8h					
Total km driven/vehicle/day	150-250km					

# LONDON (UK)

#### TRANSPORT FOR LONDON

Vehicles: 2 x 12m BYD K9A (Variant of BYD 12m Overseas)

Charging: Slow-charging at the depot

Line: 507/521

Total operation time/day: 16h Duration: Dec 2013-Sept 2016

Nature of experience: Demonstration

Funding: Self-funded

**Vehicles:** 51 x 12m BYD/ADL Enviro200EV **Charging:** Slow-charging at the depot

Line: 507/521

Total operation time/day: 16h Duration: Aug 2016-2030

Nature of experience: Regular service

Funding: Bus contract

**Vehicles:** 5 x 10.9m BYD K8SR (Variant of BYD Double Decker)

**Charging:** Slow-charging at the depot

**Line:** 98

Total operation time/day: 16h

**Duration:** Since April 2016 and ongoing **Nature of experience:** Demonstration

Funding: Self-funded

**Vehicles:** 13 x 10.6m Optare Metrocity **Charging:** Slow-charging at the depot

**Lines:** 312 and H98

Total operation time/day: 16h

Duration: Since April 2014, Dec 2014 and Sept 2015 and ongoing

Nature of experience: Demonstration, regular operation

Funding: Self-funded

**Vehicles:** 2 x 12m Irizar i2e

Charging: Slow-charging at the depot

**Line:** 108

Total operation time/day: 16h

**Duration:** Since April 2016 and ongoing **Nature of experience:** Regular operation

**Funding:** Bus contracts

Vehicles: 3 x 10.2m ADL E400H

Charging: Fast-charging at terminals, slow-charging at the depot

**Line:** 69

Total operation time/day: 16h
Duration: Nov 2015 - April 2017
Nature of experience: Demonstration
Funding: Self-funded, EU, contracts

Transport for London



BYD K9A (Variant of BYD 12m Overseas)



BYD slash ADL Enviro200EV



BYD K8SR (Variant of BYD Double Decker)



Optare Metrocity EV



Irizar i2e



ADL E400H

#### **CLIMATE**

The climate is warm and temperate. London has a significant amount of rainfall during the year, with an annual average of 621mm. The average annual temperature is 11.1°C. The warmest month of the year is July, with an average temperature of 18.7°C. January has the lowest average temperature of the year, at 4.9°C.

# MANCHESTER (UK)

TRANSPORT FOR GREATER MANCHESTER



"The Greater Manchester Transport Strategy 2040 places a strong emphasis on low-emission growth and smart mobility. The Strategy includes the ambition that, by 2040, TfGM will deliver a low-emission transport system to meet the ambitious carbon reduction targets and to eradicate poor air quality caused by transport in Greater Manchester."

**Vehicles:** 3 x 9.5m Optare Versa EV

**Charging:** Fast-charging at the terminal, slow-charging at the depot

Lines: MS1, MS2, MS3

Total operation time/day: 12h

**Duration:** Since April 2003 and ongoing

**Nature of experience:** Regular city centre link service

**Funding:** Local authority, national funding



Optare Versa EV

#### **DESCRIPTION**

TfGM provides a free Metro-shuttle bus service linking main rail stations, car parks, shopping areas and businesses in Manchester city centre. There are three circular routes, carrying a combined average of 30,000 passengers per week, and operated by 20 Optare low-carbon emission buses, three of which are fully electric.

#### **VEHICLE SPECIFICATIONS**

Vehicle Brand	3 x Optare
Vehicle Model	Versa EV
Vehicle Length	9.5m
Total passenger capacity	57
Air Conditioning	No
Heating	Yes
Opportunity charging	Plug at the terminal (2h)
Overnight charging	Plug at the depot (6h)
On-board energy storage capacity	Two packs assembled in series, consisting of 26 lithium iron magnesium phosphate batteries per pack

#### LINE SPECIFICATIONS

Route number	MS1	MS2	MS3
Typology of the line	City centre	City centre	City centre
Topography of the line	Flat	Flat	Flat
Length of the bus line	6km	6km	6km
Average commercial speed	18km/h	18km/h	18km/h
Total daily hours of operation	12h	12h	12h
Total daily hours operated in full electric	12h	12h	12h
Total km driven/vehicle/day	150km	150km	150km

#### **CLIMATE**

The climate here is mild, and generally warm and temperate. Manchester has a significant amount of rainfall during the year, with an annual average of 929mm. The average annual temperature is 10.5°C. With an average temperature of 17.8°C, July is the hottest month of the year. January has the lowest average temperature of the year, at 4.3°C.

# NOTTINGHAM (UK)

NOTTINGHAM CITY COUNCIL



"Despite the government funding available for electric buses, this still leaves the problem of meeting the match-funding requirements. The cuts in government grants to local authorities have made this more difficult. We have found funding from the workplace parking levy (a type of congestion charge for companies), as well as using the low carbon emission bus grant provided by the government."

#### **DESCRIPTION**

We began purchasing our pure electric buses in 2010 and commenced operations with them in 2012. We currently have a fleet of 54 ebuses, runby one operator. Thirteen further long-range electric buses will be delivered shortly. We have worked closely with vehicle and charging equipment manufacturers to improve performance over the years.

#### **VEHICLE SPECIFICATIONS**

Vehicle Brand	35 x Optare	10 x Optare	13 x BYD
Vehicle Model	Solo EV	Versa EV	K9 (Variant of BYD 12m Overseas)
Vehicle Length	9.5 m	10.5m	12m
Total passenger capacity	43	57	65
Air Conditioning	Driver only	Driver only	Driver only
Heating	Yes	Yes	Yes
Opportunity charging	Plug at the terminal and depot (2h)	Plug at the terminal and depot (2h)	-
Overnight charging	Plug at the depot (6h)	Plug at the depot (6h)	Plug at the depot (4.5h)
On-board energy storage capacity	95kWh	95kWh	345kWh

#### LINE SPECIFICATIONS

Route number	Medilink	Localink L1	Centrelink	Ecolink
Typology of the line	Suburban, ring road	City centre, suburban	City centre	City centre
Topography of the line	Moderate	moderate	Moderate	Moderate
Length of the bus line	24km	19.7km	5.84km (A-B), 5.74km (B-A)	9.41km (A-B), 7.50km (B-A)
Average distance between stops	N/A	N/A	1005m	423m
Average commercial speed	17.5km/h	No data	22km/h	Approx. 22km/h
Total daily hours of operation	15h	8.16h	13h Mon-Fri, 12h Sat	14h
Total daily hours operated in full electric	15h	8.16h	13h Mon-Fri, 12h Sat	14h
Total km driven/vehicle/day	100km	100km	183km Mon-Fri, 170.28km Sat	228.51km Mon-Fri, 91.88km Sat

# NOTTINGHAM (UK)

NOTTINGHAM CITY COUNCIL



**Vehicles:** 35 x 9.5m Optare Solo EV; 10 x 10.5m

Optare Versa EV

Charging: Fast-charging at the terminal and

depot, slow-charging at the depot

Lines: Locallink L1, Medilink

Total operation time/day: 15h

**Duration:** Since June 2012 and ongoing

Nature of experience: Commercial operation

Funding: City, regional, national, EU

**Vehicles:** 13 x 12m BYD K9 (Variant of BYD 12m

Overseas)

Charging: Slow-charging at the depot

Line: Centrelink, Ecolink

Total operation time/day: 13h Mo-Fri, 12h Sat and 14h

respectively

**Duration:** From January 2017 and ongoing

Nature of experience: Regular operation

Funding: Local



Optare Solo EV



Optare Versa EV



BYD K9 (Variant of BYD 12m Overseas)

#### **CLIMATE**

The climate is cold and temperate in Nottingham. The average annual temperature is 9.8°C. The rainfall averages 648mm. The warmest month of the year is July, with an average temperature of 17.2°C. The lowest average temperatures in the year occur in January, when it is around 2.9°C.

# YORK (UK)

FIRST YORK



"The greatest challenge has been to ensure that drivers and staff embrace this new technology and apply smart energy management together with energy efficient driving techniques. In the future, we wish to introduce new low/zero-emission vehicles and develop the first fully electric double-deck bus in the region."

**Vehicle:** 12 x 11.1m Optare Versa

ΕV

**Charging:** Fast-charging at the terminal, slow-charging at the

Line: 9, 59

Total operation time/day: 13-15h

**Duration:** From May 2014 and

ongoing

Nature of experience: Regular Operation

Funding: National, self-funded



Optare Versa EV

#### **VEHICLE SPECIFICATIONS**

Vehicle Brand	12 x Optare
Vehicle Model	Versa EV
Vehicle Length	11.1m
Total passenger capacity	58
Air Conditioning	No
Heating	Yes (diesel heater)
Opportunity charging	Plug at the terminal (50min.)
Overnight charging	Plug at the depot (6-7h)
On-board energy storage capacity	92kWh

#### LINE SPECIFICATIONS

Route number	9	59
Typology of the line	City centre	City centre
Topography of the line	Flat	Flat
Length of the bus line	11km	13km
Average distance between stops	2,000m	2,500m
Average commercial speed	15km/h	20km/h
Total daily hours of operation	15h	13h
Total daily hours operated in full electric	15h	13h
Total km driven/vehicle/day	200km	180 km

#### CLIMATE

York's climate is classified as warm and temperate, with an average annual temperature of 9.3 °C. The city has significant rainfall, averaging 621mm annually. The warmest month of the year is July, with an average temperature of 15.6 °C; the lowest is January, at around 3.4 °C.

# CHAPTER 3: MANUFACTURERS

# ALEXANDER DENNIS LIMITED



#### **COMPANY PROFILE**

Alexander Dennis Limited (ADL) is the UK's leading bus and coach manufacturer, employing around 2,500 people at facilities in the UK, North America and Asia. One of the fastest-growing bus and coach builders in western Europe, ADL produces a wide range of innovative and fuel-efficient, low-floor single- and double-decker buses, including low- and zero-emission vehicles.









BYD ADL Enviro200EV

#### CONTACT

Company website: www.alexander-dennis.com

Contact: Stefan Baguette

stefan.baguette@alexander-dennis.com

#### ELECTRIC BUS SPECIFICATIONS - GENERAL INFORMATION

Electric bus model name	ADL Enviro400VE	BYD ADL Enviro200EV	BYD ADL Enviro200EV
Vehicle type	PHEV	BEV	BEV
Length	10.3m	12m	10.8m
Total Passengers capacity	83	90	78
Gross vehicle weight	18,000kg	18,600kg	18,600kg
Top speed	70 km/h	70 km/h	70km/h
Airco	Electric air chill	Electric	Electric
Heating	Conventional or electric	Conventional or electric	Conventional or electric
Fuel economy or range	Up to 30km range in zero- emission electric mode without recharging	Over 250km range (London routes 507 and 521)	Over 250km range (Central London)
European Market introduction	December 2015	September 2016	October 2017

#### **ELECTRIC MOTOF**

Suppliers	BAE Systems	BYD	BYD
Type	Central motor	Integrated in axle	Integrated in axle
Power peak	175kW	180kW	180kW
Torque	870 Nm	700Nm	700Nm

#### BATTERY

Suppliers	Akasol	BYD	BYD
Total energy	61kWh	324kWh	307kWh
Туре	Nickel manganese cobalt	Lithium iron phosphate	Lithium iron phosphate
Warranty	Depending on contract	Depending on contract	Depending on contract

Charging System	Inductive	Manual	Manual
Charge Rate	100kW	80kW	80kW
Charge Time	5min	4h	4h

# ALSTOM / NTL







APTIS

#### CONTACT

#### Company website:

www.newtl.com www.alstom.com

#### Contact: Benjamin Bailly

benjamin.bailly@alstomgroup.com

#### **ELECTRIC BUS SPECIFICATIONS - GENERAL INFORMATION**

Electric bus model name	APTIS	APTIS
Vehicle type	BEV	BEV
Length	12m	12m
Total Passengers capacity	77	77
Gross vehicle weight	NC	NC
Top speed	70 km/h	70 km/h
Airco	No	Yes
Heating	Yes – electric air conditioning	Yes - GTL
Fuel economy or range	200km	120 km
European Market introduction	2017	2017

#### ELECTRIC MOTOR

Suppliers	Alstom	Alstom
Type	Permanent magnet	Permanent magnet
Power peak	180kW	180kW
Torque	970Nm nominal	970Nm nominal

#### BATTERY

Suppliers	Fiamm	Fiamm
Total energy	346kWh	272kWh
Туре	Sodium Nickel	Sodium Nickel
Warranty	N/A	N/A

Charging System	NC	NC
Charge Rate	NC	NC
Charge Time	7-8h	6h

# **BLUEBUS**

# bluebus

#### **COMPANY PROFILE**

Bluebus is a subsidiary of the Bolloré Group, best known for its Lithium Metal Polymer (LMP) battery technology. LMP batteries are used in mobile applications (cars, buses, trams and boats) and stationary applications.



Bluebus 12m, Source: RATP - Denis Sutton

#### CONTACT

Company website: www.bluebus.fr

Contact: Yves Labesse
yves.labesse@blue-solutions.com

#### ELECTRIC BUS SPECIFICATIONS - GENERAL INFORMATION

Electric bus model name	12m	
Vehicle type	BEV	
Length	12m	
Total Passengers capacity	97	
Gross vehicle weight	20,000kg	
Top speed	70km/h	
Airco	No	
Heating	Webasto and electric	
Fuel economy or range	180km measured on Line 21 RATP	
European Market introduction	May 2016	

#### **ELECTRIC MOTOF**

Suppliers	Siemens
Туре	Permanent magnet
Power peak	160 kW
Torque	2,500Nm

#### BATTERY

Suppliers	BlueSolutions	
Total energy	240kWh	
Type	Lithium metal polymer	
Warranty	7 years	

Charging System	Manual
Charge Rate	50kW
Charge Time	5h

### BOZANKAYA A.S.



#### **COMPANY PROFILE**

Bozankaya is a pioneer in the development of electric drive systems for buses. We are creating a future-oriented mobility alternative for public transport with our intelligent battery management systems and charging technologies that are tailored to individual fleet operations.







Sileo S12



Sileo S18

#### CONTACT

#### Company website:

www.bozankaya.com.tr; www.sileo-ebus.com

#### Contact:

#### Emrah Dal

emrahdal@bozankaya.com

#### Frank Goldacker

goldacker@sileo-ebus.com

#### FLECTRIC BUS SPECIFICATIONS - GENERAL INFORMATION

Electric bus model name	Sileo S10	Sileo S12	Sileo S18	Sileo S24
Vehicle type	BEV	BEV	BEV	BEV
Length	10.7m	12m	18 m	24m
Total Passengers capacity	78	79	137	-
Gross vehicle weight	18,000kg	18,000kg	28,000kg	-
Top speed	75km/h	75km/h	75km/h	-
Airco	Electric HVAC system, Spheros Citisphere			
Heating	Diesel/electric (opt.)	Diesel/electric (opt.)	Diesel/electric (opt.)	Diesel/electric (opt.)
Fuel economy or range	0.85kWh/km	0.88kWh/km	1.15kWh/km	Range: min. 250km/d
European Market introduction	2015	2015	September 2016	December 2016

#### FLECTRIC MOTOR

Suppliers	ZF/Siemens	ZF/Siemens ZF/Siemens		ZF/Siemens
Туре	AC asynchronous	AC asynchronous	AC asynchronous	AC asynchronous
Power peak	2 x 120 = 240kW	2 x 120 = 240kW	4 x 120 = 480kW	4 x 120 = 480kW
Torque	21,000Nm	21,000Nm	42,000Nm	42,000Nm

#### BATTERY

Suppliers	Bozankaya BC&C	Bozankaya BC&C	Bozankaya BC&C	Bozankaya BC&C
Total energy	200kWh	200 or 230kWh	300kWh	380kWh
Туре	Lithium iron phosphate	Lithium iron phosphate	Lithium iron phosphate	Lithium iron phosphate
Warranty	4 years	4 years	4 years	4 years

Charging System	Manual (plug-in)	Manual (plug-in)	Manual (plug-in)	Manual (plug-in)	
Charge Rate	4-100kW	4-100kW	4-200kW	Undefined	
Charge Time	2-7h	2-8h	3-8h	Undefined	

# BYD AUTO INDUSTRY COMPANY LIMITED



#### **COMPANY PROFILE**

BYD is the world's largest producer of full-size purely electric buses. It is also the world's largest manufacturer of rechargeable batteries. Its technology is fully proven and safe and delivers outstanding range. All BYD electric buses are designed to complete a full duty cycle on a single charge. BYD has 220,000 employees and a turnover of €11.2bn in 2015.



BYD 12m China



BYD 12m Overseas city bus



BYD 12m Overseas airport bus



BYD ADL Enviro200EV 12m



BYD Double Decker



BYD 18m Articulated



BYD 12m Coach

#### CONTACT

Company website: www.byd.com

Contact: Hao Yin edison.yin@ byd.com

#### ELECTRIC BUS SPECIFICATIONS - GENERAL INFORMATION

Electric bus model name	BYD 12m China	BYD 12m Overseas	BYD midi bus	BYD 10.8m Variants	BYD Double Decker	BYD 18m Articulated	BYD 12m coach
Vehicle type			BEV low en	try/low floor			BEV
Length	12	?m	8.7m	9.6 - 11.5m	10.2-12m	18 m	12m
Total Passengers capacity	75	Up to 95	Up to 54	Up to 90	Up to 95	Up to 150	Up to 59
Gross vehicle weight	18,000kg	19,000kg	13,000kg	Up to 19,000 kg	Up to 20,000kg	28,000kg	19,000kg
Top speed	70 km/h	70/80km/h	70km/h	70/80km/h	70km/h	70 km/h	90km/h
Airco available		Yes – BYD climate control system or other assigned suppliers					
Heating available			Yes- ele	ctric or diesel	heating		
Fuel economy or range	300km under SORT	320km under SORT	200km under SORT	About 340km under SORT	About 330km under SORT	200km under SORT	200km under SORT
Market introduction	2013	2013	Introducti	on in 2017	2015	2016	2016

#### **ELECTRIC MOTOR**

Suppliers	BYD					
Туре		Wheel-hub motor (PNSM)				
Power peak	2x90kW	2x 90/150kW	2x90kW	2x 90/150kW	2x150kW	2x180kW
Torque	2x350Nm	2x 350/550Nm	2x350Nm	2x 350/550Nm	2x350Nm	2x1,500Nm

	BYD	BYD	BYD midi	RVD 10.8 m	BYD Double	BYD 18 m	BYD 12m
Electric bus model name	12m	12m	bus	Variants	Decker	Articulated	coach
	China	Overseas					

#### **BATTERY**

Suppliers	BYD			
Туре	Iron-Phosphate battery			
Warranty	5 years			

Charging System		Pantograph & Plug-in	Plug-in			
Charge Rate		Plug-in 2x40kW	2x40kW			
Charge Time	4 - 4.5h	2h	4 - 4.5h	4.5h	Up to 3h	3h

# CAETANOBUS - FABRICO DE AUTOCARROS E CARROÇARIAS, S. A.



#### **COMPANY PROFILE**

CaetanoBus is the most important manufacturer of buses and coaches in Portugal. The majority of our products are intended for export and are now transporting people all over the world. It is a company that uses tradition, innovation and design to remain one step ahead, closer to the future. We manufacture buses and bodies mounted on chassis of various brands and with different specifications for urban, tourism and airport service, as well as other products that provide unique solutions for niche markets. We are world leaders in the airport bus sector with the Cobus brand. In this sector, we developed the first electric bus exclusive to airports.









eCobus

#### CONTACT

Company website: www.caetanobus.pt/pt

Contact: Rui Miguel Rodrigues Pinto rui.pinto@ salvadorcaetano.pt

#### ELECTRIC BUS SPECIFICATIONS - GENERAL INFORMATION

Electric bus model name	e. City Gold	eCobus
Vehicle type	Fully electric	Fully electric
Length	11.995m	13.92m
Total Passengers capacity	88	112
Gross vehicle weight	19,000kg	20,000kg
Top speed	70km/h	Airport – 50km/h
Airco	Roof (27kW or 40kW cooling capacity)	Roof
Heating	Electric water heater	Electric water heater
Fuel economy or range	Up to 200km	Up to 70km
European Market introduction	June 2016	2013

#### ELECTRIC MOTOR

Suppliers	Siemens	Siemens
Type	Synchronous motor	Synchronous motor
Power peak	160kW	160kW
Torque	1,500Nm	1,500Nm

#### BATTERY

Suppliers	-	Actia
Total energy	50-250kWh	85kWh
Туре	Lithium titanate or Nickel Manganese Cobalt Power	Lithium titanate
Warranty	5 years	8 years

Charging System	Manual/overhead	Manual
Charge Rate	50kW-150kW/350kW	60kW
Charge Time	Depends on the configuration of the batteries used in the vehicle. To manually charge a 100kWh vehicle, a full charge takes 40min	Manual charge: full charge in 1h 15min

# CHARIOT MOTORS



#### **COMPANY PROFILE**

Chariot Motors was established in 2009 to design, develop and bring into commercial operation a unique ultracapacitor-based electric bus. The Chariot ebus is based on the world's most advanced ultracapacitor technology, developed by Aowei. As a result, Chariot Motors has developed ultracapacitor electric buses that comply with the Western markets' strict requirements and European mandatory homologation certification. The Chariot ebus is the only electric bus model in commercial operation in Europe powered solely by ultracapacitors, without employing any batteries.



Chariot ebus Belgrade



Chariot ebus Tel Aviv



Chariot ebus Sofia

#### CONTACT

#### Company website:

www.chariot-electricbus.com

#### Contact: Milen Milev

milen@chariot-electricbus.com

#### ELECTRIC BUS SPECIFICATIONS - GENERAL INFORMATION

Electric bus model name	Chariot ebus	Chariot ebus	Chariot ebus	Chariot ebus
Vehicle type	Ultracapacitor electric bus	Ultracapacitor electric bus	Ultracapacitor electric bus	Ultracapacitor electric bus
Length	12m	12m	12m	-
Total Passengers capacity	91	91	91	91
Gross vehicle weight	19,000kg	19,000kg	19,000kg	19,000kg
Top speed	70km/h	70km/h	70km/h	70km/h
Airco	Thermoking	NTC	Spheros	NTC
Heating	Spheros	NTC	Spheros	NTC
Fuel economy or range	0.95kWh/km (SORT 2 conditions)	0.95kWh/km (SORT 2 conditions)	To be tested	0.95kWh/km (SORT 2 conditions)
European Market introduction	May 2014	August 2016	October 2016	July 2017

#### **ELECTRIC MOTOF**

Suppliers	Siemens	Siemens	ZF Ave 130	Siemens
Type	Asynchronous	Synchronous (permanent magnet)	Synchronous	Synchronous (permanent magnet)
Power peak	67 x 2kW	180kW	76 x 2kW	180kW
Torque	430 x 2Nm	2,500Nm	11,000 x 2Nm	2,500Nm

#### BATTERY

Suppliers	Ultracapacitors by Aowei	Ultracapacitors by Aowei	Ultracapacitors by Aowei	Ultracapacitors by Aowei
Total energy	21kWh	21kWh	32kWh	32kWh
Type	Graphene ultracapacitors	Graphene ultracapacitors	Graphene ultracapacitors	Graphene ultracapacitors
Warranty	8 years' full warranty	8 years' full warranty	8 years' full warranty	8 years' full warranty

Charging System	Overhead fast-charging pantograph system			
Charge Rate	150kW	150kW	340kW	340kW
Charge Time	Charged up to 85% in 5min	Charged up to 85% in 5min	Charged up to 85% in 3min	Charged up to 85% in 3min

# **DANCERBUS**



#### **COMPANY PROFILE**

Dancerbus is a Lithuanian and German capital company developing renewable energy powered electric systems for international markets. The company is developing ultra light fully electric city bus – Dancer, with innovative technologies and fast charging system.





Dancer

#### CONTACT

Company website: www.dancerbus.com

Contact: Tadas Kubilius tku@ dancerbus.com

#### FLECTRIC BUS SPECIFICATIONS - GENERAL INFORMATION

Electric bus model name	Dancer	
Vehicle type	BEV	
Length	12m	
Total Passengers capacity	93	
Gross vehicle weight	6.5t	
Top speed	70km/h	
Airco	2 Zones HVAC	
Heating	Electric heat pump with integrated waste heat recovery system and additional electric heater	
Fuel economy or range	0.5kW/km	
European Market introduction	2017	

#### ELECTRIC MOTOR

Suppliers	ZF	
Type	Asynchronous	
Power peak	2 wheels 125kW each	
Torque	2 wheels 11,000Nm each	

#### BATTERY

Suppliers	ICTP (Toshiba SCiB)	
Total energy	29.2kWh per pack	
Туре	Lithium Titanate	
Warranty	15,000 charge cycles @ 5C, 80% leftover	

Charging System	3-phase 400VAC (or optional variable high voltage DC)	
Charge Rate	500kW	
Charge Time	6-10 min.	

# EBUSCO B.V.



#### **COMPANY PROFILE**

Ebusco is a Dutch bus manufacturer focused on the development, marketing and sales of fully electric buses for the European market. Ebusco is a pioneer in the development of electric bus transport and was the first European company to receive full European approval for a fully electric bus. Since 2012, Ebusco has gained extensive practical experience through following a normal timetable all day. All buses are equipped with live monitoring systems to support safe and economically optimal public transport.







#### CONTACT

Company website: www.ebusco.eu

Contact: Patrick Heuts patrick@ebusco.eu

#### FLECTRIC BUS SPECIFICATIONS - GENERAL INFORMATION

Electric bus model name	Ebusco 2.1 HV LF-311-HV-2/3	Ebusco 18M HV LF-414-HV-3/4
Vehicle type	BEV	BEV
Length	12m	18 m
Total Passengers capacity	90	125
Gross vehicle weight	12,000kg	19,500kg
Top speed	80km/h	80km/h
Airco	Thermoking	Thermoking
Heating	Thermoking and optional Spheros	Thermoking and optional Spheros
Fuel economy or range	0.85kWh/km	1.275kWh/km
European Market introduction	October 2014	November 2017

#### **ELECTRIC MOTOR**

Suppliers	Ebusco	ZF
Туре	Asynchronous	Asynchronous
Power peak	220kW	2 x 125kW
Torque	3,000Nm	2 x 11.000Nm (including gear)

#### BATTERY

Suppliers	Ebusco	Ebusco
Total energy	311kWh	414kWh
Туре	Lithium iron phosphate	Lithium iron phosphate

Charging System	Plug-in	Plug-in
Charge Rate	75kW/120kW	75kW/120kW
Charge Time	4.5/3h	6/4h

### **ELECTRON CORPORATION**



#### **COMPANY PROFILE**

ELECTRON CORPORATION is the leading Ukrainian public transport manufacturer founded in 2011. ELECTRON has modern engineering plants of flexible full-scale production, specializing in design and production of innovative, zero-emission low-floor electric buses, trolleybuses and light rail vehicles. Structural features of Electron electric vehicles embrace efficient arrangement of instruments and controls that meet the safety requirements. An integrated diagnostic system for operational control of functioning of all car units and systems provides excellent energetic and dynamic characteristics. Low operating cost, zero-emissions and easy maintenance make Electron electric vehicles the most promising type of passenger transport in a up-to-date city.



Electron E19 Electric

#### CONTACT

Company website:

www.en.eltrans.electron.ua

Contact: Volodymyr Budzan commerce@eltrans.electron.ua

#### ELECTRIC BUS SPECIFICATIONS - GENERAL INFORMATION

Electric bus model name	Electron E19 electric	
Vehicle type	BEV	
Length	12.1m	
Total Passengers capacity	90	
Gross vehicle weight	19,000kg	
Top speed	70km/h	
Airco	Depending on contract	
Heating	Diesel, optional electric	
Fuel economy or range	Up to 200km (Lviv route 9)	
European Market introduction	2017	

#### **ELECTRIC MOTOF**

Suppliers	7F	
	21	
Туре	2 x asynchronous	
Power peak	2 x 125kW = 250kW	
Torque	2 x 11,000Nm (Output torque max.)	

#### **BATTERY**

Suppliers	Winston Battery	
Total energy	225kWh	
Type	Lithium Iron Phosphate	
Warranty	Depending on contract	

Charging System	Plug-in
Charge Rate	40 kW
Charge Time	6h

### **EVOPRO BUS KFT.**



#### **COMPANY PROFILE**

evopro Bus LLC is the member of the evopro Group and was established in 2012, when it was separated from evopro LLC Engineering. Our focus is on research and development that advances both society and industry. Several innovative developments in transportation technology, embedded systems, high-performance computing and mobile informatics made by evopro are now available on the market as services or products. These include the dynamic railway diagnostic system and the composite structured electrical bus family for urban use. The unique solution of the composite structured modular electric bus family (Modulo) provides evopro Bus with the opportunity to revolutionise urban traffic.





#### CONTACT

Company website: www.evopro-group.com

Contact: Donát Dékány donat.dekany@evopro-group.com

#### ELECTRIC BUS SPECIFICATIONS - GENERAL INFORMATION

Electric bus model name	Modulo C68e	Modulo C88e	
Vehicle type	BEV	BEV	
Length	7.982m	9.457m	
Total Passengers capacity	55 (8 person/m2)	74 (8 person/m2)	
Gross vehicle weight	10,350kg	11,050 kg	
Top speed	65km/h	65km/h	
Airco	Eberspächer Hydronic M12 Eberspächer Hydronic N (diesel heating, optional electric heating) (diesel heating, optional electri		
Heating	Thermoking and optional Spheros Thermoking and optional Sp		
Fuel economy or range	0.62kWh/km; Range (SORT 2 cycle): 200-230km 0.7kWh/km; Range (SORT 2 cycle): 1		
European Market introduction	May 2016	May 2016	

#### **ELECTRIC MOTOF**

Suppliers	Siemens	Siemens	
Type	1DB2016 - 1NB06 synchron motor	1DB2016 - 1NB06 synchron motor	
Power peak	Max. 160kW	Max.160kW	
Torque	1,019Nm	1,019Nm	

#### BATTERY

Suppliers	Valence	Valence
Total energy	144kWh	84kWh
Туре	Lithium iron phosphate	Lithium iron phosphate
Warranty	5 years	5 years

Charging System	Conductive	Conductive
Charge Rate	60kW	60kW
Charge Time	5h	5h

### CARROSSERIE HESS AG



#### **COMPANY PROFILE**

Manufacturing vehicles is fascinating, because it calls for an ability to see the big picture – from individual components to highly sophisticated transport systems, as well as environmental and climate issues. Of course, we never lose sight of the most important aspect; people and their mobility needs. Hess transport solutions keep the world on the move. Therefore, we work closely with competent local partners and are always aware of specific local conditions. Our high-quality Co-Bolt modular system, originating in the public transport paradise of Switzerland, further guarantees dependable operation and advanced technology.







SwissTrolley BGT-N2D



lighTram Trolley BGGT-N2D

#### CONTACT

Company website: www.hess-ag.ch

**Contact: Hans-Jörg Gisler** hans-joerg.gisler@hess-ag.ch

#### ELECTRIC BUS SPECIFICATIONS - GENERAL INFORMATION

Electric bus model name	TOSA BGT-N2D	SwissTrolley BGT-N2D	lighTram Trolley BGGT-N2D
Electric bos modername	103A BG 1-N2D	Swiss frolleg BG 1-N2D	ligitifalli frolleg BGG1-N2D
Vehicle type	BEV	Trolley	-
Length	18.74m	18.74m	24.72m
Total Passengers capacity	142	147	221
Gross vehicle weight	29,000kg	29,500kg	39,400kg
Top speed	80km/h	65km/h	65km/h
Airco	Fully electric	Fully electric	Fully electric
Heating	Fully electric water heating	Fully electric water heating	Fully electric water heating
Fuel economy or range	2.4kW/h with AC and heating	2.5kW/h with AC and heating	2.9kW/h with AC and heating
European Market introduction	May 2013	November 2016	June 2014

#### **ELECTRIC MOTOF**

Suppliers	ABB	TSA	TSA
Туре	PEM	Asynchronous	Asynchronous
Power peak	240kW	240kW	320kW
Torque	1,520 Nm	_	-

#### BATTERY

Suppliers	ABB	VKD	VKD
Total energy	70kWh	20kWh	32kWh
Туре	Lithium titanate	Lithium iron phosphate	Lithium iron phosphate
Warranty	> 5 years	> 2 years	> 2 years

Charging System	Conductive pantograph	Overhead in-motion charging	Overhead in-motion charging
Charge Rate	600kW	> 600kW	> 600kW
Charge Time	Flash, 15s; terminus, 3min	-	-

# **HEULIEZ BUS**



#### **COMPANY PROFILE**

Heuliez Bus is a French bus manufacturer manufacturing midibuses, standard and articulated buses. Powertrains available are Diesel Euro VI and hybrid. Heuliez Bus has been involved in developing and manufacturing at industrial scale alternative drive, since 2000 with trolleybuses, hybrid since 2011. Heuliez Bus electric buses are derived from the hybrid versions.









HEULIEZ BUS GX 337 ELEC

#### CONTACT

#### Company website:

www.heuliezbus.com

#### Contact:

#### **Jean-Marc Boucheret**

jeanmarc.boucheret@cnhind.com

#### Rémy Foyer

remy.foyer@heuliezbus.com

#### FLECTRIC BUS SPECIFICATIONS - GENERAL INFORMATION

Electric bus model name	HEULIEZ BUS GX 337 ELEC	HEULIEZ BUS GX437 ELEC
Vehicle type	BEV	Electric Opportunity Charge
Length	12 m	18 m
Total Passengers capacity	94	155
Gross vehicle weight	20.000kg	30.000kg
Top speed	80km/h	80km/h
Airco	electric	electric
Heating	water circuit heater by boiler, electric or with diesel or biofuel	electric
Fuel economy or range	200 km in typical heavyduty bus routes, such as in Paris/RATP	No limitation of range, thanks to opportunity charge
European Market introduction	June 2017	November 2017

#### ELECTRIC MOTOR

Suppliers	BAE Systems	BAE Systems
Type	Permanent Magnet	Permanent Magnet
Power peak	120/190kW	160/200kW
Torque	1,610/3,300Nm	2,400/5,100Nm

#### BATTERY

Suppliers	Foresee	Foresee
Total energy	349kWh	106kWh
Type	NMC	LTO
Warranty	depending on contract	depending on contract

Charging System	manual plug Combo 2, CCS protocol pantograph, CCS protoc	
Charge Rate	50 to 100kW (overnight slow charge), 150kW (mid-day faster charge)	300 to 450kW
Charge Time	3 to 5 hours	few minutes depending on charging power

# HUNAN CRRC TIMES ELECTRIC VEHICLE CO., LTD



#### COMPANY PROFILE

Our company is the first and major electric and energy-efficient buses manufacturer in China. Thanks to the proprietary rail transit equipment technologies (converting &electric drive &controlling) supported by our parent company CRRC Corporation Limited, our company has developed green buses including pure electric and hybrid. The annual production capacity is 10,000 buses and 20,000 sets drive train. By the end of 2016, a total of 20,000 new energy buses and 50,000

sets of electric drive systems have been put on the market. In addition to mainland China, these products have been sold to Taiwan, Belarus, New Zealand and North America. And they have been serviced for many big events, like 2008 Beijing Olympic Games and 2014

Brazil World Cup.

#### CONTACT

Company website:

Contact: Yuan Xiaoxing (Cherry Yuan) yuanxx@csrzic.com;

crrctev@csrzic.com



#### **ELECTRIC BUS SPECIFICATIONS - GENERAL INFORMATION**

Electric bus model name	TEG6125BEV03	
Vehicle type	BEV	
Length	12m	
Total Passengers capacity	When 18000kg, 81+1 - When 19000kg, 94+1	
Gross vehicle weight	18000kg; 19000kg	
Top speed	70 km/h	
Airco	yes – electric air conditioning	
Heating	Independent fuel heating system	
Fuel economy or range	1.2kWh/km. Max range 115km (full loaded, air-conditioned, city bus cycle)	
European Market introduction	2017	

#### **ELECTRIC MOTOF**

Suppliers	Hunan CRRC Times Electric Vehicle Co.,Ltd	
Туре	Permanent magnet synchronous motor	
Power peak	150Kw	
Torque	2500Nm	

#### BATTERY

Suppliers	Offnenbach	CATL
Total energy	201kWh	182.5kWh
Туре	Nickel manganese cobalt ternary batteries	Lithium iron phosphate
Warranty	Battery Warranty (years or km) : TBD	TBD

Charging System	Manual	Manual
Charge Rate	99-137kw	150kW
Charge Time	2h (100kW charger)	1h

### HYBRICON BUS SYSTEM AB



#### **COMPANY PROFILE**

Hybricon Bus Systems AB (HYCO) develops and manufactures the world's most energy-efficient, clean and quiet system for public transport buses. Hybricon Ultrafast Charged® buses run around the clock on clean electric power. Hybricon's headquarters, where the company's production facility is also located, is in Holmsund, outside Umeå (Sweden). Given the relative proximity to the Arctic Circle, this provides a perfect environment for cold-testing the company's products. Energy efficiency, ultra-fast charging and modularised key components together constitute a set of unique features of the company's buses.



Hybricon Arctic Whisper HAW 18 LE 4WD



Hybricon Arctic Whisper HAW 18 LE 4WD

#### CONTACT

Company website: www.hybricon.se

Contact:

info@hybricon.se

#### ELECTRIC BUS SPECIFICATIONS - GENERAL INFORMATION

Electric bus model name	Hybricon Arctic Whisper HAW 18 LE 4WD	Hybricon City bus HCB 12 LF	-
Vehicle type	BEV, ultra-fast charge	BEV, fast charge	BEV, fast charge
Length	12m	12m	12m
Total Passengers capacity	79	62	N/A
Gross vehicle weight	28,000kg	18,000kg	18,000kg
Top speed	80km/h	80km/h	80km/h
Airco	ThermoKing	Yes	Yes
Heating	Electric, heat pump and diesel	Electric and diesel	Electric and diesel
Fuel economy or range	1.3 to 2.2kW/km based on practical experience in Umeå, northern Sweden, over one year	TBD	TBD
European Market introduction	June 2016	N/A	N/A

#### ELECTRIC MOTOR

Suppliers	Ziehl-Abegg	Ziehl-Abegg	Ziehl-Abegg
Type	SM530.60AL-30 direct drive	SM530.60AL-30 direct drive	SM530.60AL-30 direct drive
Power peak	4x157kW (628kW)	2 x 157kW (314kW)	2 x 157kW (314kW)
Torque	6,000Nm max per wheel, 2,100Nm nominal	6,000Nm max per wheel, 2,100Nm nominal	6,000Nm max per wheel, 2,100Nm nominal

#### BATTER'

Suppliers	Altair-Nano	BMZ	BMZ	
Total energy	40-120kWh	38-265kWh	38-265kWh	
Туре	Lithium titanate	Nickel manganese cobalt	Nickel manganese cobalt	
Warranty	3 years, extendable to 10 years	2 years, extendable to 10 years	2 years, extendable to 10 years	

Charging System	Overhead/depot manual	Overhead/depot manual	Overhead/depot manual	
Charge Rate	20-650kW 20-200kW		20-200kW	
Charge Time	4.5min, 4h depot The shorter time given assumes 20km route consumption and maximum charging power (effective charging time). The longer time is the recommended depot charge time.	TBD	TBD	

# IRIZAR S. COOP



#### **COMPANY PROFILE**

Irizar e-mobility is the Group's new company, created in 2016, whose business is focused on offering integral electromobility solutions for vehicles as well as their main components and systems for cities.



Irizar i2e



Irizar i2e

#### CONTACT

Company website: www.irizar.com/en/irizare-mobility

Contact: Hector Olabe holabe@irizar.com

#### FLECTRIC RUS SPECIFICATIONS - GENERAL INFORMATION

Electric bus model name	lrizar ie bus (previously i2e)	lrizar ie tram (previously i2e 18m)	
Vehicle type	BEV	BEV	
Length	11.98m	18.73m	
Total Passengers capacity	80	150 (up to client's request)	
Gross vehicle weight	20,000kg	28,000kg	
Top speed	85km/h	85km/h	
Airco	Hispacold electric and fully automated air  conditioning  Hispacold electric and fully automated air  conditioning		
Heating	Hispacold electric and fully automated heat ventilation system  Hispacold electric and fully automated heat ventilation system		
Fuel economy or range	1.5kWh/km with air conditioning –		
European Market introduction	2014	2017	

#### ELECTRIC MOTOR

Suppliers	Siemens	Siemens
Туре	Synchronous motor Synchronous motor	
Power peak	180kW (nominal)	230kW (nominal)
Torque	1,800Nm (nominal)	2,350Nm (nominal)

Electric bus model name	lrizar i2e	Irizar i2e 18m

#### BATTERY

Suppliers	FIAMM	Multiple suppliers
Total energy	376kWh	from 120-180kWh
Туре	ZEBRA	Lithium ion
Warranty	Standard: 2 years Possibility of extension	Standard: 2 years Possibility of extension

Charging System	Manual Combo 2	Opportunity charging: pantograph Depot charging: Combo 2
Charge Rate	80-100kW	Opportunity charging: up to 500kW Depot charging: 80-100kW
Charge Time	6-7h	Opportunity charging: 5-10min Depot charging: 2h

# LINKKER OY



#### **COMPANY PROFILE**

Linkker Oy provides energy-efficient electric buses and electric bus systems. The optimised concept enables low total cost of ownership, already competitive with current diesel vehicles.





Linkker 12+ LE

#### CONTACT

Company website:

www.linkkerbus.com

Contact: Kimmo Erkkilä

kimmo.erkkila@linkkerbus.com

#### **ELECTRIC BUS SPECIFICATIONS - GENERAL INFORMATION**

Electric bus model name	Linkker 12+ LE		
Vehicle type	BEV		
Length	12.8 m		
Total Passengers capacity	80		
Gross vehicle weight	16,000kg		
Top speed	80km/h		
Airco	Yes – options heat pump/electric heater/diesel auxiliary heater		
Heating	Yes – options heat pump/electric heater/diesel auxiliary heater		
Fuel economy or range	0.711kWh/km in Braunschweig cycle, 2,000kg payload. 1.11kWh/km in Braunschweig with full load. Typically 0.8-1.2kWh/km on average in commercial use. Mileage 300-400km per day with opportunity charging.		
European Market introduction	2016		

#### ELECTRIC MOTOR

Suppliers	Visedo	
Type	Permanent magnet	
Power peak	180kW	
Torque	7,800Nm	

#### BATTERY

Suppliers	Actia IM+E	
Total energy	55-79kWh	
Туре	LTO	
Warranty	Case specific; typically between 5-10 years and 500,000-1 million km	

Charging System	Overhead roof mounted or inverted pantograph	
Charge Rate	6C, 300-480kW	
Charge Time	Typically 2-5 minutes in normal operation	

# **OPTARE**



#### **COMPANY PROFILE**

Optare is a leading British manufacturer of urban buses employing around 350 people with a modern assembly facility near Leeds, Yorkshire. Its award-winning range of buses feature an integral design and efficient diesel engines, as well as an industry-leading choice of electric units using the latest low-carbon technology.







Optare Versa EV



Optare Metrodecker EV

#### CONTACT

Company website: www.optare.com

**Contact: Rebecca Green** rebecca.green@optare.com

#### ELECTRIC BUS SPECIFICATIONS - GENERAL INFORMATION

Electric bus model name	Optare Solo EV	Optare Metrocity EV	Optare Versa EV	Optare Metrodecker EV
Vehicle type	BEV	BEV	BEV	BEV
Length	9.2m and 9.9m	10.8m	10.4m and 11.1m	10.5 m
Total Passengers capacity	55	58	58	99
Gross vehicle weight	11,300kg	12,960kg	12,480kg	18,000kg
Top speed	80km/h	80km/h	80km/h	80km/h
Airco	Not currently available	Not currently available	Not currently available	Chiller system
Heating	Diesel combustion heater/electric heating	Diesel combustion heater/electric heating	Diesel combustion heater/electric heating	Electric heating
Fuel economy or range	0.51kWh/km - from independent testing by the LowCVP in conjunction with DfT on the Millbrook London Transbus Bus cycle (MLTB - route 159) and LowCVP UK Bus drive cycle (LUB)	0.67kWh/km based on the London City route, UK	0.67kWh/km based on in-service data from the park and ride service in York, UK	1.0 KWh/Km based on data from the park and ride and city services in York, UK
European Market introduction	August 2012	March 2014	October 2013	In service trials from August 2017

#### ELECTRIC MOTOR

Suppliers	Magtec	Magtec	Magtec	Magtec
Type	-	-	-	-
Power peak	150kW	150kW	150kW	200kW
Torque	2,000Nm	2,000Nm	2,000Nm	3,570 Nm

Electric bus model name	Optare Solo EV	Optare Metrocity EV	Optare Versa EV	Optare Metrodecker
Electric bos model name	Opture 3010 EV	Optare Metrocity EV	Opture versu Ev	EV

#### BATTER'

Suppliers	Valence	Valence	Valence	TBC
Total energy	2 pack - 92kWh 3 pack - 138kWh	2 pack - 92kWh 3 pack - 138kWh	2 pack - 92kWh 3 pack - 138kWh	200kWh
Type	Lithium iron magnesium phosphate	Lithium iron magnesium phosphate	Lithium iron magnesium phosphate	Lithium iron magnesium phosphate
Warranty	5 years	5 years	5 years	TBC

Charging System	Plug-in	Plug-in	Plug-in	Plug-in
Charge Rate	42kW	42kW	42kW	40kW
Charge Time	2.5h	2.5h	2.5h	6h

### OTOKAR OTOMOTIV VE SAVUNMA SANAYI A. S.

# **Otokar**

#### **COMPANY PROFILE**

Being one of the major automotive manufacturers in Turkey, Otokar has been providing solutions specifically answering to the needs of its customers with its own technology, design and applications both in commercial and military range since 1963. It is operating with over 2,000 employees at the factory built on a land of 552,000m2 in Sakarya. Otokar has been manufacturing buses for public transportation, semi-trailers for transportation and logistics industry and tracked

armoured vehicles and tactical armoured vehicles for the defense industry. With a hundred percent Turkish capital, Otokar is today present in the automotive and defense industries with products of which intellectual property rights are owned by it. Being a leader in the bus industry and the land vehicles in the defense industry in Turkey, Otokar is the main contractor in the Design and Prototype Development Project of ALTAY, the national battle tank of Turkey and is one of the companies of Koc Group.



Otokar Electra

#### CONTACT

Company website: www.otokar.com

Contact: Berkan Saglam bsaglam@otokar.com

#### **ELECTRIC BUS SPECIFICATIONS - GENERAL INFORMATION**

Electric bus model name	Otokar Electra
Vehicle type	BEV
Length	9m
Total Passengers capacity	55
Gross vehicle weight	13,500kg
Top speed	80km/h
Airco	yes
Heating	yes
Fuel economy or range	1kWh/km - 170km (city cycle)
European Market introduction	-

#### **ELECTRIC MOTOR**

Suppliers	-
Type	asynchronous
Power peak	103kW
Torque	380Nm

#### BATTERY

Suppliers	Valence
Total energy	170 kWh
Туре	LFP
Warrantu	_

Charging System	manual
Charge Rate	32k₩
Charge Time	8h

# RAMPINI CARLO SPA



#### **COMPANY PROFILE**

Since 1945, Rampini is a leader in the design and manufacture of specialty vehicles and urban buses with special features built into them (diesel, electric and hydrogen). In addition, Rampini designs and manufactures highly technological vehicles for specific applications: chassises intended for special uses, OB vehicles, vehicles for satellite broadcasts, special equipments for the armed forces, levelling systems, and much more.



Rampini E12

#### CONTACT

Company website: www.rampini.it/en/

Contact: Stefano Rampini stefano@rampini.it

#### **ELECTRIC BUS SPECIFICATIONS - GENERAL INFORMATION**

Electric bus model name	Rampini E12
Vehicle type	BEV
Length	12m
Total Passengers capacity	70
Gross vehicle weight	19,000kg
Top speed	70km/h
Airco	yes
Heating	yes
Fuel economy or range	120km/130km public urban service
European Market introduction	2016

#### **ELECTRIC MOTOF**

Suppliers	Siemens
Type	A/C
Power peak	150 - 160kW
Torque	980 - 2,180Nm

#### BATTERY

Suppliers	winston battery
Total energy	180 kWh
Type	LFP
Warranty	2 years

Charging System	manual (plug) / pantograph	
Charge Rate	15 - 30kW	
Charge Time	3 - 6h	

### SAFRA



#### **COMPANY PROFILE**

The Safra commercial body shop specialises in the provision of equipment and the fitting out and heavy maintenance of urban passenger transport vehicles. Specialising in the renovation of standard and articulated buses, Safra has recently extended its expertise to the rail sector; trams, underground trains and rail carriages. Since 2010, Safra has also been a bus manufacturer, with an innovative programme, Businova, an urban transport vehicle that gives excellent results in terms of technical, economic and ecological performance.



Businova Midibus



Businova Standard

#### CONTACT

Company website:

www.safra.fr/en

Contact:

contact@businova.com

#### ELECTRIC BUS SPECIFICATIONS - GENERAL INFORMATION

Electric bus model name	Businova Midibus	Businova Standard		
Vehicle type	PHEV PHEV			
Length	10.5 m 12 m			
Total Passengers capacity	70 100			
Gross vehicle weight	19,000kg 20,000kg			
Top speed	70km/h 70km/h			
Airco	Reversible heat pump	Reversible heat pump		
Heating	Reversible heat pump			
Fuel economy or range	120km fully electric and 200km with range extender on 2/3 SORT 1 and 1/3 SORT 2 extender on 2/3 SORT 1 and 1/3 SORT 2			
European Market introduction	June 2017 June 2017			

#### **ELECTRIC MOTOF**

Suppliers	TM4	TM4	
Type	LSM200 – permanent magnet	LSM200 – permanent magnet	
Power peak	200kW	200kW	
Torque	2,105Nm	2,105Nm	

#### BATTERY

Suppliers	EVE System	EVE System	
Total energy	132kWh	132kWh	
Туре	Lithium iron phosphate	Lithium iron phosphate	
Warranty	5 years	5 years	

Charging System	On board	On board	
Charge Rate	18-22kW	18-22kW	
Charge Time	4-6h	4-6h	

# ŠKODA ELECTRIC A.S.



#### **COMPANY PROFILE**

Škoda Electric is a world-leading manufacturer of electric drives and traction motors for trolleybuses, tramways, locomotives, suburban train units, metro, mine cars, etc. The company continues a long-standing tradition of electrical engineering production at Škodové závody in Plzen, which commenced in 1901. The high technical level of Škoda Electric products, our lengthy experience in manufacturing and the quality of our technology, along with the high productivity of our employees, offer effective conditions for successful production for both domestic and foreign markets. Škoda has been a traditional producer of complete trolleybuses since 1936, with more than 15,000 vehicles delivered to customers around the world. Škoda is now also focusing on the production of complete hybrid buses and electric buses including charging infrastructure









SKODA 27TR

#### CONTACT

Company website: www.skoda.cz

Contact: Pavel Kuch pavel.kuch1@skoda.cz

SKODA PERUN HE

SKODA PERUN HP

SKODA 26TR

#### **ELECTRIC BUS SPECIFICATIONS - GENERAL INFORMATION**

Electric bus model name	Skoda Perun HE	Skoda Perun HP	Skoda 26Tr	Skoda 27Tr
Vehicle type	BEV	BEV	Trolleybus	Trolleybus
Length	12m	12m	12m	18 m
Total Passengers capacity	82	82	85	125
Gross vehicle weight	18,600kg	18,600kg	18,000kg	29,000kg
Top speed	70 km/h	70 km/h	70 km/h	70 km/h
Airco	Electric	Electric	Electric	Electric
Heating	Electric water boiler	Electric water boiler	Electric water boiler	Electric water boiler
Fuel economy or range	1.4kWh/km	1.4kWh/km	1.5kWh/km	2.4kWh/km
European Market introduction	2013	2014	2013	2014

#### ELECTRIC MOTOR

Suppliers	Skoda	Skoda	Skoda	Skoda
Туре	Asynchronous	Asynchronous	Asynchronous	Asynchronous
Power peak	160kW	160kW	160kW	250kW
Torque	1800Nm	1800Nm	1800Nm	2,500Nm

#### **BATTERY**

Suppliers	Various	Various	Various	Various
Total energy	230kWh	80kWh	50kWh	80kWh
Туре	Lithium iron phosphate	Lithium titanate	Lithium titanate	Nickel manganese cobalt
Warranty	4 years	4 years	4 years	4 years

Charging System	Plug-in	Overhead automatic	Overhead trolley	Overhead trolley
Charge Rate	Up to 100kW	Up to 600kW	Up to 200kW	Up to 200kW
Charge Time	4-6h	Up to 10 min	N/A	N/A

# **SOLARIS**



#### **COMPANY PROFILE**

Solaris Bus & Coach S.A. is a Europe-wide leading manufacturer of Solaris Urbino city buses, Solaris Trollino trolleybuses, InterUrbino intercity buses, special buses and Solaris Tramino trams. Since production commenced in 1996, the firm has manufactured over 14,000 vehicles supplied to over 600 cities in 30 countries all around the world. The company successfully launched low-floor buses onto the Polish market and quickly became the market leader in its sector, a position that it retains to this day. In 2011, Solaris introduced the electric version of the Urbino city bus, which has become one of the most successful products in the manufacturer's portfolio. The company employs 2,300 people in Poland and nearly 500 in overseas offices.



Solaris Urbino 8,9 LE electric



Solaris Urbino 12 electric



Solaris Urbino 18 electric Source: Ylli Hajdaraj



Solaris Trollino 12



Solaris Trollino 18

#### CONTACT

Company website: www.solarisbus.com

Contact: Anna Kordylas anna.kordylas@solarisbus.com

#### **ELECTRIC BUS SPECIFICATIONS - GENERAL INFORMATION**

Electric bus model name	Solaris Urbino 8.9 LE electric	Solaris Urbino 12 electric	Solaris Urbino 18 electric	Solaris Trollino 12	Solaris Trollino 18/18,75
Vehicle type	BEV	BEV	BEV	Trolley	Trolley
Length	8.95m	12m	18 m	12m	18m/18.75m
Total Passengers capacity	Up to 65 depending on specifications	Up to 90	Up to 129	Up to 83	Up to 139
Gross vehicle weight	14,500-16,000kg	18,000-19,000kg	28,000-30,000kg	18,000-19,000kg	28,000-30,000kg
Top speed	Up to 80km/h	Up to 80km/h	Up to 80km/h	Up to 70km/h	Up to 70km/h
Airco	AC with electric compressor (3 x 400V)	AC with electric compressor (3 x 400 V)	AC with electric compressor (3 x 400 V)	AC with electric compressor (3 x 400 V)	AC with electric compressor (3 x 400V)
Heating	Electric boiler and/or diesel heater	Electric boiler and/or diesel heater	Electric boiler and/or diesel heater	Electric boiler	Electric boiler
Fuel economy or range	0.8kWh/km according to test procedure PB-23, based on SORT 2	0.9kWh/km according to test procedure PB-23, based on SORT 2	1.3kWh/km according to test procedure PB-23, based on SORT 2	Range on battery mode: up to 50% of the length of line	Range on battery mode: up to 50% of the length of line
European Market introduction	2011	2012	2013	2005	2005

	Solaris Urbino 8.9	Solaris Urbino 12	Solaris Urbino 18	Solaris Trollino 12	Solaris Trollino
Electric bus model name	LE electric	electric	electric	Solaris frollino 12	18/18,75

#### **ELECTRIC MOTOR**

Suppliers	TSA	TSA, ZF	TSA, ZF	Škoda/TSA/EMIT	Škoda/TSA/EMIT
Туре	Asynchronous motor 160kW	Asynchronous motor 160kW, asynchronous 2 x 60kW nominal	Asynchronous motor 240kW	Asynchronous motor 160kW/ 160kW/ 175kW	Asynchronous motor 250kW/ 251kW/ 240kW
Power peak	170 kW	2 x 125kW	270kW	280kW/215kW	280kW/ 296kW
Torque	903Nm (nominal)	2x11,000Nm (axle output torque max.)	1,304Nm	1,800Nm/ 2,266Nm (max.)	3,750Nm/ 4,200Nm (max.)

#### BATTERY

Suppliers	Solaris	Solaris	Solaris	Solaris, Škoda	Solaris, Škoda
Total energy	Up to 160kWh	Up to 240kWh	Up to 240kWh	Up to 69kWh	Up to 69kWh
	depending on				
	technology	technology	technology	technology	technology
Туре	Lithium iron				
	phosphate/	phosphate/	phosphate/	phosphate/	phosphate/
	Lithium titanate				
Warranty	Up to 5-10 years	Up to 5-10 years	Up to 5-10 years	Up to 10 years	Up to 10 years

Charging system	Plug-in/ pantograph	Plug-in/ pantograph/ induction	Plug-in/ pantograph/ induction	In-motion charging	In-motion charging
Charge rate	Plug-in: up to 120kW Pantograph: up to 300kW	Plug-in: up to 120kW Pantograph: up to 450kW Induction: 200kW	Plug-in: up to 120kW Pantograph: up to 450kW Induction: 200kW	50-60kW	50-60kW
Charge time	Plug-in: 1.33kWh/min Pantograph: 5kWh/min	Plug-in: 1.33kWh/min Pantograph: 7.5kWh/min Induction: 3.33kWh/min	Plug-in: 1.33kWh/min Pantograph: 7.5kWh/min Induction: 3.33kWh/min	Approx. 1kWh/min	Approx. 1kWh/min
Warranty	Up to 5-10 years	Up to 5-10 years	Up to 5-10 years	Up to 10 years	Up to 10 years

# SOR LIBCHAVY, SPOL. S R.O.



#### **COMPANY PROFILE**

SOR is a Czech bus producer. The company was founded in 1991. It produces all types of buses – city, intercity and coaches and manufactures buses for all types of engine – electric, diesel, CNG. Production of electric buses started in 2009. To date, SOR has manufactured 35 electric bus units, currently operating in the Czech Republic, Slovakia, Germany and Switzerland.



SOR EBN 11



SOR EBN 10,5

#### CONTACT

Company website: www.sor.cz

Contact: Jirí Dansa dansa@sor.cz

#### **ELECTRIC BUS SPECIFICATIONS - GENERAL INFORMATION**

Electric bus model name	SOR EBN 11	SOR EBN 10,5
Vehicle type	BEV	BEV
Length	11.1m	10.37m
Total Passengers capacity	90	82
Gross vehicle weight	16,500kg	16,500kg
Top speed	80km/h	80km/h
Airco	Heating pump	Driver
Heating	Heating pump and electric heating	Independent diesel heating
Fuel economy or range	1.1kW/h (on average)	0.9-1kW/h (on average)
European Market introduction	September 2015	October 2014

#### ELECTRIC MOTOR

Suppliers	Pragoimex	Pragoimex
Туре	Asynchronous	Asynchronous
Power peak	120kW	120kW
Torque	968Nm	968Nm

#### BATTERY

Suppliers	Winston Battery	Winston Battery
Total energy	172kW	172kW
Туре	Lithium ion	Lithium ion
Warranty	Depending on contract	Depending on contract

Charging System	Overhead, manual	Manual
Charge Rate	100-150kW	22kW
Charge Time	1-2h (fully charged)	7h (fully charged)

### TEMSA GLOBAL SANAYI VE TICARET A.S.



#### **COMPANY PROFILE**

Temsa, one of Turkey's leading automotive companies, manufactures and distributes buses and coaches under its own brand in domestic and international markets. The company's manufacturing facility in Adana has a single-shift annual production capacity of 4,000 buses and coaches and 7,500 light trucks, totalling 11,500 vehicles per year. It offers a range of products that help customers navigate through changing environments and adapt their fleet to new passenger requirements and travel trends. Temsa vehicles, designed and manufactured with in-house expertise, are sold to the world's leading automotive markets as well as to the Turkish market, having expanded to 64 countries. Temsa's strategy is to develop products that respond to customers' changing needs, to introduce a modular approach to production and to deliver a well-designed line of buses of the highest quality. Although producing buses in the bus market it leads, Temsa retains its vision of becoming an innovative and entrepreneurial technology enterprise, producing smart transportation solutions and making a difference.

As a high-performance, successful venture, Temsa constantly pursues sustainable and profitable business growth and is proud of being an innovation-oriented organisation, focusing on creative ideas for high value products in order to always exceed customer expectation. The Temsa Innovation and Entrepreneurship programme sponsors and deploys projects to continuously enhance the safety, comfort, durability and operating performance of its products. Temsa's innovation efforts can be summarised in four dimensions: Safety, Environmental Awareness, Smart Mobility and Operational Excellence.



Temsa MD9 electriCITY



Temsa Avenue EV

#### CONTACT

Company website: www.temsa.com

Contact:

Contact

Burak Onur burak.onur@temsa.com

Mert Özkaynak mert.ozkaynak@temsa.com

#### ELECTRIC BUS SPECIFICATIONS - GENERAL INFORMATION

Electric bus model name	Temsa MD9 electriCITY	Temsa Avenue EV
Vehicle type	BEV	BEV
Length	9.3m	12m
Total Passengers capacity	65	90
Gross vehicle weight	14,000kg	19,000kg
Top speed	90 km/h	90 km/h
Airco	Electrical	Electrical
Heating	Electrical	Electrical
Fuel economy or range	1.1kwh/km - SORT 1	1.5kwh/km - SORT 1
European Market introduction	March 2017	March 2017

Suppliers	TM4	TM4
Type	PEM	PEM
Power peak	200kW	270kW
Torque	2,200Nm	2,700Nm

#### BATTERY

Suppliers	Mitsubishi	Microvast
Total energy	200kWh	75kWh
Туре	Nickel manganese cobalt	Lithium titanate
Warranty	2 years	2 years

Charging System	Manual plug	Overhead/manual plug
Charge Rate	120kW	450kW
Charge Time	2.5h	7min

# URSUS BUS S.A.



#### **COMPANY PROFILE**

Ursus Bus company was created one year ago as joint venture between Ursus S.A. and AMZ-Kutno S.A., drawing on the experiences of both companies in ebus production. Before joining forces, both organisations had acquired experience in manufacturing ebuses. The purpose of joining forces was to create a company focused solely on ebuses and to scale up production.



Ursus Bus Ekovolt



Ursus Bus City Smile 8,5m



Ursus Bus City Smile 10 m



Ursus Bus City Smile 12m with ZIEHL-ABEGG



Ursus Bus City Smile 12m with TM4



Ursus Bus City Smile 18m

#### CONTACT

Company website: www.ursusbus.com

Contact: Grzegorz Stawicki grzegorz.stawicki@ursus.com

#### ELECTRIC BUS SPECIFICATIONS - GENERAL INFORMATION

Electric bus model name	Ursus Bus Ekovolt	Ursus Bus City Smile				
Vehicle type	BEV	BEV	BEV	BEV	BEV	BEV
Length	11.96m	8.5m	9.95m	12m	12m	18 m
Total Passengers capacity	81	61	84	82	62	104
Gross vehicle weight	18,000kg	16,000kg	18,000kg	18,000kg	18,000kg	28,000kg
Top speed	70km/h	70km/h	70km/h	70 km/h	100km/h	100km/h
Airco	Safkar DKE-26- KSO17	No	No	Safkar DKE-26- KSO17	Thermo King Athenia	Thermo King Athenia
Heating	Spheros Thermo 30kW	Spheros Thermo 30kW	Spheros Thermo 30kW	Strocco 35.02	Strocco 35.02	Strocco 35.02
Fuel economy or range	0.97kWh/km SORT 2	Not tested	Not tested	0.8kWh/km SORT 2	Not tested	Not tested
European Market introduction	March 2015	June 2014	July 2013	June 2016	October 2013	May 2015

Suppliers	TM4	TM4	TAM	TM4	Ziehl-Abegg	Ziehl-Abegg
Туре	LSM280AHV- 3400-A1	LSM280AHV- 3400-A1	1052C6B	LSM280AHV- 3400-A1	SM 530.60AL-30	SM 530.60AL-30
Power peak	170 kW	170 kW	120 kW	170 kW	226kW	452kW
Torque	1,100Nm	1,100Nm	835Nm	1,100Nm	5,400Nm	10,800Nm

Electric bus model name	Ursus Bus	Ursus Bus City				
Electric bus model name	Ekovolt	Smile	Smile	Smile	Smile	Smile

#### BATTER'

Suppliers	Impact	BMZ	EVC	Impact	Hybricon Bus Systems	Hybricon Bus Systems
Total energy	120 kWh	175kWh	210 kWh	175kWh	105kWh	105kWh
Туре	Lithium iron phosphate	Nickel manganese cobalt	Lithium iron phosphate	Lithium iron phosphate	Lithium titanate	Lithium titanate
Warranty	5 years	6 years	5 years	5 years	15 years	15 years

Charging System	Manual	Manual	Manual	Manual	Overhead	Overhead
Charge Rate	150kW	30kW	240kW	30kW	625kW	625kW
Charge Time	1h	7h	1h	7h	10 min	10 min

# VAN HOOL



#### **COMPANY PROFILE**

Van Hool of Belgium manufactures approximately 1,400 buses and coaches and as many as 4,000 commercial vehicles annually, of which 80% are exported worldwide. With a workforce of over 4,000, Van Hool is a major European bus manufacturer, offering a complete range of buses for public transport for international markets, from a 9m midibus to a 25m double articulated low-floor bus. For over 65 years, Van Hool has developed a reputation for designing and building high-quality, state-of-the-art customised products.



Van Hool Exqui.City 18m 100% Battery



Van Hool A330T ZEV



Van Hool A308E

#### CONTACT

Company website: www.vanhool.be

Contact: Dirk Snauwaert dirk.snauwaert@vanhool.be

#### ELECTRIC BUS SPECIFICATIONS - GENERAL INFORMATION

Electric bus model name	Van Hool Exqui.City 18m 100% Battery	Van Hool Exqui.City 18m Trolley	Van Hool Exqui.City 24m Trolley
Vehicle type	BEV	Trolley	Trolley
Length	18.610 m	18.610 m	23.820 m
Total Passengers capacity	117	131	149
Gross vehicle weight	28,000kg	29,000kg	36,500kg
Top speed	70km/h	60km/h	65km/h
Airco	Heatpump Eberspächer-Sütrak Typ AC136HP	Eberspächer/Sütrak AC136AE	Eberspächer-Sütrak Typ AC136 AE CA
Heating	Integrated in air con system	Eberspächer/Sütrak AC136AE	Integrated in air con system
Fuel economy or range	Up to 120km at 10°C, half-load, 50% SORT 1 – 50% SORT 2	-	Load: 2/3 Frequency at 1.5km 350 days/ year respectively 30 scheduled trips/day
European Market introduction	October 2016	2014	2017

Suppliers	Siemens	Siemens Kiepe	
Туре	PEM 2016	Skoda, Asynchronous 3-phase	TMF 37-21-4
Power peak	2 x 160kW	120kW	2 x 160kW
Torque	1,500Nm	-	1,250Nm

#### BATTERY

Suppliers	BFFT	Kiepe	Kiepe
Total energy	215kWh	35kWh	20kWh
Туре	Lithium ion	Lithium titanate	Lithium ion
Warranty	5 years	-	5 years

Charging System	Conductive in two ways: connector and inverted pantograph	Overhead catenary (trolleybus)	Overhead
Charge Rate	Connector, 80kW; pantograph, 250kW	-	Pantograph, 75kW
Charge Time	Connector, 4h; pantograph, 10 min	-	-

# VDL BUS & COACH



**BUS & COACH** 

#### **COMPANY PROFILE**

VDL Bus & Coach is a frontrunner in the transition towards zero-emission public transport. With over 200 electric buses already in operation (Q4 2017), VDL has demonstrated that day-to-day zero-emission operations are already a valid option. The electric bus range is suitable for various types of city and suburban operations through a flexible approach on battery- and charging solutions. By retaining a clear focus on the transition at an operational level, VDL also offers full service packages including charge infrastructure, R&M, energy and implementation. With its vast experience in large-scale deployment of electric buses, VDL is a solid partner for all operators who foresee zero-emission public transport as the right way forward.



Citea LLE-99 Electric



Citea SLF-120 Electric



Citea SLFA-180 Electric



Citea SLFA-181 Electric

#### CONTACT

Company website: www.vdlbuscoach.com

Contact: Michel Dekker
m.dekker@vdlbuscoach.com

#### ELECTRIC BUS SPECIFICATIONS - GENERAL INFORMATION

Electric bus model name	VDL Citea LLE-99 Electric	VDL Citea SLF-120 Electric	VDL Citea SLFA-180 Electric	Citea SLFA-181 Electric
Vehicle type	BEV	BEV	BEV	BEV
Length	9.95m	12m	18 m	18.15m
Total Passengers capacity	63	92	145	143
Gross vehicle weight	14,870kg	19,500kg	29,000kg	29,000kg
Top speed	80km/h	80km/h	80km/h	80km/h
Airco	Fully electric	Fully electric	Fully electric	Fully electric
Heating	Fully electric or (bio) diesel	Fully electric / Heat pump / (Bio)diesel	Fully electric / Heat pump / (Bio)diesel	Fully electric / Heat pump / (Bio)diesel
Fuel economy or range	Depending on configuration / operation	Depending on configuration / operation	Depending on configuration / operation	Depending on configuration / operation
European Market introduction	August 2016	August 2014	August 2015	August 2015

Suppliers	Siemens	Siemens	Siemens	Siemens
Туре	Central mounted, permanent magnet	Central mounted, permanent magnet	Central mounted, permanent magnet	Central-mounted, permanent magnet
Power peak	153kW	153kW	210 kW	210 kW/h
Torque	2,500Nm	2,500Nm	3,800Nm	3,800Nm

Electric bus model name	VDL Citea LLE-99	VDL Citea SLF-120	VDL Citea SLFA-180	Citea SLFA-181	
Electric bus model name	Electric	Electric	Electric	Electric	

#### BATTERY

Suppliers	Multiple	Multiple	Multiple	Multiple
Total energy	180kWh	85-180kWh	85-248kWh	85-248kWh
Туре	Various Li-Ion	Various Li-Ion	Various Li-Ion	Various Li-Ion
Warranty	Depending on contract/operation	Depending on contract/operation	Depending on contract/operation	Depending on contract / operation

Charging System	Combo2, (inverted) pantograph	Combo2, (inverted) pantograph	Combo2, (inverted) pantograph	Combo2, (inverted) pantograph
Charge Rate	Up to 270kW	Up to 360kW	Up to 480kW	Up to 480kW
Charge Time	5min4.5h	5min4.5h	5min4.5h	5min4.5h

# **VECTIA MOBILITY S.L.**



#### **COMPANY PROFILE**

Vectia is a brand that has emerged to offer global solutions for more sustainable urban transport. At Vectia, we are committed to new solutions for urban transport; configurable hybrid and electric buses that are competitive, reliable and safe. Our innovative range is designed for cities looking to the future and working towards a better quality of life for their inhabitants through modern and sustainable transport in harmony with the environment, minimising environmental impact and promoting a healthier life for all. This project is a forward-looking response to the mobility challenges faced by our towns and cities. Vectia seeks to become a reference company, committed to society and the environment through knowledge-intensive technological activity, providing significant added-value and excellent service.



VECTIA VERIS.12 Plug-In



VECTIA VERIS.12 Plug-In

#### CONTACT

Company website: www.vectia.es/en/

Contact: Javier Ramos javier.ramos@ vectia.es

#### FLECTRIC BUS SPECIFICATIONS - GENERAL INFORMATION

Electric bus model name	VECTIA VERIS.12 Plug-In	
Vehicle type	PHEV	
Length	12m	
Total Passengers capacity	90	
Gross vehicle weight	13,360kg	
Top speed	80km/h	
Airco	Reversible heat pump	
Heating	Reversible heat pump	
Fuel economy or range	TBD	
European Market introduction	July 2017	

#### ELECTRIC MOTOR

Suppliers	N/A	
Type	PMSM	
Power peak	210 kW (180 kW cont.)	
Torque	1,500Nm	

#### BATTERY

Suppliers	N/A	
Total energy	24kWh	
Туре	Lithium titanate	
Warranty	5 years	

Charging System	Overhead	
Charge Rate	150kW	
Charge Time	3-5min	

## **VOLVO BUS CORPORATION**

Volvo Buses. Driving quality of life



#### **COMPANY PROFILE**

Leading the way with sustainable transport solutions, Volvo Buses is one of the world's leading brands of buses and coaches, operating in more than 140 countries. We are driven by a passion to help create the cities of the future, free from congestion, emissions and noise. Our mission is to help operators and communities offer people safe, clean and efficient transportation to and from work, around the city or across the continent. We do so by striving to be the ultimate provider of sustainable transport solutions.



Volvo 7900 Electric



Volvo 7900 Electric Hybrid

#### CONTACT

Company website: www.volvobuses.com

Contact: Magnus Broback magnus.broback@volvo.com

#### ELECTRIC BUS SPECIFICATIONS - GENERAL INFORMATION

Electric bus model name	Volvo 7900 Electric Hybrid	Volvo 7900 Electric
Vehicle type	PHEV	BEV
Length	12m	12m
Total Passengers capacity	71-98 depending on specifications	80-105 depending on specifications
Gross vehicle weight	12,100-12,900kg depending on specifications	11,400-12,000kg depending on specifications
Top speed	70km/h (software controlled)	80km/h (software controlled)
Airco	Spheros Revo E	Spheros Revo E
Heating	Auxiliary heater: fuel (diesel/HVO)	Auxiliary heater: fuel (diesel/HVO) and electric; heat pump
Fuel economy or range	LUB average (13,706kg): 10.24lit/100km + 0.53kWh/km Zero-emission operating range: 8.1km	LUB (13,182kg), 0.68/0.67kWh/km Braunschweig (15,040kg), 0.83/0.80kWh/km - SORT 2 (14,700kg), 0.79kWh/km
European Market introduction	June 2016	June 2017

Suppliers	In motion	In motion
Type	Permanent magnet	Permanent magnet
Power peak	150 kW	155k₩
Torque	400Nm	1,200Nm

#### BATTERY

Suppliers	SAFT	SAFT
Total energy	19kWh	76kWh
Туре	Lithium iron phosphate	Lithium iron phosphate
Warranty	Volvo offers a battery contract including performance monitoring over an agreed timeframe	Volvo offers a battery contract including performance monitoring over an agreed timeframe.

Charging System	Opportunity charging, overhead, conductive, pantograph on pole	Opportunity charging, overhead, conductive, pantograph on pole
Charge Rate	150kWh	300kW
Charge Time	3-6min	3-6min

# ZHENGZHOU YUTONG BUS CO., LTD.



#### **COMPANY PROFILE**

Yutong Bus is the largest and most technologically advanced manufacturing base of medium and large- sized buses around the world. It has created a complete 5-metre – 25-metre bus line-up. The new energy bus plant has an annual output of 30,000 units and has become the world's largest manufacturing base of new energy buses.



E12LF for UK



E12LF



ICe 12

#### CONTACT

Company website: www.en.yutong.com

Contact: Zhang Yiying zhangyiy@yutong.com

#### ELECTRIC BUS SPECIFICATIONS - GENERAL INFORMATION

Electric bus model name	E12LF	NEW E12LF	E12LF for UK	ICe 12
Vehicle type	BEV	BEV	BEV	BEV
Length	12m	12m	12m	12m
Total Passengers capacity	75+2 (wheelchair)	75+2 (wheelchair)	72+1 (wheelchair)	69
Gross vehicle weight	19,100kg	19,100kg	18,000kg	19,400
Top speed	70-85km/h	70-85km/h	80km/h	100km/h
Airco	Fully electric	Fully electric	Fully electric	Fully electric
Heating	Electric heater/fuel heater option	Electric heater	Electric heater	Electric heater
Fuel economy or range	280km under sort	300km under sort	305km under sort	245km under sort
European Market introduction	2015	2017	2016	2017

Suppliers	YUTONG	YUTONG	YUTONG	YUTONG
Туре	synchronous	synchronous	synchronous	synchronous
Power peak	350kW	350kW	350kW	350kW/h
Torque	1,200/2,600	1,200/2,600	1,200/2,600	1,200/2,600

Electric bus model name E12LF NEW E12LF E12LF for UK ICe 12

#### BATTERY

Suppliers	CATL	CATL	CATL	CATL
Total energy	295kWh	324kWh	295kWh	258kWh
Type	Lithium Iron Phosphate	Lithium Iron Phosphate	Lithium Iron Phosphate	Lithium Iron Phosphate
Warranty	5 years	5 years	5 years	5 years

Charging System	Plug-in	Plug-in	Plug-in	Plug-in
Charge Rate	60kW	60kW	60kW	60kW
Charge Time	5h	5.5h	5h	4h

# CHAPTER 4: ELECTRIC SYSTEM SUPPLIERS

# **ABB**



#### **COMPANY PROFILE**

ABB (ABBN: SIX Swiss Ex) is a pioneering technology leader in electrical products, robotics and motion, industrial automation and power grids, serving customers in utilities, industry and transport & infrastructure globally. Building on more than 125 years of history in innovation, ABB is now writing the future of industrial digitalisation and driving the Energy and Fourth Industrial Revolutions. ABB operates in more than 100 countries with around 132,000 employees.

As part of its drive to promote sustainable mobility, ABB has provided charging solutions since 2010 and has sold more than 6,000 cloud-connected DC fast-chargers around the world for passenger cars and light commercial vehicles.







TOSA

#### CONTACT

#### Company website:

www.new.abb.com/abb-ability/transport/electric-vehicles/electric-vehicle-infrastructure

**Contact: Mathijs Vaessen** mathijs.vaessen@nl.abb.com

Product name	Heavy Vehicle Charger	TOSA	
Product short description	ABB Heavy Vehicle Charger (HVC) is an automated fast charging system that allows electric city buses to drive 24/7, thus enabling true zero emission public transport in cities. With its automated rooftop connection and typical charge time of 3-6 minutes, the system can easily be integrated into existing bus lines by installing chargers at endpoints, terminals, and/or intermediate stops.	TOSA is a flash and terminal charging system, which uses a power source on the wayside and an onboard charging system. The bus is connected via an automated pantograph (energy transfer system) that enables the bus to connect within one second to the infrastructure, since no communication is needed between bus and infrastructure. TOSA's main application will be eBRT systems with high frequency and short layover times, in combination with large capacity vehicles such as articulated and double-articulated buses.	
Suitable charging place	Opportunity charging (at terminal or selected bus stops)	Opportunity charging (combination of charging at selected bus stops and at terminal)	
System	Conductive, via pole-mounted pantograph	Conductive, via bus mounted energy transfer system with automatic alignment	
Max. output power range	150kW, 300kW, 450kW,600kW DC	400/600kW	
Charging Standard	OppCharge	-	
Indoor and/or Outdoor use	Indoor & outdoor	Indoor & outdoor	
Operating temperature range	Standard: -10°C to +45°C Optional: -35°C to +50°C	Standard: -30°C to +40°C	
Compatible bus brands	Volvo, Heuliez Bus, Iveco Bus, Ebusco, Solaris	Already mounted on HESS buses Can be adapted on other chassis	
Number of charges installed/planned	51	26	
Examples of implementation	In 2018, ABB will charge the single largest network of 101 electric buses in Europe and 15 ABB charging stations. In January, ABB inaugurated the first two OppCharge bus charging stations, to power eleven electric hybrid buses running within a new zero-emissions zone in the centre of the city of Namur. The stations will fully charge the electric hybrid buses with 150kW of power in 3-6 minutes during layover times at the bus route's end points. In 2017-2018, this project will be extended to charge 90 additional Volvo Electric Hybrid buses, including twelve 150kW charging stations in the Wallonia public transport system, operated by TEC Group. The project includes substations, switchgear, civil works, installation and a service contract.	In December 2017, the first TOSA line will be in commercial operation at TPG in Genève, 12 articulated Hess busses will run on the line, on each round trip the buses will be charged on 12 bus stops with 600kW for 20 seconds (equipped with energy storage to smooth the consumption at the electrical grid) and at the terminal with 400kW for 4-5 min. In 2018 the operator SEMITAN will equip an eBRT line with the TOSA system. On this line, 20 double articulated buses (24m) will be charged at the terminals with 600kW in combination with flash charges of few seconds (10-40s) at selected bus stops. All TOSA buses use the ABB drivetrain consisting of ABB traction and auxiliary converter, ABB permanent magnet motors and batteries.	

# BOMBARDIER PRIMOVE GMBH



#### COMPANY PROFILE •

With its flexible PRIMOVE portfolio, Bombardier offers the world's only one-stop shop for true e-mobility. The fully integrated system for electric rail and road vehicles allows for easy incorporation of electric mobility. PRIMOVE makes sustainable mobility a reality by reducing local  $CO_2$  emissions to zero. It eliminates noise pollution and integrates seamlessly into the environment. For electric buses, the PRIMOVE package represents a major leap forward by creating a competitive alternative to diesel and hybrid systems. It offers a unique combination of fast inductive charging, light-weight batteries and a fully integrated propulsion system.







PRIMOVE charging 200

#### CONTACT

#### Company website:

www.primove.bombardier.com

#### Contact: Johanna Schönberg

 $johanna. schoenberg@\,rail.bombardier.com$ 

Product name	PRIMOVE charging 200		
Product short description	PRIMOVE wireless charging is based on high power inductive energy transfer between components buried underground and receiving equipment installed beneath the vehicle. Wayside components 'communicate' with the vehicle to start the contactless charging process automatically as soon as the vehicle completely covers the charging segment.		
Suitable charging place	Depot and/or opportunity charging (at terminal or selected bus stops)		
System	Inductive		
Max. output power range	DC output voltage: Uout = 530 - 750 V DC Max. output power: Pout=200 kW		
Charging Standard	In progress: IEC6189, SAE J2954/2		
Indoor and/or Outdoor use	Indoor & outdoor		
Operating temperature range	-25°C to +40°C		
Compatible bus brands	Solaris, Scania, Van Hool, Hess, Rampini		
Number of charges installed/planned	20		
Examples of implementation	E-bus Braunschweig: In Braunschweig, Germany, PRIMOVE completed its first PRIMOVE e-bus project for passenger operation, transforming a 12-kilometre section of the city's bus network into an eco-friendly electric route served by 12-metre and 18-metre PRIMOVE equipped e-buses.  E-Bus Mannheim: In Mannheim, Germany, the commercial operation of fully electric buses – charged and powered by PRIMOVE – proves the system's suitability for everyday passenger services, even on demanding bus routes.  E-Bus Berlin: Berlin is the first capital city to turn a complete bus line into an eco-friendly route using e-buses with the wireless BOMBARDIER PRIMOVE charging system and the compact PRIMOVE battery system.  E-Bus Bruges: Clean, quiet and convenient, the PRIMOVE wireless charging system is perfectly suited for Bruges, Belgium, with its well preserved historic city centre attracting millions of tourists every year.  E-Bus Södertälje: An electric hybrid bus equipped with Bombardier's innovative PRIMOVE inductive charging system is running in Södertälje, Sweden, making it the first municipality in Scandinavia to feature a wirelessly charged bus line.		

## **EKOENERGETYKA-POLSKA**



#### **COMPANY PROFILE**

Ekoenergetyka-Polska is a supplier of high power charging infrastructure for electric vehicles. Since 2011 it has been suppling electric bus charging systems and is one of the leading companies in Europe in this domain. The company specialises in intelligent, customised charging solutions for full electrification of depots and bus lines.



QuickPOINT Mobile Charger



QuickPOINT Depot Charger

#### CONTACT

#### Company website:

www.ekoenergetyka.com.pl

#### Contact: Natalia Kozdra

natalia.kozdra@ekoenergetyka.com.pl

Product name	quickPOINT Mobile Charger	quickPOINT Depot Charger	
Product short description	20kW charger equipped with wheels, practical for depots, garages and demonstrations. The charger works within 200-800V range and can charge buses compatible with DIN 70121/ISO 15118. Lightweight - it weighs only 60kg - and easily transportable, it requires a simple 63A and thus can be used in almost any context.	QuickPOINT Depot Charger is a modular and flexible DC charger for bus depots - both its charging power and the casing can be flexible adjusted to suit the needs of a given bus depot. Operating within 200-800V range it can provide a bus with 40kW to 400kW of charging power. Equipped with up to four Combo 2 connectors it can charge up to 4 buses simultanously. It is compatible with international charging standards and can be integrated both with pole- as well as bus-mounted pantograph. Depending on the needs the depot charging system can be scaled up and flexibly adjusted to the need of a given depot.	
Suitable charging place	Depot charging	Depot charging	
System	Conductive via Combo 2	Conductive via Combo 2	
Max. output power range	20kW	20kW-250kW-400kW	
Charging Standard	CCS/ Combo 2, Pantograph, Oppcharge	CCS/ Combo 2, Pantograph, Oppcharge	
Indoor and/or Outdoor use	Indoor & outdoor	Indoor & outdoor	
Operating temperature range	-25°C to +40°C	-25°C to +40°C	
Compatible bus brands	Solaris Bus & Coach, VDL, Linkker Bus, Vossloh Electric, Ursus		
Number of charges installed/planned	Total deployed: +	100/ Planned: +40	
Examples of implementation	Private depots (data confidential)	City of Innowroclaw in Poland deployed a two-connector, 80kW DC charger with basic intelligent charging funtionality. The charger can either charge a single bus with 80kW or two vehicles with 40kW each. It is deployed in the bus depot and provides overnight charging to the city's first electric buses.	







QuickPOINT Column Charger

Product name	quickPOINT City Charger	quickPOINT Column Charger	quickPOINT Pole Charger
Product short description	DC charger with modular power destined for bus stops and end of line that can charge an individual bus with up to 700kW. Intelligent power management funtionality means it can power multiple pantographs and hence multiple vehicles at the same time, and its charging power can be modified depending on the need in a given moment. The charger follows international charging standards DIN 70121 and ISO 15118 and works within 200-800V range. It can be deployed in the open space near a bus stop, inside a building or underground.	QuickPOINT Column Charger is one of a kind DC e-bus opportunity charger, bringing together power electronics and charging pole into one device. With charging power of up to 400 kW it offers operators a charging station with 50% smaller footprint compared to chargers with separate charging mast, and an attractive design. It can integrate both types of pantographs and follows established communication standards for charging.	The only DC/DC e-bus opportunity charger that does not require any installation works, as it can be deployed directly on the tram traction pole. Small and lightweight, it offers charging power of up to 80kW and operates within voltage range of 200-800V. It follows international charging standards DIN 70121 and ISO 15118.
Suitable charging place	Opportunity charging	Opportunity charging	Opportunity charging
System	Conductive via bus or pole- mounted pantograph	Conductive via bus or pole- mounted pantograph	Conductive via bus or pole- mounted pantograph
Max. output power range	700kW	400kW	80kW
Charging Standard	CCS/ Combo 2, Pantograph, Oppcharge	Pantograph, OppCharge	Pantograph, OppCharge
Indoor and/or Outdoor use	Indoor & outdoor	Indoor & outdoor	Outdoor
Operating temperature range	-25°C to +40°C	-25°C to +40°C	-25°C to +40°C
Compatible bus brands			
Number of charges installed/planned	-	Total deployed: +100/ Planned: +40	0
City of Tampere deployed 300kW opportunity charger together with Ekoenergety-ka-designed and made charging mast holding a pantograph hood to serve its electric buses. The charger is operated by the public transport operator TKL and follows international charging standards for electric buses, meaning it can recharge any DIN 70121/ IEC 61851- 23/-24 compatible buses.		Warsaw on Spartanska street at the end of a bus line and will	a tram post on Pawia street

### **HELIOX AUTOMOTIVE BV**



#### COMPANY PROFILE •

Heliox has over 30 years of professional power conversion experience and is present in the most demanding markets. Whether your e-bus operation deploys opportunity charging, depot charging or smart fleet charging, reliable charge infrastructure is crucial for your operations as a public transport operator. Heliox chargers are created with durability, reliability and maintainability in mind and serve your business case with +67% Faster Charge Power Curve Technology.

You benefit from optimised energy costs and the most efficient grid connection, with industry's highest charging efficiency (97%) and Heliox ZERO Reactive Current Technology. Keep your electric bus operations running with Heliox. If that is not enough, we also support you with charger care and connected services.

#### CONTACT

Company website:

www.heliox.nl

Contact: Bob Bounhuijs bob.bouhuijs@heliox.nl

Product name	25kW CCS Fast DC MOBILE	2x30kW Fast DC Twin Charger	50kW Fast DC Charger
Product short description	Thanks to the highly compact dimensions, this mobile quick-charging station is particularly suitable for use in fleets, workshops or during driving events.	Charge any CCS-compatible set of two busses with up to 2 x 30kW. A fast and highly efficient solution for single vehicles or small fleet. With Heliox's Power Curve Technology, the bus at the depot is charged 67% quicker, whilst performing at industry's highest efficiency of 97%. Charger systems are future-proofed with V2G and smart grid functionality, and connect with a CCS-plug or alternatively with a pantograph, according to ISO 15118 / DIN70121 / IEC 61851. This secures all vehicle manufacturer compatibility.	Charge any CCS-compatible bus with up to 50kW. A fast and highly efficienct solution for single vehicles or small fleets. With Heliox' Power Curve Technology the bus at the depot is charged 67% quicker, whilst performing at industry's highest efficiency 97%. Charger systems are future-proofed with V2G and smart grid functionality and connect with a CCS-plug and alternatively with a pantograph, according to ISO 15118 / DIN70121 / IEC 61851. This secures all vehicle manufacturer compatibility.
Suitable charging place	Depot charging	Depot charging	Depot charging
System	Conductive via connector CCS2	Conductive via a pole-mounted pantograph and conductive via bus-mounted pantograph and conductive via connector CCS2	Conductive via a pole-mounted pantograph and conductive via bus-mounted pantograph and conductive via connector CCS2
Max. output power range	25kW DC	2 x 30 kW DC parallel	50kW DC
Charging Standard	CCS	CCS and roof-mounted pantograph	CCS and roof-mounted pantograph
Indoor and/or Outdoor use	Indoor & outdoor	Indoor & outdoor	Indoor & outdoor
Operating temperature range	-20°C to 45°C	-30°C to 50°C	-30°C to 50°C
Compatible bus brands	All US and European bus manufacturers	All US and European bus manufacturers	All US and European bus manufacturers
Number of charges installed/planned	>250	>250	>250
Examples of implementation	Depot and workshop usage (Sweden, Germany, Netherlands, UK, Belgium)	Depot charging of opportunity- charged buses at multiple locations in Europe (Eindhoven, Amsterdam, Turkey, Turku, Espoo, Helsinki, Luxembourg, Köln, etc.)	Depot charging of opportunity-charged buses at multiple locations (Netherlands: Wadden-islands, 's-Hertogenbosch, Sweden, Finland: Turku, Helsinki, Germany: Köln, etc.)

Product name	150kW Fast DC Charger	300kW Opportunity Charger	450kW Opportunity Charger	600kW Opportunity Charger
Product short description	Charge any CCS compatible bus with up to 150 kW. A fast and high-efficiency solution for single vehicles or small fleet. With Heliox' Power Curve Technology the bus at the depot is 67% charged faster, whilst performing at industry's highest efficiency 97%. Charger systems are prepared for the future with V2G and Smart Grid functionality and connect with CCS-plug and alternatively with pantograph according to ISO 15118 / DIN70121 / IEC 61851. This secures all vehicle manufacturer compatibility.	Heliox Power Curve Technology results in ultrashort charge sessions of 2-5 minutes of opportunity charging at maximum 300kW.	Heliox Power Curve Technology results in ultrashort charge sessions of 2-4 minutes of opportunity charging at maximum 450kW.	Future super high power charging system for Opportunity Charged Bus with ultra short overlay/charging times 1 to 2 minutes.
Suitable charging place	Depot charging	Opportunity charging (at terminal or selected bus stops)	Opportunity charging (at terminal or selected bus stops)	Opportunity charging (at terminal or selected bus stops)
System	Conductive via pole-mounted pantograph, conductive via bus-mounted pantograph and conductive via connector CCS2	Conductive via pole-mounted panto- graph and conductive via bus-mounted pan- tograph	Conductive via pole-mounted panto- graph and conductive via bus-mounted pan- tograph	Conductive via pole-mounted panto- graph and conductive via bus-mounted pan- tograph
Max. output power range	150kW DC	300kW DC	450kW DC	600kW DC
Charging Standard	CCS, roof-mounted panthograph and Oppcharge	Roof-mounted panthograph and Oppcharge	nthograph and panthograph and	
Indoor and/or Outdoor use	Indoor & outdoor	Indoor & outdoor	Indoor & outdoor	Indoor & outdoor
Operating temperature range	-30°C to 50 °C	-30°C to 50 °C	-30°C to 50 °C	-30°C to 50 °C
Compatible bus brands	All US and European bus manufacturers	All US and European bus manufacturers	All US and European bus manufacturers	All US and European bus manufacturers
Number of charges installed/planned	>250	>150	>150	>150
Examples of implementation	Depot charging of Opportunity Charged Buses at multiple locations (Germany, Netherlands, UK, Belgium)	Large scale implemented system in Opportunity Charged Bus projects at multiple locations (Netherlands: Eindhoven, Wadden-islands,'s- Hertogenbosch, Turkey, Sweden, Finland: Turku, Helsinki, Luxembourg, Germany: Köln, Kaldenkirchen, etc.)	Large scale implemented system in Opportunity Charged Bus projects at multiple locations (Eindhoven, Amsterdam, Turkey, Espoo, Singapore, etc.)	Future super high power charging system for Opportunity Charged Bus with ultra short overlay/charging time. Location confidential.

### **JEMA ENERGY**



#### COMPANY PROFILE •

For 60 years, Jema Energy has been designing and manufacturing Static Power Converters for a variety of sectors, including power plants, oil and gas, plasma physics, particle accelerators, railways and renewable energy. We are customer-orientated, developing bespoke systems and solutions that meet specific requirements of each project. These are innovative solutions with a high technological content. The aim of Jema Energy is to be a leader in providing customised solutions based on power electronic systems. The company is part of Grupo Irizar (3,500 employees and an annual turnover of € 500 M).It is ISO-9001, ISO-140001 and OHSAS-18001 certified.

Activities related to electrical systems for buses include charging infrastructure for electric vehicles (overnight charge stations, opportunity charge stations and central unit controls to manage the charging of a fleet).







#### CONTACT

Company website: www.jemaenergy.com

Contact: Ibon Cerro i.cerro@jemaenergy.com

Product name	I2E_DPI	I2E_DPO	I2E_OC
	IGBT based topology	IGBT based topology	IGBT based topology
	Voltage: 400 Vac, 3Ph+E (+10%, -15%)	Voltage: 400Vac, 3Ph+E (+10%, -15%)	Voltage: 400Vac, 3Ph + E (+10%, -15%)
	Frequency: 50/60Hz	Frequency: 50/60Hz	Frequency: 50/60Hz
	DC Voltage Range: 410900V	DC Voltage Range: 410900V	DC Voltage Range: 400850V
Product short description	1900mm x 800mm x 800mm, 970kg,	1850mm x 1200mm x 900mm, 1000kg	2620mm x 6100mm x 2350mm, 6000kg
	Galvanic isolation, Air forced	Galvanic isolation, Air forced	Galvanic isolation, Air forced
	Monitoring capability	Monitoring capability	Monitoring capability
			Full equipped container
Suitable charging place	Depot charging	Depot charging	Opportunity charging (at terminal or selected bus stops)
System	Conductive via cable or pantograph	Conductive via cable or pantograph	Conductive via pantograph
Max. output power range	100kW DC	80kW DC	500kW DC
Charging Standard	CCS, IEC 61851, DIN70121, ISO 15118, OCCP	CCS, IEC 61851, DIN70121, ISO 15118, OCCP	CCS, IEC 61851, DIN70121, ISO 15118, OCCP
Indoor and/or Outdoor use	Indoor	Outdoor	Outdoor
Operating temperature range	-5°C to +45°C	-20°C to +50°C	-20°C to +50°C
Compatible bus brands	Any complying with DIN70121/ ISO 15118	Any complying with DIN70121/ ISO 15118	Any complying with DIN70121/ ISO 15118
Number of charges installed/planned	20	50	6
Examples of implementation	San Sebastian, Barcelona, Aduna, London, Marseille	Marseille, Madrid, Bilbao, Barcelona, Aduna	San Sebastian, Biarritz, Tarragona

# **POWERDALE NV**



#### **COMPANY PROFILE**

Powerdale develops charging infrastructure and web application for the electromobility. We have recently installed several charging systems in Belgium and Luxemburg. Our key strengths is to combine electromobility and energy management solutions. By doing so, we enable our customer to charge the electric busses when it is most optimal to do so.



Nexxtender Advance



Nexxtender Advance Mobile

#### CONTACT

Company website:

www.nexxtender.com

Contact: Hugues Dhaeyer

hugues.dhaeyer@powerdale.com

Product name	Nexxtender Advance	You do not always have a charging station at your disposal and you want to keep track of your electromobility consumption, the Nexxtender Mobile is made for you.  Plug one end in the wall and the other in the bus, the bus is charging. The consumption data are transmitted to the central system as if it was a charging station.  The Nexxtender Mobile uses a new and low cost communication technology: Sigfox.	
Product short description	The Nexxtender Advance is an effective and complete smart charging station. With a charging power from 3,7 kW up to 22 kW, the Nexxtender integrates electro-mobility into energy management.  Thanks to its various communication features, the Nexxtender Advance makes access control, energy tracking, specific charging scenarios very easy to the user.  The Nexxtender Advance communicates with OCPP platforms, making remote control and billing accessible to fleet managers.		
Suitable charging place	Depot charging	Depot charging during maintenance activities	
System	Conductive via cable T2	Conductive via cable T2	
Max. output power range	22kW AC	3,7kW AC	
Charging Standard	Т2	T2	
Indoor and/or Outdoor use	Indoor & outdoor use	Indoor & outdoor use	
Operating temperature range	-20°C to +70°C	-20°C to +70°C	
Compatible bus brands	Any that respect OCCP	Any that respect OCCP	
Number of charges installed/planned	124	N/A	
Examples of implementation	Ville de Luxembourg, Sales Lentz (Luxemburg), TEC Namur, TEC Charleroi	In testing at Ville de Luxembourg	

# SCHUNK CARBON TECHNOLOGY



#### **COMPANY PROFILE**

The Schunk Group is an international technology group employing around 8,150 people in 29 countries worldwide. The Group has bundled its expertise in the development, manufacturing and application of carbon and ceramic solutions within the Schunk Carbon Technology Division. As a developer and supplier of the trend-setting Schunk Smart Charging system for electric vehicles, Schunk Bahn- und Industrietechnik (SBI) has developed systems for electric buses based on pantograph technology and other heavy duty applications. Therefore, the company is bringing its years of experience in the field of current-collector design for the rail sector to the street, opening up new market segments with great potential. With its groundbreaking Schunk Smart Charging system, SBI is a driving force behind the worldwide development of electrical mobility. This system guarantees the sustainable, reliable and rapid charging of the batteries installed in electric vehicles.



Schunk Smart Charging SLS100



Schunk Smart Charging SLS201



Schunk Smart Charging SLS102

#### CONTACT

Company website: www.schunk-sbi.com

Contact: Timo Staubach timo.staubach@schunk-group.com

Product name	Schunk Smart Charging SLS100	Schunk Smart Charging SLS201		
Product short description	The Schunk Smart Charging SLS100 is a 2-Pole Roof Mounted Pantograph which is designed for charging of Battery driven Vehicles with an insulated 2-Pole Contact head.  The current rail interface of the pantograph allows compensation of parking tolerance and different angles of the bus as well as kneeling during the charging process.  The contacts (positive, negative) set up the contact to trolly utility power lines allowing the current transmission from power lines to the energy storage on the bus in seconds.  This design allows an extreme compact and lightweight arrangement of the charging system with very short charging cycles.	The SLS 201 inverted solution from Schunk Smart Charging is designed as a half-scissor pantograph with an insulated 4-pole contact head. The flexible contact head allows compensation of the parking tolerance of the vehicle as well as kneeling or other movements of the vehicle at charging stops due to the spring loaded connection.  The contacts (positive, negative, PE, control pilot) set up the contact to a counterpart on the vehicle roof. A variety of contact counterparts are available for different applications. The control pilot guarantees a permanent safe current transmission during the whole charging process. This design allows the use of different sizes of vehicles (single deck and double deck bus) using the same pantograph and charging station.		
Suitable charging place	Depot charging, opportunity charging (at terminal or selected bus stops)	Depot charging, opportunity charging (at terminal or selected bus stops)		
System	Conductive via bus-mounted pantograph	Conductive via pole-mounted pantograph		
Max. output power range	Up to 350kW	Up to 450kW		
Charging Standard	-	OppCharge and CCS		
Indoor and/or Outdoor use	Indoor and Outdoor	Indoor and Outdoor		
Operating temperature range	-30°C to +65°C	-30°C to +65°C		
Compatible bus brands	Any	Any		
Number of charges installed/planned	1	10		
Examples of implementation	Prague (1 x Bus)  Differdange (4xBus and 3 x Pantographs Gothenberg (6x Bus and 2 x Pantograph Hamburg (6 x Bus and 2 x Pantographs) Paris (10 x Bus and 1 x Pantograph) Turku (6 x Bus and 2 x Pantograph)			

Product name	Schunk Smart Charging SLS102	Schunk Smart Charging SLS102 high power Version		
Product short description	The Schunk Smart Charging SLS102 is a roof mounted pantograph that is designed for charging battery-driven vehicles with an insulated 4-pole contact head as per CCS-4 mode communication (IEC 61851-23).  The flexible contact head mounted on a linear bearing allows compensation of parking tolerance and different angles of the bus as well as kneeling during the charging process. The contacts (positive, negative, PE, control pilot) set up the contact to the charging station allowing the current transmission from charging station to the energy storage on the bus in seconds. The control pilot guarantees a permanent safe current transmission during the whole charging process. This design allows an extreme compact and light-weight arrangement of the charging system with very short charging cycles.			
Suitable charging place	Depot charging, opportunity charging (at terminal or selected bus stops)	Depot charging, opportunity charging (at terminal or selected bus stops)		
System	Conductive via bus-mounted pantograph	Conductive via bus-mounted pantograph		
Max. output power range	Up to 500kW DC	Up to 1MW DC		
Charging Standard	OppCharge and CCS	OppCharge and CCS		
Indoor and/or Outdoor use	Indoor and Outdoor	Indoor and Outdoor		
Operating temperature range	-30°C to +65°C	-30°C to +65°C		
Compatible bus brands	Any	Any		
Number of charges installed/planned	179	100		
Examples of implementation	Barcelona (2 x Bus) Copenhagen (2 x Bus) Den Bosch (10 x Bus) Dresden (1 x Bus) Eindhoven (43 x Bus) Espoo (2 x Bus) Graz (2 x Bus) Groningen (10 x Bus) Hannover (3 x Bus) Helsinki (6 x Bus) Jaworzno (16 x Bus) Köln (8 x Bus) Krakau (4 x Bus) + Krakau (20 x Bus) Leipzig (1 x Bus) Maastricht (4 x Bus) Münster (4 x Bus) Oberhausen (2 x Bus) Tampere (4 x Bus) Venlo (12x Bus) Waddeneilanden (10 x Bus) Warsaw (11 x Bus)	Amsterdam (100x Bus)		

# **SIEMENS**

# **SIEMENS**

#### **COMPANY PROFILE**

Siemens is a worldwide leaders in electric products and solutions.



Siemens HPC



Siemens RAVE Plug-in charger

#### CONTACT

Company website: www.siemens.com/mobility

Contact: Andreas Laske andreas.laske@siemens.com

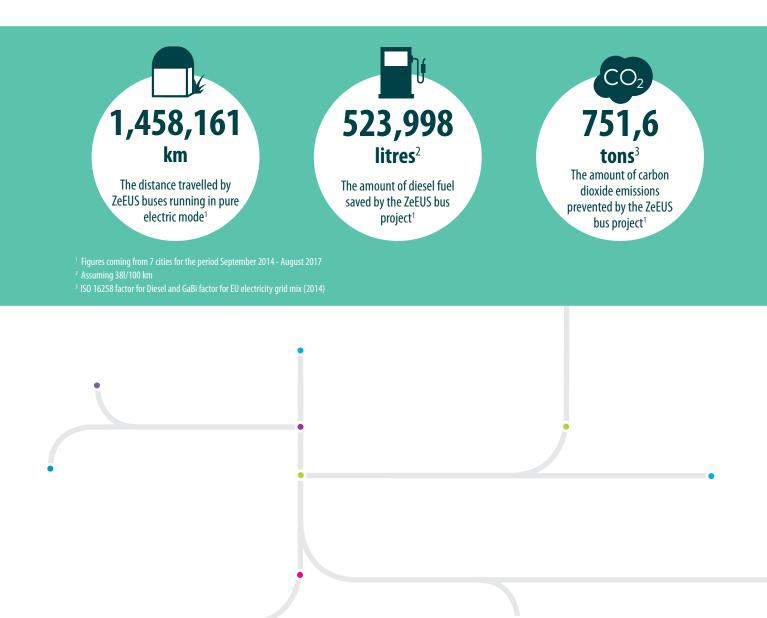
Product name	Siemens HPC (High Power Charger) with top-down pantograph	Siemens RAVE Plug-in charger	
Product short description	The Siemens HPC is a high power charging system for buses in highly-frequented city applications. For charging, the bus stops below a charging mast or other possible location (e.g. roof) where the pantograph is mounted. Once a connection between bus and charging station is established, the charging procedure starts. The bus only has contact rails mounted at the roof.	Plug-in charger, with 30-150kW charging power. Supported charging standards: CCS and GB/T	
Suitable charging place	Opportunity charging (at terminal or selected bus stops), depot charging is possible (conditions regarding possible charging time, space and grid load have to be considered)	Depot charging, opportunity charging (at terminal or selected bus stops) are possible (depending on operational conditions)	
System	Conductive via pole-mounted pantograph	Conductive via cable (CCS Type 2 or GB/T plug possible)	
Max. output power range	300kW DC per HPC station in Hamburg (450kW realised in other projects; 600kW in planning)	150kW DC	
Charging Standard	OppCharge	CCS, GB/T	
Indoor and/or Outdoor use	Indoor and Outdoor	Indoor and Outdoor	
Operating temperature range	-35°C to +45°C	-25°C to +50°C	
Compatible bus brands	In operation Volvo and Solaris others are coming soon	All buses with CCS and/or GB/T support	
Number of charges installed/planned	15	Approx. 20	
Examples of implementation	In Hamburg, four charging stations are implemented on the so-called 'Innovation route 109' between central station and Alsterdorf. At both terminal stations, two charging points with 300kW each are installed. The charging time there is approx. 6 minutes.	Siemens plug-in chargers are in operation in different applications. They started with initial projects at Stuttgart airport; there are now increasing numbers of depot applications in project execution.	

### **ZeEUS AT A GLANCE**

Coordinated by UITP, ZeEUS is the most important EU-funded project, testing almost hundred series and pre-series high capacity battery e-buses across Europe. The project has proved that high capacity electric buses are a viable technology that can effectively contribute to reducing air and noise pollution in our cities.

During ZeEUS, several electric powertrain technologies are being tested under different operational conditions and evaluated with a common methodology, not with the purpose of comparing them, but to learn about their operational aspects.

The project focuses on the policy, economical, operational and technological aspects that solve the challenges faced during wider electric bus deployment. The ultimate objective of the project is to create a comprehensive set of tools to support decision-making through all the various steps for the deployment of electric bus systems, from vehicle choice to procurement and successful operation.



### **ACKNOWLEDGEMENTS**

ZeEUS eBus Report is a collective effort.

#### Management team:

Aida Abdulah (UITP), Umberto Guida (UITP), Stefania Parnici (UITP), Marta Van den Bergh – Goralczyk (UITP)

#### Authors and contributors:

ABB, Ale Kommun Municipality, Alexander Dennis Limited, Alstom, AMB Àrea Metropolitana de Barcelona, Arriva Morava, Arriva Nederland, Azienda Trasporti Milanesi SpA, Berliner Verkehrsbetriebe, Bluebus, Bozankaya A.S., Braunschweiger Verkehrs GmbH, Bremer Straßenbahn AG, Budapesti Közlekedési Központ, Budapesti Közlekedési Vállalat Zrt., BYD Auto Industry Company Limited, CaetanoBus - Fabrico de Autocarros e Carroçarias, S. A., Carris, Carrosserie HESS AG, Chariot Motors, City of Copenhagen, City of s-Hertogenbosch, City public transport comany – Belgrade, ČSAD Frýdek-Místek a.s., CTM SpA, DAN Bus, DBUS, De Lijn, Dopravni Podnik hl.m. Prahy, Dresdner Verkehrsbetriebe AG, Ebusco B.V., Ekoenergetyka, Electrontrans LLC JV, Empresa Municipal de Transportes de Madrid S. A., evopro Bus Kft., First York, Föli - Turku Region Traffic, Gruppo Torinese Trasporti, Hamburger Hochbahn AG, Heliox Automotive BV, Hermes Openbaar Vervoer BV, Heuliez Bus, Holding Graz – Kommunale Dienstleistungen GmbH, HSL HELSINKI REGION TRANSPORT, Hunan CRRC TIMES ELECTRIC VEHICLE CO. LTD, Hybricon Bus System AB, Irizar S. COOP, Jema Energy, Jönköpings Länstrafik, Keolis, Koelner Verkehrs- Betriebe, Kolumbus AS, Leipziger Verkehrsbetriebe GmbH, Linkker, Lübeck Travemünder Verkehrsgesellschaft GmbH, Marseille Métropole, Miejskie Przedsiebiorstwo Komunikacyjne – Rzeszów Sp z o.o., Miejskie Przedsiebiorstwo Komunikacyjne Sp. z o. o. w Inowrocławiu, Miejskie Przedsiebiorstwo Komunikacyjne S.A. w Krakowie, Miejskie Przedsiębiorstwo Komunikacyjne w Lublinie Sp. z o.o., Miejskie Przedsiębiorstwo Komunikacyjne – Łódź Sp. z o.o., MZA - Warsaw Municipal Bus Co. Ltd, Nobina Europe, Nottingham City Council, Optare, Orust Kretsloppsakademi, Otokar Otomotiv Ve Savunma Sanayia A. S., OVA - Omnibus-Verkehr Aalen, OV-bureau Groningen Drenthe, Pauline Bruge, PKT Przedsiębiorstwo Komunikacji Trolejbusowej, Plzeňské městské dopravní podniky, a.s., Postbus Switzerland, Powerdale, PostBus Switzerland, Proov, Przedsiębiorstwo Komunikacji Miejskiej Sp. z o. o., Public Transport Company Košice, Rampini Carlo SpA, Regia Autonoma de Transport Bucuresti, Régie Autonome des Transports Parisiens, Rheinisch-Westfälische Technische Hochschule Aachen, Rhein-Neckar-Verkehr, Rotterdamse Elektrische Tram, Safra, Schiphol Amsterdam Airport, Schunk Carbon Technology, Siemens, ŠKODA ELECTRIC a.s., SMTC Syndacat Mixte des Transports en Commun, Solaris, SOR LIBCHAVY, spol. s r.o., Stadtverkehr Lübeck GmbH, Stadtwerke Bonn Verkehrs – GmbH, Stadtwerke Klagenfurt, Stadtwerke Oberhausen GmbH, Stagecoach North Scotland, Stockholms Läns Landsting – Traffic Administration, Stuttgart Airport, Szegedi Közlekedési Kft., Tampereen kaupunkiliikenne – TKL, TEC, Temsa Global Sanayi ve Ticaret A.Ş., Trafikförvaltningen - Stockholms Läns Landsting, Trafikselskabet Movia, Transdev France, Transdev Sweden AB, Transport for Greater Manchester, Transport for London, Transports Metropolitans de Barcelona S.A., Transports Publics Genevois, Turku Region Traffic Föli, UAB Vejo Projektai, UITP Centres for Transport Excellence (MENA Region – Aline Delatte, Farida Moawad and Amr Ahmed Ramadan, Singapore – Clémence Morlet and Christophe Karkan), UITP Regional and Liaison Offices (Africa - Yssoufou Cissé and Phindiwe Kunene; Asia-Pacific - Karen Au, Loris Chan, Sue Chan, Sanxi Dong, Gayang Ho and Sofia Xue; Australia and New Zealand – Angé Anczewska, Robert Pearce and Yasha Vojdani; Eurasia – Yussup Khassiev, Katia Rozina and Aidar Adayev; India – Bala Bhaskar and Jaspal Singh; Iran – Mohammad Montazeri; Latin America – Bruna Cristina Da Silva Santos, Fabiana Morelli, Eleonora Pazos and Andres Pisani; Maghreb – Dounia Gourram; MENA - Anju Gomes, Shaleen Gonsalves, Dure Shewar and Ayman Smadi; North America - Andrew Bata and Sivan Naaman; Turkey – Yasin Basar and Kaan Yildizgöz), Umea Kommunföretag AB, URSUS BUS S.A., üstra Hannoversche Verkehrsbetriebe AG, Van Hool, Västerås Lokaltrafik AB, Västtrafik AB, VDL Bus & Coach, VDV, VECTIA Mobility S.L., Verkehrsbetriebe Luzern AG, Volvo Bus Corporation, Yutong, Zarząd Transportu Miejskiego w Lublinie

#### Advisors

Carlo Mol (Vito/EnergyVille), Stefan Baguette (Alexander Dennis), Arno Kerkhof (UITP)

#### English proofreading:

Brussels Writing Bureau

#### Layout:

Click Click Graphics (2017) based on the layout created by Agencja Kreatywna "Bulka z Maslem" (2016)

#### Printing:

Click Click Graphics - october 2017

#### Climate data:

en.climate-data.org, Wikipedia, weather-and-climate.com

#### Umberto Guida

ZeEUS Project Director umberto.guida@uitp.org

#### Aida Abdulah

ZeEUS Project Manager aida.abdulah@uitp.org

#### **UITP**

Rue Sainte-Marie 6 1080 Brussels www.uitp.org www.zeeus.eu

#### **COPYRIGHTS**

© ZeEUS project, 2017. Any opinions expressed in the chapters are those of the authors. All rights reserved. No part of this report may be reproduced, stored in a retrieval system, transmitted in any form or by any means without the written permission of the publisher.

### **ZeEUS CITIES MAP**

**CORE CITY** 

Cities operating electric buses within the ZeEUS project

**OBSERVED CITY** 

Cities operating electric buses outside of the ZeEUS project

**COMING SOON** 

Cities with upcoming plans for the deployment of electric buses



#### Austria

- Graz
- Klagenfurt

#### Belarus

Mogilev

#### Belgium

- Antwerp
- Bruges
- Brussels
- Charlerloi
- Ghent
- Leuven
- Namur
- Tienen

#### Bulgaria

Sofia

#### Czech Republic

- České Budějovice
- Frýdek-Místek
- Havířov
- Hradec Králové
- Hranice
- Karviná
- Krnov
- Olomouc
- Ostrava
- Plzen
- Prague
- Trinec

#### Denmark .

Copenhagen

#### Finland

- Espoo
- Helsinki
- Tampere
- Turku

#### France

- Aix-en-Provence
- Amiens
- Araenteuil
- Athis-Mons
- Aubervilliers
- Bayonne
- Buc
- Castres-Mazamet

- Frontignan
- Gaillac
- Grenoble
- Le Havre
- Marseille
- Nantes
- Nice Airport
- Paris
- Périqueux
- Rennes
- Rouen
- Sète
- Strasboura
- Versailles

#### Germany

- Aachen
- Aalen
- Bad Neustadt an der Saale
- Bad Langensalza
- Berlin
- Bingen am Rhein
- Bonn
- Borkum
- Bottrop
- Braunschweig
- Bremen
- Cologne
- Darmstadt
- Dresden
- Eberswalde
- Essen
- Frankfurt am Main
- Fulda
- Fürth
- Göttingen
- Hamburg
- Hanover
- Lahr
- Leipzig
- Lübeck
- Mannheim
- Munich Münster
- Neuss
- Nuremberg Oberhausen
- Öhringen
- Osnabrück
- Solingen
- Stuttgart Airport
- Trier
- Wiesbaden

Wolfsburg

### Hungary

- Budapest
- Pecs
- Szeged

#### Iceland

Reykjavík

### Israel

- Modi'in-Maccabim-
- Netanya
- Tel Aviv

### Italy

- Cagliari
- Bergamo Bolzano
- Campobasso
- Milan
- Novara
- Turin

#### Latvia

- Rēzekne
- Riga

### Luxembourg

- Echternach
- Luxembourg

#### Macedonia

Skopje

### Moldova

Chisinău

### Netherlands

- Almere
- Amsterdam
- Arnhem
- Assen
- Groningen
- Haarlem Rotterdam
- Schiemonnikoog
- Schiphol Airport 's-Hertogenbosch
- Utrecht

Zuid-Oost-Brabant

### Norway

- Drammen
- Kristiansand
- Lillehammer Oslo
- Stavanger
- Tromsø
- Trondheim

### Poland

- Chodzież
- Gdynia Inowroclaw
- Jaworzno
- Katowice
- Kraków Lodz
- Lublin
- Ostróda
- Ostrów Wielkopolski
- Polkowice
- Rzeszów
- Sosnowiec Szczecinek
- Warsaw
- Września

### Zielona Góra

- Portugal
- Braaa
- Lisbon Porto

### Romania

- Bucharest
- Cluj-Napoca

### Serbia

Belgrade

### Slovakia

- Bratislava
- Košice Nove Zamky
- Šaľa Žilina

Spain,

Azuqueca de Henares

- •• Barcelona
- Bilbao Donostia/
- San Sebastian
- Madrid
- Valladolid Valencia

### Sweden

- Ale Municipality Ängelholm
- •• Eskilstuna
- Gothenbura Härnösand
- Luleå
- Malmö Norrtälje
- Orust
- Östersund Södertälje
- Stockholm
- Umeå
- Värnamo
- Västerås

### Visingsö

- Switzerland
- Bern
- Geneva Interlaken
- Lucerne
- Obwalden Zürich

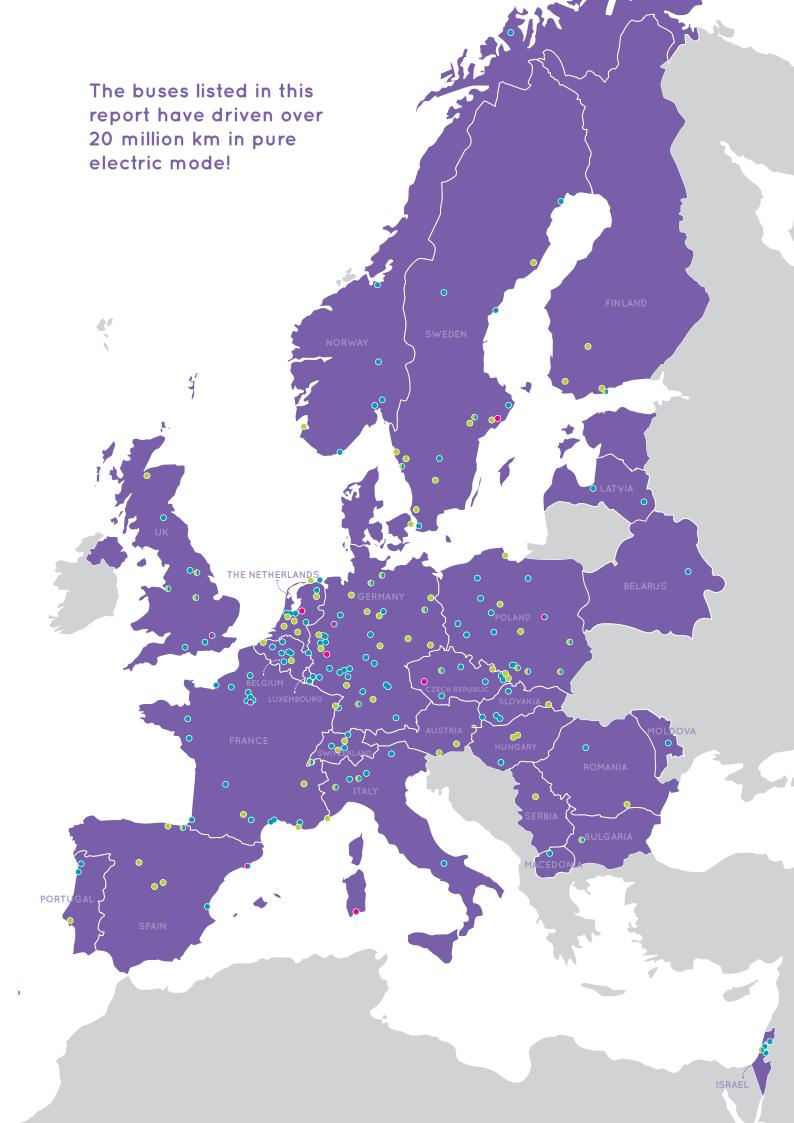
#### United Kingdom

- Edinburgh
- Guildford Harrogate
- Inverness Liverpool
- London Manchester

Nottingham

Salisbury York





## ZeEUS in brief

Testing electrification solutions at the heart of the urban bus system Scope

network through live urban demonstrations and facilitating the market

uptake of electric buses in Europe.

Nov 2013 - April 2018 [ 54 Months ] **Duration** 

**Budget** 22.5m EUR [ 13.5 EU Funding ]

UITP, the International Association of Public Transport Coordinator



# **Partners**



























































































www.zeeus.eu



The ZeEUS project is coordinated by UITP. ZeEUS is co-funded by the European Commission under the 7th Research & Innovation Framework Programme, Mobility & Transport Directorate General under grant agreement n° 605485. The ZeEUS project has been launched by the European Commission in the frame of the European Green Vehicle and Smart Cities & Communities.

